



INTERNATIONAL
Intex Development Co., Ltd.
9th Floor, Dah Sing Financial Centre,
108 Gloucester Road, Wanchai,
Hong Kong
Tel: (852) 2827-0000
Fax: (852) 2311-8200
E-mail: info@intexdevelopment.com
Web: www.intexdevelopment.com

USA
Intex Recreation Corp.
P.O. Box 1440
Long Beach, CA 90801-1440
USA
Tel: (310) 549-5400
Fax: (310) 513-6905
Web: www.intexcorp.com

EUROPE
Intex Trading B.V.
Venneveld 9,
4705 RR Roosendaal,
The Netherlands
Tel: (31) 165-593920
Fax: (31) 165-593969
E-mail: info@intexcorp.nl
Web: www.intexcorp.nl

©2016 Intex Marketing Ltd. - Intex Development Co., Ltd. - Intex Trading Ltd. - Intex Recreation Corp. All rights reserved. • Printed in China ®™ Trademarks used in some countries of the world under license from Intex Marketing Ltd. to Intex Trading Ltd., Intex Development Co., Ltd., G.P.O Box 28829, Hong Kong, and Intex Recreation Corp., P.O. Box 1440, Long Beach, CA 90801.

Intex Trading s.r.o.
Benešovská 23
101 00 Praha 10
Czech Republic
Tel: (420) 267 312 645
Fax: (420) 267 312 552
E-mail: info@intexcorp.cz
Web: www.intexdevelopment.com

Unitex Service (France) S.A.S.
Z.A. de Milleure Bois du Ban – N°4
71480 LE MIROIR, France
Tel: (33) 385 75 64 64
Fax: (33) 385 75 64 65
E-mail: info@intexcorp.com.fr
Web: www.intex.fr

9 385 75 64 64 8) 385 75 64 65 info@intexcorp.com.fr ww.intex.fr









Intex Development Co. Ltd., Hong Kong Intex Recreation Corp, Long Beach, CA, USA

Intex Trading B.V., The Netherlands

Unitex Service (France) S.A.S., France

Intex is committed to delivering top quality products at a great value with the backing of a responsive Customer Service organization. Our above ground pool line begins with our world famous Easy Set® pools that are great for families purchasing their first pool, to our upscale Prism Frame™ pools that are an attractive step up, to our deluxe Ultra Frame[™] pools that are beautiful, incredibly strong and large enough for the whole neighborhood to swim in! And no pool is complete without accessories. That's why Intex provides a full line, including sand filters, saltwater systems, filter pumps, cartridges and

2017

Intex Administration Building Landscape, Xiamen, China

Intex Manufacturing and Distribution Complex, Xiamen, China

much more that will extend your customers' swimming season and keep them coming back for more. Ask your Intex representative for any of our

product catalogs — we are confident that you will agree that Intex's product line-up is unmatched in meeting your needs.

INTRODUCTION

The Intex Family of companies is dedicated to developing and manufacturing the highest quality products that not only provide the best value in price, but are innovative, fun and exciting. Backed by excellent Customer Service, Intex also provides first-rate after sales support. The 100+ independently owned and locally operated companies that make up the Intex Family, all embrace this commitment to quality, service and price and are committed to working together to ensure the satisfaction of the families and individuals across the globe who enjoy these products. This has become the hallmark of Intex around the world.

As a true industry leader, Intex boasts state of the art factories, trained and motivated people, products that meet rigorous testing requirements, and a Customer Service organization that will go extra lengths to ensure our customers are satisfied and happy with their purchases.

When you purchase an Intex product you can be confident that you are buying the best product, at the best price, backed by the best Customer Service organization in the industry.





THE LEADER IN ABOVE GROUND POOLS

INTEX PROVIDES THE BROADEST, MOST INNOVATIVE LINE OF ABOVE GROUND POOLS IN THE WORLD.



SMALL FRAME POOLS

08 The perfect pools for younger children and small yards. Easy to assemble, easy to manage. Available in multiple sizes and fun colors.



EASY SET® POOLS

Some of the easiest family & friend-size pools in the world to 10 set up and enjoy! A fantastic value as well as the perfect pool for young families.



OVAL FRAME POOLS

16 The ideal blend of Easy Set® and Metal Frame Pool! Convenience in a shape that fits longer, narrower yards. Perfect for laps and volleyball.



PRISM FRAME™ POOLS

Inspired by Ultra Frame Pools, these pools feature many of the same benefits and more affordable pricing. The unique cool blue/gray color with white trim provides a fresh look to complement modern backyard patio décor and furniture.



ULTRA FRAME™ POOLS

These pools are the ultimate: big, beautiful, elegant and easy to set up and maintain. Their unique frame design makes them even stronger than standard Metal Frame Pools – built to enjoy and impress!

24



GRAPHITE GRAY PANEL™ POOL

Dress up your backyard with our beautiful Graphite Gray Panel[™] Pool. This easy to assemble extruded panel system wraps around your Metal Frame Pool, adding beauty and elegance to your backyard landscape.

28



KRYSTAL CLEAR™ POOLWATER SYSTEMS

Intex's line of above ground pool cleaning systems are the most innovative and broadest in the market. It keeps pool water clean and fresh all summer long.

30



POOL ACCESSORIES

40 From pool maintenance kits to ground cloths and pool covers, these accessories help make owning a pool easy and convenient.

LED LIGHTS

LED lights are easy to use and let you enjoy your pool at night.

52

HYDRO AERATION TECHNOLOGY

Intex[®] is proud to introduce our innovative Hydro Aeration Technology[™] – transforming the Above Ground Pool industry, by bringing revolutionary water aeration techniques into your backyard above ground pool.

Precision engineered to fine tune our line of filtration systems, Hydro Aeration Technology™ has been incorporated into all our cartridge filter pumps, all sand filter pumps, and all combination filtration systems.

IMPROVED CIRCULATION AND FILTRATION

Fine particles in water clump together and settle to the bottom of the pool during the aeration process, making it easier to filter and remove sediments through the filtration system. The improved filtration and circulation make the pool water healthier and more comfortable.

IMPROVED WATER CLARITY

By mixing air with water, the aeration process induces oxidation of iron and manganese, eliminating staining in water. The result is sparkling pool water that looks and feels great!

INCREASED NEGATIVE IONS AT THE WATER SURFACE

Increased negative ions have been proven to improve the air freshness around the pool as it removes air pollutants and neutralizes free radicals that affect air quality.





With Hydro Aeration Technology"

SMALL FRAME POOLS

MINI FRAME™ POOLS

Looking for that first frame pool for growing children? Intex's Mini Frame™ pools are the perfect solution! These colorful, easy to assemble, sturdy pools are an ideal size and depth for younger children. Available in aqua and green colors.

4' x 4' x 12" (1.22m x 1.22m x 30cm) Approximate set-up size

English and multi-language international packaging available

	CASE PACK	CASE WEIGHT
57172NP / EP	3 ea 1 box	27.7 lb (12.6 kg)
57173NP / EP	3 ea 1 box	27.7 lb (12.6 kg)
Water Capacity (79%): 90 gal (342L)		Ready for Water in 10 Minutes







RECTANGULAR FRAME POOLS



English and multi-langua	ige
international packaging availa	ble

Pools | 09


28270NP	86%" x 59" x 23%" (2.2m x 1.5m x 60cm)	439 gal (1,662L)	30 Minutes	1 ea 1 box	33.9 lb (15.4 kg)
28271NP	102½" x 63" x 255%" (2.6m x 1.6m x 65cm)	603 gal (2,282L)	30 Minutes	1 ea 1 box	38.5 lb (17.5 kg)
28272NP	118" x 78¾" x 29½" (3.0m x 2.0m x 75cm)	1,013 gal (3,834L)	30 Minutes	1 ea 1 box	45.5 lb (20.7 kg)
28273NP	177¼" x 86%" x 33" (4.5m x 2.2m x 84cm)	1,883 gal (7,127L)	30 Minutes	1 ea 1 box	86.2 lb (39.2 kg)

EASY SET®

POOLS

PERFECT STARTER POOL!

Are the kids ready for their first "big" pool? Intex has the answer: this unique, perfectly sized Easy Set® pool is super-easy for parents to set up, and just the right size for younger kids to enjoy their first "big person" pool! Available in a bold aqua color.



Puncture-resistant 3-ply material

6' x 20" (1.83m x 51cm)
Approximate set-up size

English/Spanish and multi-language international packaging available

	CASE PACK	CASE WEIGHT
28101NP	2 ea 1 box	14.7 lb (6.7 kg)
28101EH	2 ea 1 box	19.1 lb (8.7 kg)
Water Capacity (80%): 232 gal (880L)	•••••	Ready for Water in 10 Minutes



OCEAN REEF EASY SET® POOL




AQUARIUM IN THE BACKYARD!

Our Ocean Reef Easy Set® pool uses a photo-realistic printing technology that makes it irresistible for kids who want to swim in a life-size aquarium. This photo-like pool will add visual interest to the backyard for many summers.

English/Spanish and multi-language international packaging available 10' x 30" (3.05m x 76cm)

Pools | 11

Approximate set	-up size			
				CASE WEIGHT
28124NP	_	_	1 ea 1 box	17.9 lb (8.2 kg)
28124EH	-	-	1 ea 1 box	19.8 lb (9.0 kg)
28125	110-120V	330 gal (1,250L)	1 ea 1 box	22.4 lb (10.2 kg)
28125EH	110-120V (W/GFCI)	330 gal (1,250L)	1 ea 1 box	24.9 lb (11.3 kg)
28126NP	220-240V	330 gal (1,250L)	1 ea 1 box	23.5 lb (10.7 kg)
28126GN	12V	330 gal (1,250L)	1 ea 1 box	24.0 lb (10.9 kg)
Water Capacity (80	%): 1,018 gal (3,853L)		Ready	for Water in 10 Minutes



EASY ASSEMBLY!

all summer!


These are the pools that revolutionized the industry, allowing millions of families to enjoy backyard swimming. Nobody has built more of them, or understands them better than Intex.

Incredibly easy to assemble, easy to maintain, and fun to own, Intex's broad line of Easy Set® pools include a range of accessories that will enhance your customers' pool ownership experience, and keep them coming back for years.





Ready for Water in 10 Minutes



Pools | 13

10' x 30" (3.05m x 76cm)
Approximate set-up size

Approximate set-u	ip size	()		
28120NP	-	-	1 ea 1 box	18.7 lb (8.5 kg)
28120EH	_	_	1 ea 1 box	20.9 lb (9.5 kg)
28121	110-120V	330 gal (1,250L)	1 ea 1 box	23.5 lb (10.7 kg)
28121EH	110-120V (W/GFCI)	330 gal (1,250L)	1 ea 1 box	25.5 lb (11.6 kg)
28122NP	220-240V	330 gal (1,250L)	1 ea 1 box	24.4 lb (11.1 kg)
28122GN	12V	330 gal (1,250L)	1 ea 1 box	25.1 lb (11.4 kg)

Water Capacity (80%): 1,018 gal (3,853L)

Ready for Water in 10 Minutes

8' x 30" (2.44m x 76cm)


Water Capacity (80%): 639 gal (2,419L)

et-up size	کمی		
VOLTAGE	FILTER PUMP	CASE PACK	CASE WEIGHT
-	-	1 ea 1 box	13.2 lb (6.0 kg)
_	_	1 ea 1 box	15.2 lb (6.9 kg)
110-120V	330 gal (1,250L)	1 ea 1 box	17.6 lb (8.0 kg)
110-120V (W/GFCI)	330 gal (1,250L)	1 ea 1 box	19.8 lb (9.0 kg)
220-240V	330 gal (1,250L)	1 ea 1 box	18.7 lb (8.5 kg)
12V	330 gal (1,250L)	1 ea 1 box	19.3 lb (8.8 kg)
	VOLTAGE - 110-120V 110-120V (W/GFCI) 220-240V	VOLTAGE FILTER PUMP 110-120V 330 gal (1,250L) 110-120V (W/GFCI) 330 gal (1,250L) 220-240V 330 gal (1,250L)	VOLTAGE FILTER PUMP CASE PACK - - 1 ea 1 box - - 1 ea 1 box 110-120V 330 gal (1,250L) 1 ea 1 box 110-120V (W/GFCI) 330 gal (1,250L) 1 ea 1 box 220-240V 330 gal (1,250L) 1 ea 1 box



EXPERIENCE THE ULTIMATE SUMMER

Make a splash all summer long with the Intex Easy Set® with your family and friends in your own backyard!



Puncture-resistant 3-ply material

English/Spanish and multi-language international packaging available

Ready for Water in 10 Minutes

12'	X	30"	(3.66m x 76cm)	
Appr	oxi	mate s	et-up size	

|--|--|

				CASE WEIGHT
28130NP	-	_	1 ea 1 box	24.9 lb (11.3 kg)
28130EH	-	-	1 ea 1 box	26.6 lb (12.1 kg)
28131	110-120V	530 gal (2,006L)	1 ea 1 box	30.6 lb (13.9 kg)
28131EH	110-120V (W/GFCI)	530 gal (2,006L)	1 ea 1 box	32.8 lb (14.9 kg)
28132NP	220-240V	530 gal (2,006L)	1 ea 1 box	32.6 lb (14.8 kg)
28132GN	12V	600 gal (2,271L)	1 ea 1 box	33.9 lb (15.4 kg)

13' x 33" (3.96m x 84cm)

Water Capacity (80%): 1,485 gal (5,621L)



Approximate set-t	1p 3126	(<u> </u>		
				CASE WEIGHT
28143NP	-	-	1 ea 1 box	31.5 lb (14.3 kg)
28143EH	-	-	1 ea 1 box	33.4 lb (15.2 kg)
28141	110-120V	530 gal (2,006L)	1 ea 1 box	37.2 lb (16.9 kg)
28141EH	110-120V (W/GFCI)	530 gal (2,006L)	1 ea 1 box	39.4 lb (17.9 kg)
28142NP	220-240V	530 gal (2,006L)	1 ea 1 box	39.2 lb (17.8 kg)
28142GN	12V	600 gal (2,271L)	1 ea 1 box	40.5 lb (18.4 kg)
Water Capacity (80%)): 1,926 gal (7,290L)	•••••	Ready	for Water in 10 Minutes

Set* Pools:

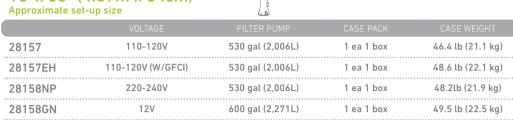
INTEX EASY SET® POOLS COME IN THE MOST POPULAR HEIGHTS!

Intex Easy Set® extensive line of pools offers a selection of heights that grow with your family. Choose the right size that best fits your family or your backyard, for a summer to remember!

15' x 33" (4.57m x 84cm)

Water Capacity (80%): 2,587 gal (9,792L)





Ready for Water in 15 Minutes



15' x 42" (4 Approximate set-	.57m x 1.07m)	2.0	異	A	100.			
								CASE WEIGHT
28165EH	110-120V (W/GFCI)	1,000 gal (3,785L)	•	-	•	•	1 ea 1 box	91.3 lb (41.5 kg)
28166NP	220-240V	1,000 gal (3,785L)	_	•	•	•	1 ea 1 box	95.9 lb (43.6 kg)
28166GN	12V	900 gal (3,407L)	_	•	•	•	1 ea 1 box	98.1 lb (44.6 kg)
Water Capacity (80%): 3.284 gal (12.430L)				•••••		•••••	Ready for Water in 15 Minutes

15' x 48" (4 Approximate set-	.57m x 1.22m) up size	0.00	八人	A.	1255	23		
								CASE WEIGHT
28167EH	110-120V (W/GFCI)	1,000 gal (3,785L)	•	_	•	•	1 ea 1 box	97.9 lb (44.5 kg)
28168NP	220-240V	1,000 gal (3,785L)	_	•	•	•	1 ea 1 box	103.2 lb (46.9 kg)
28168GN	12V	900 gal (3,407L)	_	•	•	•	1 ea 1 box	106.0 lb (48.2 kg)
Water Capacity (80%): 3,736 gal (14,141L)							Ready for Water in 15 Minutes

18' x 48" (5 Approximate set-u	.49m x 1.22m)	<u> </u>	凰	A		5%		
								CASE WEIGHT
28175EH	110-120V (W/GFCI)	1,500 gal (5,678L)	•	-	•	•	1 ea 1 box	135.5 lb (61.6 kg)
28176NP	220-240V	1,500 gal (5,678L)	_	•	•	•	1 ea 1 box	143.0 lb (65.0 kg)
28176GN	12V	1,500 gal (5,678L)	_	•	•	•	1 ea 1 box	146.1 lb (66.4 kg)
Water Capacity (80%)): 5,455 gal (20,647L)			•••••			••••••	Ready for Water in 30 Minutes

OVAL FRAME POOLS

THE VALUE OF AN EASY SET® POOL COMBINED WITH THE CLASSIC SHAPE OF A RECTANGULAR POOL!

For many consumers, a standard rectangular pool is their preferred choice. Intex oval shaped pools are a great bridge between Easy Set® and Rectangular Metal Frame pools, combining the benefits of both. It is quick and easy to assemble, with additional support from the frame, as well as an elongated shape to maximize the swimming area!




Our 1,000 gal (3,785 L) filter pump included in the 18' x 10' x 42" (5.49m x 3.05m x 1.07m)
Oval Frame Pool set completely filters the pool's water in under 4 hours!

The frames are rust-resistant and assembled with snap-on joints, eliminating the need for tools. The collection comes in two popular and family-friendly sizes. Perfect for narrower backyards, or lap swimmers! Available in 18' \times 10' \times 42" (5.49m \times 3.05m \times 1.07m) and

Water Capacity (80%): 2,885 gal (10,920L)





Puncture-resistant 3-ply material



/Coorish and multi language

English/Spanish and multi-language international packaging available international packaging available

Approximate set-u			與	粗				
								CASE WEIGHT
28191EH	110-120V (W/GFCI)	1,000 gal (3,785L)	•	-	•	•	1 ea 1 box	131.1 lb (59.6 kg)
28192NP	220-240V	1,000 gal (3,785L)	_	•	•	•	1 ea 1 box	137.7 lb (62.6 kg)
28192GN	12V	900 gal (3,407L)	_	•	•	•	1 ea 1 box	138.2 lb (62.8 kg)

Ready for Water in 30 Minutes

20' x 12' x 48 Approximate set-	8" (6.10m x 3.66m x 1.22m) _{up size}		風	A				
	VOLTAGE	FILTER PUMP	LADDER	SAFETY LADDER	GROUND CLOTH	POOL COVER	CASE PACK	CASE WEIGHT
28193EH	110-120V (W/GFCI)	1,500 gal (5,678L)	•	_	•	•	1 ea 1 box	170.5 lb (77.5 kg)
28194NP	220-240V	1,500 gal (5,678L)	_	•	•	•	1 ea 1 box	178.9 lb (81.3 kg)
28194GN	12V	1,500 gal (5,678L)	_	•	•	•	1 ea 1 box	181.1 lb (82.3 kg)
								• • • • • • • • • • • • • • • • • • • •

Water Capacity (80%): 4,393 gal (16,628L)

Ready for Water in 30 Minutes

PRISM FRAME™ POOLS


INTEX PREMIUM POOL LINE

Enjoy hours of outdoor fun with Intex Prism Frame™ pools - from starter pools to pools big enough for the whole family and neighborhood! Durable and easy to assemble, Prism Frame™ pools feature all of the great benefits of Metal Frame pools, and are enhanced with strong powder-coated steel tubing and a stylish and upscale looking liner color. From our 10' (3.05m) starter pool, which is great for a family's first pool and perfect for smaller children, to our huge 24' (7.32m) pool which can hold all the neighbors' kids, there's an Intex Prism Frame pool for every family and for every occasion!



ENJOY A WHOLE NEW LEVEL OF FUN WITH AN INTEX PRISM FRAME™ POOL

This premium pool line is broad enough to meet virtually any family's requirements: from beginning swimmers to neighborhood-size holiday parties!



Puncture-resistant 3-ply material

Prism Frame™ Pools:

international packaging available Included



10' x 30" (3.05m x 76cm)

Approximate set-up	o size	لم		
				CASE WEIGHT
28700NP NEW	-	-	1 ea 1 box	37.8 lb (17.2 kg)
28700EH NEW	-	-	1 ea 1 box	39.8 lb (18.1 kg)
28701 NEW	110-120V	330 gal (1,250L)	1 ea 1 box	42.0 lb (19.1 kg)
28701EH NEW	110-120V (W/GFCI)	330 gal (1,250L)	1 ea 1 box	44.0 lb (20.0 kg)
28702NP NEW	220-240V	330 gal (1,250L)	1 ea 1 box	42.9 lb (19.5 kg)
28702GN NEW	12V	330 gal (1,250L)	1 ea 1 box	43.6 lb (19.8 kg)

Water Capacity (90%): 1,185 gal (4,485L)

Ready for Water in 30 Minutes

12' x 30" (3.66m x 76cm) Approximate set-up size


				CASE WEIGHT
28710NP NEW	-	-	1 ea 1 box	48.2 lb (21.9 kg)
28710EH NEW	-	-	1 ea 1 box	49.9 lb (22.7 kg)
28711 NEW	110-120V	530 gal (2,006L)	1 ea 1 box	53.9 lb (24.5 kg)
28711EH NEW	110-120V (W/GFCI)	530 gal (2,006L)	1 ea 1 box	55.4 lb (25.2 kg)
28712NP NEW	220-240V	530 gal (2,006L)	1 ea 1 box	55.2 lb (25.1 kg)
28712GN NEW	12V	600 gal (2,271L)	1 ea 1 box	56.8 lb (25.8 kg)
Water Capacity (90%):	1,718 gal (6,503L)		Read	y for Water in 30 Minutes



Approximate set-up siz	m x 84cm)		巢	1000			
							CASE WEIGHT
28721EH NEW	110-120V (W/GFCI)	530 gal (2,006L)	-	-	-	1 ea 1 box	88.0 lb (40.0 kg)
28728NP NEW	220-240V	530 gal (2,006L)	•	•	•	1 ea 1 box	121.2 lb (55.1 kg)
28728GN NEW	12V	600 gal (2,271L)	•	•	•	1 ea 1 box	122.8 lb (55.8 kg)
Water Capacity (90%): 2,99							Ready for Water in 45 Minutes

15' x 42" (4.57 Approximate set-up si	7m x 1.07m)		風	型	100			
								CASE WEIGHT
28733EH NEW	110-120V (W/GFCI)	1,000 gal (3,785L)	•	-	•	•	1 ea 1 box	134.9 lb (61.3 kg)
28734NP NEW	220-240V	1,000 gal (3,785L)	-	•	•	•	1 ea 1 box	139.0 lb (63.2 kg)
28734GN <u>NEW</u>	12V	900 gal (3,407L)	-	•	•	•	1 ea 1 box	141.2 lb (64.2 kg)

Water Capacity (90%): 3,861 gal (14,614L) Ready for Water in 45 Minutes 20 Pools



SENSIBLE HAS NEVER LOOKED SO SHARP

Inspired by INTEX' top-of-the-line Ultra Frame™ pools, new Prism Frame™ pools offer many of the same benefits with more affordable pricing. The unique cool blue/gray color with white trim provides a fresh look to compliment modern backyard patio décor and furniture.



STRONG, POWDER COATED STEEL TUBING

MOSAIC TILE PRINTED INSIDE LINER

CONVENIENT DRAIN PLUG




Our 1,500 gal (5,678 L) filter pump included in the 18' (5.49m) Prism Frame™ Pool set completely filters the pool's water in under 4 hours!



1,000 gal (3,785L)

1,000 gal (3,785L)

900 gal (3,407L)



3-ply material

English/Spanish and multi-language international packaging available included

)	1 ea 1 box	146.1 lb (66.4 kg)

1 ea 1 box

1 ea 1 box

Water Capacity (90%): 4,440 gal (16,805L)

Water Capacity (90%): 6,423 gal (24,311L)

110-120V (W/GFCI)

220-240V

15' x 48" (4.57m x 1.22m)
Approximate set-up size

28735EH **NEW**

28736NP **NEW**

28736GN (NEW)

Ready for Water in 45 Minu

18' x 48" (5.49 Approximate set-up si			巢	A	The state of the s			
								CASE WEIGHT
28751EH NEW	110-120V (W/GFCI)	1,500 gal (5,678L)	•	-	•	•	1 ea 1 box	196.7 lb (89.4 kg)
28752NP NEW	220-240V	1,500 gal (5,678L)	_	•	•	•	1 ea 1 box	203.9 lb (92.7 kg)
28752GN <u>NEW</u>	12V	1,500 gal (5,678L)	_	•	•	•	1 ea 1 box	207.2 lb (94.2 kg)

Ready for	Water	in	60	Minutes
-----------	-------	----	----	---------

150.9 lb (68.6 kg)

153.3 lb (69.7 kg)


24' x 52" (7.32 Approximate set-up s	2m x 1.32m)	Ĵa	巢					
								CASE WEIGHT
28761EH NEW	110-120V (W/GFCI)	2,500 gal (9,463L)	•	-	•	•	1 ea 1 box	296.6 lb (134.8 kg)
28762NP NEW	220-240V	2,500 gal (9,463L)	_	•	•	•	1 ea 1 box	302.3 lb (137.4 kg)
28762GN NEW	220-240V (W/RCD)	2,500 gal (9,463L)	_	•	•	•	1 ea 1 box	304.7 lb (138.5 kg)
Water Capacity (90%): 12	,481 gal (47,241L)					***************************************		Ready for Water in 60 Minutes

Pools | 23

PRISM FRAME™ RECTANGULAR POOLS

SENSIBLE HAS NEVER LOOKED SO SHARP

The Prism Frame™ Rectangular pool is designed to fit any backyard. The pools are built to provide extra swimming space and will hold more pool water than the traditional Round Frame pools, allowing swimmers to appreciate the maximized swimming area! With a sophisticated look, Intex Prism Frame™ pools will provide families with endless fun with a taste of luxury at an affordable price.



Puncture-resistant 3-ply material



STRONG, POWDER COATED STEEL TUBING

MOSAIC TILE PRINTED INSIDE LINER

CONVENIENT DRAIN PLUG



Our 1,000 gal (3,785 L) filter pump included in the 16' x 8' x 42" (4.88m x 2.44m x 1.07m) Prism Frame[™] Pool set completely filters the pool's water in under 4 hours!



Ready for Water in 60 Minutes

English/Spanish and multi-language international packaging available

9'10" x 5'9" x 31½" (3.00m x 1.75m x 80cm)

Approximate set-up size		(_a)	- 10		
					CASE WEIGHT
28314NP	220-240V	530 gal (2,006L)	•	1 ea 1 box	107.1 lb (48.7 kg)
28314GN	12V	600 gal (2,271L)	•	1 ea 1 box	108.5 lb (49.3 kg)
Water Capacity (90%): 935 gal (3,					Ready for Water in 45 Minutes

13'116" v 6'63/" v 391/6" (// 00m v 2 00m v 1 00m)

Water Capacity (90%): 2,873 gal (10,874L)

Approximate set-up size	X 39 /2 (4.00m X 2.00m X 1.00	JM)	粗		
					CASE WEIGHT
28316NP	220-240V	530 gal (2,006L)	•	1 ea 1 box	148.3 lb (67.4 kg)
28316GN	12V	600 gal (2,271L)	•	1 ea 1 box	149.4 lb (67.9 kg)
Water Capacity (90%): 1,806 g	gal (6,836L)	•••••			Ready for Water in 45 Minutes

16' x 8' x 42 Approximate set-u	2" (4.88m x 2.44m x 1 _{up size}	.07m)	風	粗				
								CASE WEIGHT
28317EH	110-120V (W/GFCI)	1,000 gal (3,785L)	•	-	•	•	1 ea 1 box	187.4 lb (85.2 kg)
28318NP	220-240V	1,000 gal (3,785L)	-	•	•	•	1 ea 1 box	191.8 lb (87.2 kg)
28318GN	12V	900 gal (3,407L)	_	•	•	•	1 ea 1 box	194.5 lb (88.4 kg)

ULTRA FRAME™ POOLS

INTEX® ULTRA PREMIUM POOL LINE


These pools, with their unique frames, are stronger than traditional metal frame pools. Precision engineered locking system enhances the overall quality, durability, and stability of the pools. They're easier to assemble, because the shape allows the pieces to fit together so smoothly and securely that separate locking pins are not needed.

With a broad line of accessories, they are guaranteed to make pool ownership and maintenance easier and enjoyable.

THE ULTRA FRAME™ COMES WITH THE ULTIMATE COMBINATION


For the ultimate combination of pool filtration, water sanitation, and convenience, these Ultra Frame™ pools come with our Krystal Clear™ Sand Filter Pump & Saltwater System Combo. No other system on the market combines the gentle, thorough, environmentally-sensitive filtration and sanitation properties of sand and salt.

Maintenance is incredibly easy since sand only needs routine backwashing and replacement every 5 years, and salt never needs replacement under normal conditions. To make daily operation even easier, the combo comes with a built-in 24-hour timer that runs the system automatically.




Puncture-resistant 3-ply material





Water Capacity (90%): 3,357 gal (12,706L)



EASY LOCK SYSTEM™

INNOVATIVE FRAME DESIGN STURDY, DURABLE AND UNIQUE

inglish/Spanish and multi-language international packaging available



14' x 42" (4.27m Approximate set-up size	n x 1.07m)	E	異	胤	0.00			
	VOLTAGE	FILTER PUMP	LADDER	SAFETY LADDER	GROUND CLOTH	POOL COVER	CASE PACK	CASE WEIGHT
28309EH IMPROVED	110-120V (W/GFCI)	1,000 gal (3,785L)	•	_	•	•	1 ea 1 box	130.5 lb (59.3 kg)
28310NP IMPROVED	220-240V	1,000 gal (3,785L)	_	•	•	•	1 ea 1 box	133.1 lb (60.5 kg)
28310GN IMPROVED	12V	900 gal (3,407L)	_	•	•	•	1 ea 1 box	135.7 lb (61.7 kg)

Ready for Water in 45 Minutes

16' x 48" (4.88n Approximate set-up size	n x 1.22m)			众	A	POST			
		FILTER PUMP	SAND FILTER PUMP		SAFETY LADDER	GROUND CLOTH	POOL COVER	CASE PACK	CASE WEIGHT
28321EH IMPROVED	110-120V (W/GFCI)	1,500 gal (5,678L)	-	•	_	•	•	1 ea 1 box	186.3 lb (84.7 kg)
28322NP IMPROVED	220-240V	1,500 gal (5,678L)	-	-	•	•	•	1 ea 1 box	193.2 lb (87.8 kg)
28322GN IMPROVED	12V	1,500 gal (5,678L)	-	_	•	•	•	1 ea 1 box	197.1 lb (89.6 kg)
28323EH IMPROVED	110-120V (W/GFCI)	-	1,200 gal (4.5m³)	•	_	•	•	1 ea 1 box	200.6 lb (91.2 kg)
28324NP IMPROVED	220-240V	-	1,200 gal (4.5m³)	-	•	•	•	1 ea 1 box	206.8 lb (94.0 kg)
28324GN IMPROVED	220-240V (W/RCD)	_	1,200 gal (4.5m³)	-	•	•	•	1 ea 1 box	208.6 lb (94.8 kg)
Water Capacity (90%): 5,061									eady for Water in 45 Minutes

18' x 52" (5.49n Approximate set-up size			COMO	風	A	7777		FF			
	VOLTAGE	SAND FILTER PUMP	SAND FILTER PUMP & SALTWATER SYSTEM	LADDER	SAFETY LADDER	GROUND CLOTH	POOL COVER	DELUXE POOL MAINTENANCE KIT	VOLLEYBALL SET	CASE PACK	CASE WEIGHT
28331EH (IMPROVED)	110-120V (W/GFCI)	2,100 gal (7.9m³)	-	•	-	•	•	-	_	1 ea 1 box	251.2 lb (114.2 kg)
28332NP (IMPROVED)	220-240V	2,100 gal (7.9m³)	<u>–</u>	_	•	•	•	_	_	1 ea 1 box	257.6 lb (117.1 kg)
28332GN (IMPROVED)	220-240V (W/RCD)	2,100 gal (7.9m³)	-	_	•	•	•	-	_	1 ea 1 box	259.6 lb (118.0 kg)
28335EH (IMPROVED)	110-120V (W/GFCI)	<u> </u>	1,600 gal (6.0m³)	•	_	•	•	•	•	1 ea 1 box	280.3 lb (127.4 kg)
28336NP (IMPROVED)	220-240V	_	1,600 gal (6.0m³)	_	•	•	•	•	•	1 ea 1 box	287.1 lb (130.5 kg)
Water Canacity (000/): / 001	mal (24 422L)									Pone	ly for Water in 40 Minutes


Water Capacity (90%): 6,981 gal (26,423L)

Ready for Water in 60 Minutes


ULTRA FRAME™ RECTANGULAR POOLS

INTEX® PREMIUM POOL LINE

The ultimate in above ground pools. Soft gray laminated pool liner, brilliant white copings and pool-water blue tile print interior make a fashion statement anywhere. With this luxury pool, add summer fun and beauty to any backyard!








INNOVATIVE FRAME DESIGN STURDY, DURABLE AND UNIQUE

TRUE NEIGHBORHOOD-SIZE POOLS PLUS DELUXE CLEANING SYSTEMS!

For the ultimate combination of pool filtration, water sanitation, and convenience, these Ultra Frame™ Rectangular pools come with our Krystal Clear™ Sand Filter Pump & Saltwater System Combos. No other system on the market combines the gentle, thorough, environmentally-sensitive filtration and sanitation properties of sand and salt.

All natural salt and sand filter sanitize the water with harsh, packaged chlorine.



3-ply material

international packaging available included

Pools | 27

18' x 9' x 52" (5.49 Approximate set-up size	m x 2.74m x 1.32m)		異	A				
								CASE WEIGHT
28351EH IMPROVED	110-120V (W/GFCI)	1,200 gal (4.5m³)	•	_	•	•	1 ea 1 box	276.3 lb (125.6 kg)
28352NP (IMPROVED)	220-240V	1,200 gal (4.5m³)	_	•	•	•	1 ea 1 box	282.7 lb (128.5 kg)
28352GN IMPROVED	220-240V (W/RCD)	1,200 gal (4.5m³)		•	•	•	1 ea 1 box	284.7 lb (129.4 kg)

Water Capacity (90%): 4,545 gal (17,203L)

Ready for Water in 60 Minutes


24' x 12' x 52" (7.3 Approximate set-up size	32m x 3.66m x 1.3	32m)	COMPO	風	A			Fr			
		SAND FILTER PUMP	SAND FILTER PUMP & SALTWATER SYSTEM		SAFETY LADDER	GROUND CLOTH	POOL COVER	DELUXE POOL MAINTENANCE KIT	VOLLEYBALL SET	CASE PACK	CASE WEIGHT
28361EH IMPROVED	110-120V (W/GFCI)	2,100 gal (7.9m³)	-	•	-	•	•	-	-	1 ea 2 boxes	396.4 lb (180.2 kg)
28362NP (IMPROVED)	220-240V	2,100 gal (7.9m³)	_	_	•	•	•	_	-	1 ea 2 boxes	402.6 lb (183.0 kg)
28362GN [IMPROVED]	220-240V (W/RCD)	2,100 gal (7.9m³)	-	-	•	•	•	-	-	1 ea 2 boxes	404.1 lb (183.7 kg)
28365EH IMPROVED	110-120V (W/GFCI)	_	1,600 gal (6.0m³)	•	_	•	•	•	•	1 ea 2 boxes	431.6 lb (196.2 kg)
28366NP (IMPROVED)	220-240V	-	1,600 gal (6.0m³)	-	•	•	•	•	•	1 ea 2 boxes	437.8 lb (199.0 kg)
Water Capacity (90%): 8,403 g	al (31,805L)									Read	y for Water in 60 Minutes

Ready for Water in 60 Minutes

Ready for Water in 90 Minutes

32' x 16' x 52" (9. Approximate set-up size	75m x 4.88m x 1.3	32m)		巢	A			FF			
		SAND FILTER PUMP	SAND FILTER PUMP & SALTWATER SYSTEM		SAFETY LADDER	GROUND CLOTH	POOL COVER	DELUXE POOL MAINTENANCE KIT	VOLLEYBALL SET	CASE PACK	CASE WEIGHT
28371EH (IMPROVED)	110-120V (W/GFCI)	2,800 gal (10.5m³)	-	•	-	•	•	-	-	1 ea 2 boxes	541.0 lb (245.9 kg)
28372NP (IMPROVED)	220-240V	2,800 gal (10.5m³)	-	-	•	•	•	-	-	1 ea 2 boxes	546.0 lb (248.2 kg)
28372GN (IMPROVED)	220-240V (W/RCD)	2,800 gal (10.5m³)	-	-	•	•	•	-	-	1 ea 2 boxes	548.2 lb (249.2 kg)
28375EH IMPROVED	110-120V (W/GFCI)	-	2,650 gal (10.0m³)	•	-	•	•	•	•	1 ea 2 boxes	577.5 lb (262.5 kg)
28376NP (IMPROVED)	220-240V	_	2,650 gal (10.0m³)	-	•	•	•	•	•	1 ea 2 boxes	587.8 lb (267.2 kg)

Water Capacity (90%): 14,364 gal (54,368L)




INTEX'S HIGH-END PANEL WALL POOL BRINGS INCREDIBLE **VALUE AND SOPHISTICATION TO YOUR BACKYARD**

Following the latest color trends in exterior decking and home siding, the new Graphite Gray Panel™ Pool offers the appearance of a high-end, custom-built swimming pool at a value you may only expect from Intex. While the panels have the look of natural wood, they are made of high-density plastic, eliminating the need for weather staining or termite protection. Better yet, the Graphite Gray Panel™ Pool is easy to assemble and comes equipped with Intex' highest-grade pool accessories, including the Krystal Clear™ Sand Filter Pump & Saltwater System Combo—the ultimate in pool water filtration and sanitation.







Pools | 29

3-ply material

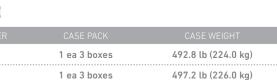


15'8" x 49" (4.78m x 1.24m) Graphite Gray Panel™ Pool come with the 1,200 gal (4.5 m³) per hour Sand Filter Pump, which promises to keep pool water crystal clear!

1 ea 3 boxes



English/Spanish and multi-language international packaging available included



Water Capacity (90%): 4,440 gal (16,805L)

1,200 gal (4.5m³)

1,200 gal (4.5m³)

1,200 gal (4.5m³)

15'8" x 49" (4.78m x 1.24m)

110-120V (W/GFCI)

220-240V

220-240V (W/RCD)

28381EH


28382NP

28382GN

499.4 lb (227.0 kg) Ready for Water in 120 Minutes

KRYSTAL CLEAR™ FILTRATION AND SANITATION SYSTEMS

INNOVATION IN POOL CLEANING



POOL **FILTRATION SYSTEMS**



5 models (Details on pages 32-33)

CARTRIDGE FILTER PUMPS

Advantages:

- Cartridges provide excellent water filtration
- Easy to use: simply replace the old cartridge with a new one every 2 weeks
- Intex high quality replacement cartridges are widely available
- 24-hour auto timer on some models





4 models (Details on pages 34-35)

SAND FILTER PUMPS

Advantages:

- All natural sand provides excellent water filtration
- Economical & environmentally friendly
- Requires virtually no maintenance except replacement of sand every 5 years
- 24-hour auto timer included



P₀0L **SANITATION SYSTEMS**



2 models (Details on page 36)

1 model

(Details on page 37)

SALTWATER SYSTEM WITH E.C.O. (ELECTROCATALYTIC OXIDATION)

Advantages:

- Eliminates bacteria & algae from pool water using a virtually undetectable amount of all natural salt
- Much gentler on skin, eyes, clothes, and hair than packaged
- Salt is economical & much more environmentally friendly than packaged chlorine
- 24-hour auto timer included

SALTWATER SYSTEM

• Ozone is the most powerful

• The only 100% natural and

Saltwater system provides

smooth water for swimmers.

• 24-hour auto timer included.

biodegradable pool sanitizing

sanitizing method for pool water.

residual cleaning action and soft,

WITH OZONE

Advantages:

• Odorless

COMBINATION FILTRATION



& SANITATION SYSTEMS

CARTRIDGE FILTER PUMP & SALTWATER SYSTEMS WITH E.C.O. (ELECTROCATALYTIC OXIDATION)

Combines cartridge filter pump with saltwater system

Krystal Clear[™] | **31**



1 model (Details on page 38)



2 models (Details on page 39)

SAND FILTER PUMP & SALTWATER SYSTEMS WITH E.C.O. (ELECTROCATALYTIC

Combines sand filter pump with saltwater system



OXIDATION)



32 | Krystal Clear[™] Krystal Clear[™] | **33**

POOL FILTRATION SYSTEMS

KRYSTAL CLEAR™ CARTRIDGE FILTER PUMPS







_40										
HYDRO AERATION TECHNOLOGY	Voltage	Easy Set [®] Pool Models	Oval Frame Pool Models	Prism Frame™ Pool Models	Prism Frame™ Rectangular Pool Models	Ultra Frame™ Pool Models	Pump flow rate gal (L)/hr	System flow rate gal (L)/hr	Case Pack	Case Weight lb (kg)
28601	110-120V	6'/8'/10' (1.83m/2.44m/3.05m)	_	10' (3.05m)	_	-	330 (1,250)	300 (1,136)	4	21.5 (9.8)
28601EG	110-120V (W/GFCI)	6'/8'/10' (1.83m/2.44m/3.05m)	-	10' (3.05m)	-	-	330 (1,250)	300 (1,136)	4	22.5 (10.2)
28602	220-240V	6'/8'/10' (1.83m/2.44m/3.05m)	_	10' (3.05m)	_	-	330 (1,250)	300 (1,136)	4	22.4 (10.2)
28602GS	12V	6'/8'/10' (1.83m/2.44m/3.05m)	-	10' (3.05m)	-	-	330 (1,250)	300 (1,136)	4	27.9 (12.7)
28603	110-120V	12'/13'/15' (3.66m/3.96m/4.57m)	-	12'/15' (3.66m/4.57m)	-	-	530 (2,006)	475 (1,798)	4	27.8 (12.6)
28603EG	110-120V (W/GFCI)	12'/13'/15' (3.66m/3.96m/4.57m)	-	12'/15' (3.66m/4.57m)	-	-	530 (2,006)	475 (1,798)	4	29.1 (13.2)
28604	220-240V	12'/13'/15' (3.66m/3.96m/4.57m)	-	12'/15' (3.66m/4.57m)	9'10"/13'1½" (3.00m/4.00m	n) –	530 (2,006)	475 (1,798)	4	30.4 (13.8)
28604GS	12V	12'/13'/15' (3.66m/3.96m/4.57m)	-	12'/15' (3.66m/4.57m)	9'10"/13'1½" (3.00m/4.00m	n) –	600 (2,271)	500 (1,893)	4	39.5 (18.0)
28637EG	110-120V (W/GFCI)	15' (4.57m)	18' x 10' (5.49m x 3.05m)	15' (4.57m)	16' x 8' (4.88m x 2.44m)	14' (4.27m)	1,000 (3,785)	750 (2,839)	4	33.6 (15.3)
28638	220-240V	15' (4.57m)	18' x 10' (5.49m x 3.05m)	15' (4.57m)	16' x 8' (4.88m x 2.44m)	14' (4.27m)	1,000 (3,785)	750 (2,839)	4	35.2 (16.0)
28638GS	12V	15' (4.57m)	18' x 10' (5.49m x 3.05m)	15' (4.57m)	16' x 8' (4.88m x 2.44m)	14' (4.27m)	900 (3,407)	700 (2,650)	4	50.2 (22.8)

Efficient filtration is essential for a quality swim experience. Who wants to swim in a dirty pool?

Intex's line of pumps and cartridges guarantee a cleaner pool with:

- Powerful pumps in several of our most popular pool sets
- Filter cartridges with thicker, heavier paper and more pleats
- Water inlet jets for enhanced water flow back into the pool

#28635 #28636

The results will be faster water circulation, improved filtration, and best of all – a superior swim experience!



- Easy installation just hook-up hoses and plug in
- Double insulated pump
- Air release valve for air trapped inside filter chamber
- Sediment flush valve at bottom of filter chamber (28635/28636/28633/28634)
 Auto timer for easier use (28635/28636/28633/28634), except 28636GS
- Conforms to UL/CSA standards (110-120V models)
- CE approved (220-240V models)
- TUV-GS approved (GS designation models)
- Shelf box



HYDRO AERATION TECHNOLOGY	Voltage	Easy Set [®] Pool Models	Frame Pool Models	Oval Frame Pool Models	Pump flow rate gal (L)/hr	System flow rate gal (L)/hr	Case Pack	Case Weight lb (kg)
28635EG	110-120V (W/GFCI)	18' (5.49m)	16'/18' (4.88m/5.49m)	20' x 12' (6.10m x 3.66m)	1,500 (5,678)	1,180 (4,466)	1	16.3 (7.4)
28636	220-240V	18' (5.49m)	16'/18' (4.88m/5.49m)	20' x 12' (6.10m x 3.66m)	1,500 (5,678)	1,180 (4,466)	1	17.5 (8.0)
28636GS	12V	18' (5.49m)	16'/18' (4.88m/5.49m)	20' x 12' (6.10m x 3.66m)	1,500 (5,678)	1,100 (4,164)	1	23.2 (10.6)
28633EG	110-120V (W/GFCI)	_	24' (7.32m)	_	2,500 (9,463)	1,900 (7,192)	1	23.1 (10.5)
28634	220-240V	_	24' (7.32m)	_	2,500 (9,463)	1,900 (7,192)	1	24.4 (11.1)
28634GS	220-240V (W/RCD)	_	24' (7.32m)	_	2,500 (9,463)	1,750 (6,624)	1	26.9 (12.2)

KRYSTAL CLEAR™ SAND FILTER PUMPS

Sand Filters are one of the most popular ways to keep pool water clean. Not only is it effective, it saves on cost and time since the sand needs replacement just once every five years – making the sand filter system one of the easiest to maintain. As an alternative, Intex Glass Filter Media (item# 29058) may also be used in place of conventional sand.









#28647 #28648

HYDRO AERATION TECHNOLOGY	Voltage	Ultra Frame™ Pool Models	Ultra Frame™ Rectangular Pool Models	Graphite Gray Panel™ Pool Models	Tank Size	hp	Glass Capacity lb (kg)	Sand Capacity lb (kg)	Pump flow rate gal (m³)/hr	System flow rate gal (m³)/hr	Case Pack	Case Weight lb (kg)
28643EG	110-120V (W/GFCI)	16' (4.88m)	18' x 9' (5.49m x 2.74m)	15'8" (4.78m)	10" (254mm)	0.25	18.5 (8.5)	26 (12)	1,200 (4.5)	1,050 (4.0)	1	28.6 (13.0)
28644	220-240V	16' (4.88m)	18' x 9' (5.49m x 2.74m)	15'8" (4.78m)	10" (254mm)	0.25	18.5 (8.5)	26 (12)	1,200 (4.5)	1,050 (4.0)	1	29.3 (13.3)
28644GS	220-240V (W/RCD)	16' (4.88m)	18' x 9' (5.49m x 2.74m)	15'8" (4.78m)	10" (254mm)	0.25	18.5 (8.5)	26 (12)	1,200 (4.5)	970 (3.7)	1	31.7 (14.4)
28645EG	110-120V (W/GFCI)	18' (5.49m)	24' x 12' (7.32m x 3.66m)	_	12" (305mm)	0.30	35 (16)	50 (23)	2,100 (7.9)	1,600 (6.0)	1	39.2 (17.8)
28646	220-240V	18' (5.49m)	24' x 12' (7.32m x 3.66m)	-	12" (305mm)	0.30	35 (16)	50 (23)	2,100 (7.9)	1,600 (6.0)	1	40.2 (18.3)
28646GS	220-240V (W/RCD)	18' (5.49m)	24' x 12' (7.32m x 3.66m)	-	12" (305mm)	0.30	35 (16)	50 (23)	2,100 (7.9)	1,250 (4.7)	1	41.7 (19.0)
28647EG	110-120V (W/GFCI)	_	32' x 16' (9.75m x 4.88m)	-	14" (360mm)	0.60	55 (25)	77 (35)	2,800 (10.5)	2,150 (8.0)	1	48.8 (22.2)
28648	220-240V	_	32' x 16' (9.75m x 4.88m)	-	14" (360mm)	0.60	55 (25)	77 (35)	2,800 (10.5)	2,150 (8.0)	1	51.0 (23.2)
28648GS	220-240V (W/RCD)	_	32' x 16' (9.75m x 4.88m)	-	14" (360mm)	0.60	55 (25)	77 (35)	2,800 (10.5)	1,900 (7.2)	1	53.1 (24.1)
28651EG	110-120V (W/GFCI)	-	-	-	16" (410mm)	0.75	85 (38)	120 (55)	3,000 (11.3)	2,450 (9.2)	1	52.4 (23.8)
28652	220-240V	_	-	-	16" (410mm)	0.75	85 (38)	120 (55)	3,200 (12.0)	2,450 (9.2)	1	54.6 (24.8)
28652GS	220-240V (W/RCD)	<u>–</u>	_	<u> </u>	16" (410mm)	0.75	85 (38)	120 (55)	3,200 (12.0)	2,200 (8.3)	1	56.6 (25.7)



Features	Benefits
6-function control	Enables pool owner to filter, backwash, rinse, recirculate, drain & close system
24-hour automatic timer	Automatic daily setting
0.75 horse power pump 0.60 horse power pump 0.30 horse power pump 0.25 horse power pump	Ideal for above ground pools
GFCI unit (110-120V version)	Safety shut-off; meets UL standard
Strainer basket	Easy-cleaning, prolongs life of sand



Krystal Clear[™] | **35**

28643	1,050 gph (4.0 m³/hr)
28644	1,050 gph (4.0 m³/hr)
28645	1,600 gph (6.0 m³/hr)
28646	1,600 gph (6.0 m³/hr)
28647	2,150 gph (8.0 m³/hr)
28648	2,150 gph (8.0 m³/hr)
28651	2,450 gph (9.2 m³/hr)
28652	2,450 gph (9.2 m³/hr)

Krystal Clear[™] | **37**

POOL SANITATION SYSTEMS

KRYSTAL CLEAR SALTWATER SYSTEM™

The ECO-friendly Poolwater Sanitizer

The Krystal Clear Saltwater System[™] combines a unique two-stage technology to sanitize pool water.

First, an undetectable level of natural swimmer-safe chlorine is produced when environmentally friendly natural salt is added to pool water and passes through a titanium electrolytic cell during the filtration process. The result is soft, fresh, clean water without the potential harsh side effects of packaged pool chemicals.

Second, with the E.C.O. (electrocatalytic oxidation) process, water molecules are split into highly powerful oxidants which destroy organic contaminants such as bacteria and algae. The combination of these powerful oxidants with natural chlorine results in the strongest and safest pool water sanitation.

This second process, unique to the Intex Saltwater System, provides consumers with an important benefit. The process of E.C.O. is so effective, the amount of natural chlorine needed and generated by the system is reduced by approximately 60%. Which means that your customers not only get the great benefits of a saltwater system, they enjoy it with much less chlorine than other saltwater systems generate!







KRYSTAL CLEAR SALTWATER SYSTEM™ WITH E.C.O. (ELECTROCATALYTIC OXIDATION)

MAX POOL SIZE: 7,000 GAL (26,500L)

Krystal Clear Saltwater System™ CG-28667

- 110-120V with GFCI
- Requires a filter pump with a flow rate between 700-3,000 aph (2,650-11,355L/hr)
- Chlorine output: 5 g/hr
- 24 hr. auto-clock cycle
- Shelf box

#28667EG

2 ea, 36.9 lb (16.8 kg)

#28668

Krystal Clear Saltwater System™ CG-28668

- Same as 28667 except 220-240V
- Shelf box
- 2 ea, 35.6 lb (16.2 kg)

Krystal Clear Saltwater System™ CG-28668GS

- Same as 28668 except 12V
- Shelf box
- 2 ea, 39.8 lb (18.1 kg)

MAX POOL SIZE: 15,000 GAL (56,800L)

#28669EG

Krystal Clear Saltwater System™ CG-28669

- 110-120V with GFCI
- Requires a filter pump with a flow rate between 700-3,000 gph (2,650-11,355L/hr)
- Chlorine output: 12 g/hr
- 24 hr. auto-clock cycle
- Shelf box
- 2 ea, 45.5 lb (20.7 kg)

#28670

Krystal Clear Saltwater System™ CG-28670

- Same as 28669 except 220-240V
- Shelf box
- 2 ea, 45.0 lb (20.5 kg)

Krystal Clear Saltwater System™ CG-28670GS

- Same as 28670 except 12V
- Shelf box
- 2 ea, 48.7 lb (22.1 kg)

KRYSTAL CLEAR™ OZONE AND SALTWATER SYSTEM

#28665 #28666

Professionals Know That The Ultimate Pool Sanitation Method Is Ozone.

KRYSTAL CLEAR™ OZONE

AND SALTWATER SYSTEM

Only Ozone provides virtually complete, instantaneous, odorless, all-natural sanitation of pool water. Ozone eliminates bacteria over 3,000 times faster than chlorine. And because it has up to 100 times the oxidizing power of chlorine, it cleans pool water without the chemical smell that swimmers often associate with chlorine.

Intex has brought this powerful technology together with the benefits of our saltwater system to provide your customers with the very best in above ground pool sanitation. By combining the incredible sanitizing strength of ozone with the great swimming comfort that saltwater systems provide, your customers can enjoy a truly wonderful pool ownership and great swimming experience for years.

A totally effective, odorless, effortless, all natural solution to maintaining crystal clear, soft, clean pool water... from Intex!



English/Spanish and multi-language international packaging available

MAX POOL SIZE: 15.000 GAL (56.800L) #28665EG

Krystal Clear Saltwater System™ CG-28665

- 110-120V with GFCI
- Requires a filter pump with a flow rate between 1,500-4,000 gph (5,678-15,140L/hr)
- Chlorine output: 11 g/hr
- Ozone output: 150 miligram/hr
- 24 hr. auto-clock cycle
- Shelf box 1 ea, 37.1 lb (16.9 kg)

Krystal Clear Saltwater System™ CG-28666

- Same as 28665 except 220-240V
- Shelf box

1 ea, 35.8 lb (16.3 kg)



Easy-to-Use **Control Panel**



Ozone Generator Replacement Indicator



Titanium Plates

Krystal Clear[™] | **39**

COMBINATION FILTRATION & SANITATION SYSTEMS

KRYSTAL CLEAR™ POOLWATER SYSTEM

Sand Filters are one of the most desirable methods to keep pool water clear and sparkling. Not only does the all-natural, inexpensive sand do an excellent job of filtering the water, it needs replacement only once every five years, making sand filter the easiest maintenance filtration option on the market. As an alternative, Intex Glass Filter Media (item# 29058) may also be used in place of conventional sand.

Saltwater systems with E.C.O. (electrocatalytic oxidation) are known for their ability to keep pool water clean and safe, while eliminating the harshness of traditional packaged chlorine.

Intex has combined these two excellent systems into one product, providing above ground pool owners with ONE low cost, low maintenance system that will keep pools clean, safe, and comfortable for swimmers. Both systems are controlled automatically with one 24-hour timer to make daily operation carefree!





KRYSTAL CLEAR™ CARTRIDGE FILTER PUMP & SALTWATER SYSTEM WITH E.C.O. (ELECTROCATALYTIC OXIDATION)

MAX POOL SIZE: 7,000 GAL (26,500L)

#28673EG

Krystal Clear™ Cartridge Filter Pump & Saltwater System CG-28673

- 110-120V with GFCI
- Same as 28667 with additional 1,200 gph (4,542L/hr) filter pump set
- System flow rate 1,050 gph (3,974L/hr)
- Chlorine output: 5 g/hr
- Shelf box

1 ea, 36.5 lb (16.6 kg)

2847/

Krystal Clear™ Cartridge Filter Pump & Saltwater System CG-28674

- Same as 28673 except 220-240V
- Shelf box

1 ea, 37.7 lb (17.1 kg)

HYDRO AERATION TECHNOLOGY	Ultra Frame™ Pool Models
28673EG	16' (4.88m)
28674	16' (4.88m)







English/Spanish and multi-language international packaging available

KRYSTAL CLEAR™ SAND FILTER PUMP & SALTWATER SYSTEMS WITH E.C.O. (ELECTROCATALYTIC OXIDATION)

MAX POOL SIZE: 8.500 GAL (32.200L)

42047EEC

Krystal Clear™ Sand Filter Pump & Saltwater System CG-28675

- 110-120V with GFCI
- 14" (360mm) tank diameter
- 0.3 hp motor
- Pump flow rate 1.600 gph (6.0 m³/hr)
- System flow rate 1,500 gph (5.7 m³/hr)
- 55 lb (25 kg) sand capacity or 40 lb (18 kg) glass filtration media capacity
- Chlorine output: 7 g/hr
- 2 pieces of 1½" (38mm) hoses
- 2-year warranty
- Shelf box 1 ea, 54.7 lb (24.9 kg)

#28676

Krystal Clear™ Sand Filter Pump & Saltwater System CG-28676

- Same as 28675 except 220-240V
- Shelf box

1 ea, 55.8 lb (25.4 kg)

 HYDRO AERATION TECHNOLOGY
 Ultra Frame™ Pool Models
 Ultra Frame™ Rectangular Pool Models

 28675EG
 18' (5.49m)
 24' x 12' (7.32m x 3.66m)

 28676
 18' (5.49m)
 24' x 12' (7.32m x 3.66m)

MAX POOL SIZE: 15.000 GAL (56.800L)

#28679EG

Krystal Clear™ Sand Filter Pump & Saltwater System CG-28679

- 110-120V with GFCI
- 16" (410mm) tank diameter
- 0.75 hp motor
- Pump flow rate 2.650 gph (10.0 m³/hr)
- System flow rate 2,150 gph (8.0 m³/hr)
- 100 lb (45 kg) sand capacity or 70 lb (32 kg) glass filtration media capacity
- Chlorine output: 11 a/hr
- 2 pieces of 1½" (38mm) hoses
- 2-year warranty
- Shelf box 1 ea, 63.7 lb (28.9 kg)


#28680

Krystal Clear™ Sand Filter Pump & Saltwater System CG-28680

- Same as 28679 except 220-240V
- Shelf box
- 1 ea, 64.5 lb (29.3 kg)



Pool Accessories | 41



SOLAR MAT

#28685 / E

- Eco-Friendly Solar technology that increases the temperature of the pool water by approximately 3° ~ 5°C (5° ~ 9°F) depending on weather condition
- Suitable for AGPs up to 8,000 gal (30,280L)
 Simple hook up, compatible with filter pump up to ½ hp or pump flow rate less than 2,000 gal/hr (7,570 L/hr)
- 1m² (11ft²) surface to absorb the sun's rays
- Easy to drain, easy to store
- Dimensions: 1.20m x 1.20m / 47" x 47" (flat, before fill)
- Constructed of heavy duty UV stabilized PVC
- Includes: 1¼" (32mm) hose attachment points
 - 1 adaptor A and B for 1½" (38mm) hose connection 0.5m (11/4"/32mm diameter) connecting hose Bypass valve
- Shelf box 3 ea, 19.4 lb (8.8 kg)





The Intex Solar Mat is an energy efficient way to capture the sun's rays to heat up your above ground swimming pool. Designed to work with a variety of Intex filter pumps, this heater is perfect for increasing your swimming session with warmer water, using environmentally friendly solar heating technology.

HEATER

#28684

- 220-240V with RCD
- Compatible with round Easy Set® or Metal Frame pools 15' (4.57m) diameter or smaller
- Easy hook-up and operation
- Water level sensor
- Easily connects to new or existing pool filter system
- Shelf box
- 4 ea, 32.0 lb (14.6 kg)



HEAT PUMP

#28614 **NEW**

- 220-240V with in line RCD
- Combined with a solar pool cover, increases pool water temperature by 5°C (9°F), prolonging your swimming season
- Intuitive and easy to use LCD control panel
- Corrosion resistant titanium heat exchanger
- Universal union kit included: 50 mm glue fitting and 38 mm collar nut hose connection
- Can be installed for both in-ground and above-ground pools
- Shelf box

1 ea, 152.0 lb (69.0 kg)



Heating Capacity:

Heat Output	8.5 kW (28,840 Btu) / hr
Power Consumption	1.5 kW (5,157 Btu) / hr
Coefficient of Performance (COP)	5.5

Heat Output	6.0 kW (20,358 Btu) / hr
Power Consumption	1.4 kW (4,750 Btu) / hr
Coefficient of Performance (COP)	4.2
General data	
Voltage	220-240 V / 50 Hz

220-240 V / 50 Hz Rated current 7 A Advised fuse 15 A Recommended pool water capacity 10 - 22 m³ 2.5 m³/hr Recommended water flow Class of protection Titanium in PVC reservoir Heat exchanger Compressor / refrigerant type Rotary / R410a 50 mm Inlet/outlet fitting size 52 dB(A) Noise level at 1 m

* With solar pool cover

Disclaimer-Refer to the product specifications for ambient/ water temperature parameters for operation.

> The Intex swimming pool heat pump utilizes an innovative heat exchange system that efficiently increases the temperature of your pool water.

42 | Pool Accessories Pool Accessories | 43

SURFACE SKIMMER



Deluxe Wall Mount Surface Skimmer

- Attaches to filter pump for automatic
- Requires an Intex filter pump with a minimum flow rate of 800 gph (3,028L/hr)
- Easily mounts to Easy Set® or metal frame pool sidewalls with adjustable bracket
- Helps catch leaves and other debris before they sink to the bottom of the pool
- Durable polypropylene plastic is not affected by pool chemicals
- Strainer basket pulls out for easy cleaning
- Shelf box 4 ea, 18.7 lb (8.5 kg)

POOL CADDY

#59691 / E

- Organizes and easily stores pool accessories, inflatable floats, beach balls & small tovs
- Mesh storage pouch allows pool toys to air-dry
- Conveniently hangs on the side of fences & gates
- Set up size: 59" x 13" x 28" (1.50m x 33cm x 71cm) 12 ea, 18.3 lb (8.3 kg)





#29039 / E Floats upright 12 ea, 2.2 lb (1.0 kg)



POOL THERMOMETER

#29039

AUTO POOL CLEANER



#28001 / E

- Automatic powerful pool cleaner
- Automatically vacuums the entire pool floor
- Effectively and hassle-free
- Requires a filter pump with a flow rate between 1,500-3,500 gph (5,678-13,248L/hr)
- Attaches to the inlet connector in
- the pool with a 24'7" (7.50m) hose For Intex above ground pools with 1½" (38 mm) hose fittings only
- Not suitable for in-ground pools
- Shelf box
- 1 ea, 18.3 lb (8.3 kg)

POOL FOOT BATH

#29080 / E

- Reduces amount of debris & dirt entering your pool
- Easily connects to ladders to rinse off feet before entering pool
- Anti-slip bottom designed for safety
- Perfectly fits all Intex ladders
- Size 22" x 18" x 3.5" (56cm x 46cm x 9cm)
- Water Capacity: 3 gal (11.5L) 12 ea, 16.1 lb (7.3 kg)






FILTER CARTRIDGES

- Easy to clean dacron filter material
- Shrink wrapped with litho label

Replace Filter Cartridge Every Two Weeks





29007 / E	Н	28601 / 28602	12	2.8 (1.3)
29000 / E	Α	28603 / 28604 / 28637 / 28638 / 28635 / 28636 / 28673 / 28674	6	3.0 (1.4)
29002 / E	Α	28603 / 28604 / 28637 / 28638 / 28635 / 28636 / 28673 / 28674	6	5.6 (2.6)
29003 / E	Α	28603 / 28604 / 28637 / 28638 / 28635 / 28636 / 28673 / 28674	6	7.6 (3.5)
29005 / E	В	28633 / 28634	6	7.4 (3.4)



#29000 / E Filter Cartridge Pack



Filter Cartridge Twin Pack



#29003 / E Filter Cartridge Tri-Pack



Filter cartridge displays serve as an excellent POP to merchandise your cartridges in store!

CARTRIDGE CLEANER

#29082 / E

Multi-Functional Cartridge Cleaner

- Designed to easily clean filter cartridges Ridges on nozzle jets separate pleats for
- optimum cleaning • Easily connects to all standard garden hoses
- Rear-trigger shutoff 6 ea, 3.8 lb (1.7 kg)



44 | Pool Accessories

POOL COVERS

- Rope ties
- Drain holes to prevent water accumulation Shelf box

					Case Weight lb (kg)
28038 / E	Rectangular Pool Cover	118" x 79" (3.00m x 2.00m)	8" (20cm)	6 ea	28.4 (12.9)
28037 / E	Rectangular Pool Cover	153" x 72½" (3.89m x 1.84m)	8" (20cm)	6 ea	33.7 (15.3)
28039 / E	Rectangular Pool Cover	181" x 89" (4.60m x 2.26m)	8" (20cm)	6 ea	45.5 (20.7)

	Туре	Size	Overhang	Case Pack	Case Weight lb (kg)
28020 / E	Easy Set® Pool Cover	8' (2.44m)	12" (30cm)	6 ea	21.3 (9.7)
28021 / E	Easy Set® Pool Cover	10' (3.05m)	12" (30cm)	6 ea	31.2 (14.2)
28022 / E	Easy Set® Pool Cover	12' (3.66m)	12" (30cm)	6 ea	42.8 (19.5)
28026 / E NEW	Easy Set® Pool Cover	13' (3.96m)	12" (30cm)	4 ea	33.8 (15.4)
28023 / E	Easy Set [®] Pool Cover	15' (4.57m)	12" (30cm)	4 ea	39.8 (18.1)

	Туре	Size	Overhang	Case Pack	Case Weight lb (kg)
28030 / E	Round Pool Cover	10' (3.05m)	10" (25cm)	6 ea	34.3 (15.6)
28031 / E	Round Pool Cover	12' (3.66m)	10" (25cm)	6 ea	45.7 (20.8)
28032 / E	Round Pool Cover	15' (4.57m)	10" (25cm)	4 ea	45.0 (20.5)

DELUXE POOL COVERS

- UV-resistant polyethylene material Rope ties
- Drain holes to prevent water accumulation Shelf box

					Case Weight lb (kg)
28040 / E	Deluxe Pool Cover	16' (4.88m)	8" (20cm)	4 ea	33.4 (15.2)
28041 / E	Deluxe Pool Cover	18' (5.49m)	8" (20cm)	3 ea	30.2 (13.7)









SOLAR POOL COVERS







Pool Accessories | 45

- Helps keep pool water warmer
- Easy to use
- Available in 8 sizes
- Economical
- Carry bag

29020 / E	Solar Cover	8' (2.44m) Easy Set°	81" (2.06m)	120 micron (110g/m²)	3 ea	4.1 (1.9)
29021 / E	Solar Cover	10' (3.05m) Easy Set" & frame pools	114" (2.90m)	120 micron (110g/m²)	3 ea	7.3 (3.3)
29022 / E	Solar Cover	12' (3.66m) Easy Set" & frame pools	137" (3.48m)	120 micron (110g/m²)	2 ea	6.8 (3.1)
29023 / E	Solar Cover	15' (4.57m) Easy Set [®] & frame pools	176" (4.48m)	160 micron (150g/m²)	2 ea	14.2 (6.5)
29024 / E	Solar Cover	16' (4.88m) Easy Set" & frame pools	185" (4.70m)	160 micron (150g/m²)	2 ea	16.0 (7.3)
29025 / E	Solar Cover	18' (5.49m) Easy Set" & frame pools	212" (5.38m)	160 micron (150g/m²)	1 ea	10.3 (4.7)
29026 / E	Solar Cover	18' x 9' (5.49 x 2.74m) Rectangular frame pools	212" x 100" (5.38 x 2.53m)	160 micron (150g/m²)	1 ea	6.8 (3.1)
29027 / E	Solar Cover	24' x 12' (7.32 x 3.66m) Rectangular frame pools	282" x 136" (7.16 x 3.46m)	160 micron (150g/m²)	1 ea	11.2 (5.1)



international packaging

available

POOL GROUND CLOTH

#28048 / E

- Durable material
- Provides added protection for pool bottom
- Fits 8'/10'/12'/15' (2.44/3.05/3.66/4.57m) Easy Set® and frame pools
- 15½ (4.72m) square
- Shelf box

2 ea, 9.0 lb (4.1 kg)



FLOOR PROTECTOR

#29081 / E Interlocking Padded Floor Protector

- Provides added protection and cushion around pool & play area
- Made with durable polyethylene material
- Easily stores and transports
- Sold in packs of 8 pieces, 20 ft² (1.9 m²) of interlocking tiles
- Piece Size: 20" x 20" x 3/8" (50cm x 50cm x 1cm) 6 ea, 23.9 lb (10.9 kg)





46 | Pool Accessories Pool Accessories | 47

POOL MAINTENANCE KIT

#28002 / E

- Includes 94" (2.39m) telescoping aluminum shaft for use with 16' (4.88m) and below pools
- Interchangeable vacuum and skimmer heads
- Shelf box
- 4 ea, 14.0 lb (6.4 kg)












DELUXE POOL MAINTENANCE KIT

#28003 / E

- Includes 110" (2.79m) telescoping aluminum shaft for use with 18' (5.49m) diameter pools and above
- Requires an Intex filter pump with a minimum flow rate of 800 gph (3,028L/hr)
- Vacuum sucks debris off the pool floor and through the filter
- Attaches to the outlet connector in the pool with a 24' 7" (7.50m) hose
- Durable and deep mesh skimmer net
- Shelf box
- 3 ea, 24.8 lb (11.3 kg)





POOL LADDERS

- Coated steel frame
- Hi-impact plastic steps
- Shelf box

U.S. Patent #6,755,281



English/Spanish and multi-language international packaging available











These pool ladders come with easily removable steps. When the pool is not in use, they can be quickly detached and removed from the pool area. Replacing them is simple and quick. Simply set the steps in the base, then snap and lock them into place. Available in three sizes, designed for 36"-42" (91cm-1.07m), 48" (1.22m) and 52" (1.32m) pools.







#28073



							Case Weight lb (kg)
28056 / E	•					3	55.2 (25.1)
28057 / E		•				3	59.5 (27.0)
28058 / E			•			2	46.2 (21.0)
28059 / E				•		2	52.9 (24.0)
28072	•				•	2	49.3 (22.4)
28073			•		•	2	58.1 (26.4)
28074				•	•	2	64.7 (29.4)

48 | Pool Accessories

POOL CANOPY

#28050 / E

- Fits round Intex metal frame and Ultra Frame™ pools from 12'-18' (3.66m-5.49m)
- Canopy constructed with durable Dacron woven material
- Fiberglass ribs create a strong internal frame
- Installation and removal are quick and easy: add the shade on hot days or remove on cooler days
- Large vented window provides for a cooling airflow
- Four attachment points for a secure connection to the frame pool structure
- Half-dome design casts shade to a large area of the pool
- Light weight for ease of installation, removal and storage
- Will withstand winds up to 19 km/h (12 miles/hour)
 3 ea, 29.9 lb (13.6 kg)







MULTI-COLOR LED POOL SPRAYER


8089 / F

Make your pool a beautiful oasis with this multi-color LED pool sprayer. Enjoy the light show as your family swims into the night with the multi-colored beams shining through a water cascade

- Lights in 4 bright colors: White, Red, Blue, and Green
- Built-in hydroelectric generator powers LED lighting (no batteries or electrical connection required)
- Fits all round and rectangular Prism Frame and Ultra Frame pools (not suitable for Easy Set, Oval, and Graphite Gray Panel™ pools)
- Pump flow rate required: 1,000-3,000 gph (3,785-11,355L/hr)
- Includes one adaptor A to fit all Intex pool fittings: 1¼" (32mm) or 1½" (38mm) hoses 4 ea, 18.2 lb (8.3 kg)







TOWEL RACK

#28092 / E

- Includes built-in cup holder that can hold up to 2 standard size beverages
- Holds towels conveniently close to the pool for an easy reach
- Adjustable height from 33½" (85cm) to 50" (1.27m)
- Sleek design and neutral color, perfect for any outdoor space
- Dimensions: 23½" L x 23½" W x 50" H (60cm x 60cm x 1.27m)
 2 ea, 20.2 lb (9.2 kg)







RECHARGEABLE HANDHELD VACUUM

#28620 / E

- Keep pool water clean by vacuuming out dirt and debris
- Strong built-in Ni-MH rechargeable batteries
 (50min per charge) for powerful suction capability
- Suitable for use with all PureSpas and above ground pools up to 18' diameter
- 94" (2.39m) lightweight telescoping aluminum pole
- Shaft adapter to fit longer/wider telescoping aluminum shafts
- Two interchangeable brush heads
- Automatic shut-off feature when vacuum is not submerged in water
- IPX8 waterproof switch for added protection against water submersion
- USB cable included for convenient recharging (plug not included)
 4 ea, 29.0 lb (13.2 kg)







50 | Pool Accessories

Pool Accessories | 51

CHEMICAL DISPENSERS

#29040NP / EP 5" (12.7cm) FLOATING CHEMICAL DISPENSER

- Holds up to 1" (2.5cm) chlorine or bromine tablets
- Made of durable non-corrosive polypropylene material
- Adjustable control ring to control the release of chemical
- Twist-lock cap
- Suitable for Intex pools up to 12' (3.66m) and PureSpa™
- Tablets not included 24 ea, 5.5 lb (2.5 kg)



#29041NP / EP 7" (17.8cm) FLOATING CHEMICAL DISPENSER

- Holds up to 3" (7.6cm) chlorine or bromine tablets
- Made of durable non-corrosive polypropylene material
- Adjustable control ring to control the release of chemical
- Twist-lock cap
- Suitable for all Intex pools
- Tablets not included 12 ea, 6.2 lb (2.8 kg)



TELESCOPING POLES

#29054 / E 94" (2.39m) Telescoping Aluminum Shaft

- Ideal for attaching accessories to clean pools
- 94" (2.39m) lightweight telescoping aluminum shaft
- 1½6" (26.2mm) inner diameter 24 ea, 30.7 lb (13.9 kg)

#29055 / E 110" (2.79m) Telescoping Aluminum Shaft

- Ideal for attaching accessories to clean pools
- 110" (2.79m) lightweight telescoping aluminum shaft
- 1³/₁₆" (29.8mm) inner diameter 24 ea, 37.9 lb (17.2 kg)



CLEANING KITS

#29056 / E Basic Cleaning Kit

- Includes leaf skimmer, wall brush and vacuum head
- Vacuum head with reusable debris bag, requires connection with garden hose for usage
- Durable mesh skimmer net
- Wall brush can quickly remove algae and grime from pool walls or pool floor
- Compatible with 11/16" (26.2mm) inner diameter lightweight telescoping aluminum shaft (item# 29054, not included) 6 ea, 11.2 lb (5.1 kg)



#29057 / E Deluxe Cleaning Kit

- Includes leaf rake, curved wall brush and vacuum head
- Vacuum sucks debris off the pool floor and through the filter
- Durable and deep mesh skimmer net
- Curved wall brush can quickly remove algae and grime from pool walls or pool floor
- Compatible with 13/16" (29.8mm) inner diameter lightweight telescoping aluminum shaft (item# 29055, not included)



CLEANING ACCESSORIES

#29050 / E Leaf Skimmer

- Remove debris off pool water surface
- Improved design for easier debris collection
- Durable mesh skimmer net
- Compatible with 1½6" (26.2mm) inner diameter telescoping aluminum shaft (item# 29054, not included) 12 ea, 6.4 lb (2.9 kg)



#29051 / E Leaf Rake

- Scoop debris from pool floor
- Deep and durable mesh skimmer net
- Compatible with 1³/₁₆" (29.8mm) inner diameter telescoping aluminum shaft (item# 29055, not included) 12 ea, 7.7 lb (3.5 kg)



#29052 / E

10" (254mm) Wall Brush

- Straight standard brush for pool cleaning and maintenance
- Quickly remove algae and grime from pool walls or pool floor
- Compatible with 1½6" (26.2mm) inner diameter telescoping aluminum shaft (item# 29054, not included) 12 ea, 4.5 lb (2.0 kg)



#29053 / E

16" (406mm) Curved Wall Brush

- Curved brush ideal for pool cleaning and maintenance
- Quickly remove algae and grime from pool walls or pool floor
- Compatible with 1³/₁₆" (29.8mm) inner diameter telescoping aluminum shaft (item# 29055, not included) 12 ea, 6.7 lb (3.0 kg)



ACCESSORY HOSES

#29059 / E Accessory Hose 11/4" (32mm)

 Suitable for Intex filter pumps and saltwater systems that use 1¼" (32mm) hoses

#29059

 59" (1.50m) length hose 9 ea, 5.1 lb (2.3 kg)



#29060 / E

- Accessory Hose 1½" (38mm) Suitable for Intex filter pumps and saltwater systems that use 1½" (38mm) hoses
- 59" (1.50m) length hose 8 ea, 10.8 lb (4.9 kg)

 Lightweight and flexible Removable end-fittings for easy cleaning and assembly

#29083 / E

• 25' (7.60m) length

Deluxe Vacuum Hose

 Measures 1½" (38mm) in diameter 6 ea, 22.7 lb (10.3 kg)



FILTRATION MEDIA

#29058 / E Glass Filtration Media

Sand Filtration is one of the most commonly used methods of cleaning pools. But Intex's finely crushed Glass Filtration Media offers a better cleaning solution than sand.



- Cleans pool water more effectively Lasts 80% longer between
- replacements Requires 50% less backwashing
- Needs 20% less water to backwash
- For use in all Sand Filtration systems • Particle size: 0.4 – 0.8mm
- 55 lb (25 kg) bag 36 ea, 2,076.8 lb (944.0 kg)





#29060 #29083