



ABOUT US


The INTEX family of companies is dedicated to developing and manufacturing the highest quality products that not only provide the best value in price, but are innovative, fun and exciting. Backed by excellent Customer Service, INTEX also provides first-rate after sales support. The 100+ independently owned and locally operated companies that make up the INTEX Family, all embrace this commitment to quality, service and price and are committed to working together to ensure the satisfaction of the families and individuals in countries across the globe who enjoy these products. This has become the hallmark of INTEX around the world.

As a true industry leader, INTEX boasts state of the art factories, trained and motivated people, products that meet rigorous testing requirements, and a Customer Service organization that will go extra lengths to ensure our customers are satisfied and happy with their purchases.

2024

INTEX is committed to delivering top quality products at a great value with the backing of a responsive Customer Service organization. Our above ground pool line begins with our world famous Easy Set® and Metal Frame pools that are great for families purchasing their first pool, to our upscale Prism Frame™ pools that are an attractive step up, to our deluxe Ultra XTR® Frame pools that are beautiful, incredibly strong and large enough for the whole neighborhood to swim in! And no pool is complete without accessories. That's why INTEX provides a full line, including sand filters, saltwater systems, filter pumps, cartridges and much more that will extend your customers' swimming season and keep them coming back for more. Ask your INTEX representative for any of our product catalogs – we are confident that you will agree that INTEX's product line-up is unmatched in meeting your needs.













It's all in the bubbles ""

INTEX'S PATENTED HYDRO AERATION™
TECHNOLOGY IMPROVES WATER CIRCULATION,
CLARITY AND FRESHNESS IN THOUSANDS OF
ABOVE GROUND POOLS.

HYDRO AERATION™ TECHNOLOGY





clusters that can be filtered more effectively.

IMPROVED CLARITY

Aeration removes minerals like manganese and iron through oxidation for ultimate water clarity.



INCREASED FRESHNESS


More negative ions are generated by activating air bubbles, which improves overall air quality around the pool.

HYDRO

AERATION

TECHNOLOGY


INTEX's patented Hydro Aeration[™] Technology is precision engineered to improve filtration, clarity and freshness in thousands of above ground pools. This revolutionary and innovative feature has been incorporated into all our cartridge filter pumps, sand filter pumps, and combination filtration systems.



MORE EFFICIENTLY



AERATION REMOVES MINERALS
THROUGH OXIDATION FOR ULTIMATE
WATER CLARITY



SIAIN Pool Series

PUNCTURE-RESISTANT

3-PLY MATERIAL



SMALL FRAME™ POOLS



MINI FRAME POOL

Kids will enjoy splashing and playing in the INTEX Mini Frame™ Pool. This fun beginner frame pool is easy to assemble and sturdy, and is the perfect size and depth for young children. Available in bubblegum pink or aqua blue colors.







		\	(3)
SPECIFICATIONS	ITEM#	CASE PACK	CASE WEIGHT
4' x 4' x 12" (1.22m x 1.22m x 30cm) APPROXIMATE SET-UP SIZE	57172NP/EP ●	3 ea 1box	28.5 lb (13.0 kg)
WATER CAPACITY (79%): 90 GAL (342L) READY FOR WATER IN 10 MINUTES	57173NP/EP	3 ea 1box	28.5 lb (13.0 kg)



English/Spanish and multi-language international packaging available

RECTANGULAR FRAME POOLS

INTEX's range of Rectangular Frame pools are the perfect starter pools for smaller spaces and families. Supported by strong, durable steel frames and laminated sidewalls, these pools are sturdy and will stay firmly in place. Easy to assemble, these pools are ready for water in just 30 minutes. Added features include a convenient drain plug and connection points for optional filter pumps.

Make a splash and enjoy your backyard summer retreat!















M	

/lb/kg\	

			V	لد ها	4	<u>/lb/kg\</u>
	SPECIFICATIONS	ITEM#	VOLTAGE	FILTER PUMP	CASE PACK	CASE WEIGHT
	7'25%" x 4'11" x 235%"	NEW 28266NP	-	-		33.4 lb (15.2 kg)
	(2.20m x 1.50m x 60cm)	NEW 28266EH ●	-	-	1 ea 1box	35.4 lb (16.1 kg)
	APPROXIMATE SET-UP SIZE WATER CAPACITY (90%): 439 GAL (1,662L)	28270NP	-	-	T ea TDOX	33.4 lb (15.2 kg)
	READY FOR WATER IN 30 MINUTES	28270EH	-	-		35.4 lb (16.1 kg)
	8'6½" x 5'3" x 25 ⁵ / ₈ " (2.60m x 1.60m x 65cm) APPROXIMATE SET-UP SIZE	28271NP	-	-	1 ea 1box	38.3 lb (17.4 kg)
	WATER CAPACITY (90%): 603 GAL (2,282L) READY FOR WATER IN 30 MINUTES	28271EH	-	-		40.0 lb (18.2 kg)
	9'10" x 6'6¾" x 29½" (3.00m x 2.00m x 75cm) APPROXIMATE SET-UP SIZE	28272NP	-	-	1 ea 1box	45.1 lb (20.5 kg)
	WATER CAPACITY (90%): 1,013 GAL (3,834L) READY FOR WATER IN 30 MINUTES	28272EH	-	-		47.1 lb (21.4 kg)
	14'9¼" x 7'25%" x 33" (4.50m x 2.20m x 84cm) APPROXIMATE SET-UP SIZE	IMPROVED 28273NP	-	-	1 ea 1box	80.1 lb (36.4 kg)
	WATER CAPACITY (90%): 1,883 GAL (7,127L) READY FOR WATER IN 30 MINUTES	MPROVED 28273EH	-	-		82.1 lb (37.3 kg)
	14'9¼" x 7'25/8" x 33"	IMPROVED 28279	110-120V	530 gal (2,006L)		86.0 lb (39.1 kg)
	(4.50m x 2.20m x 84cm)	MPROVED 28279EH	110-120V (W/GFCI)	530 gal (2,006L)	1 ea 1box	87.3 lb (39.7 kg)
APPRO	APPROXIMATE SET-UP SIZE WATER CAPACITY (90%): 1,883 GAL (7,127L)	MPROVED 28274NP	220-240V	530 gal (2,006L)	i ea idox	87.3 lb (39.7 kg)
	READY FOR WATER IN 30 MINUTES	IMPROVED 28274GN	12V	600 gal (2,271L)		89.3 lb (40.6 kg)
				9 ()		,



EASY SET® POOLS



6' x 20" EASY SET® POOL

Are the kids ready for their first big pool? This perfectly sized pool is super-easy for parents to set up, and just the right size for younger kids to enjoy their first big person pool!

			(lb/kg)
SPECIFICATIONS	ITEM#	CASE PACK	CASE WEIGHT
6' x 20" (1.83m x 51cm)	28101NP	2 ea 1box	15.2 lb (6.9 kg)
APPROXIMATE SET-UP SIZE WATER CAPACITY (80%): 232 GAL (880L) READY FOR WATER IN 10 MINUTES	28101EH	2 ea 1box	19.1 lb (8.7 kg)



English/Spanish and multi-language international packaging available

JOLLY WHALE EASY SET® POOL

This pool is the perfect way to bring fun and excitement to your backyard this summer. Simply spread out on level ground, inflate the top ring, fill the pool with water, and enjoy the fun this Jolly Whale Easy Set® pool brings!





16.5 lb (7.5 kg) 6' x 20"

 $(1.83 \text{m} \times 51 \text{cm})$ APPROXIMATE SET-UP SIZE

SPECIFICATIONS

WATER CAPACITY (80%): 232 GAL (880L) READY FOR WATER IN 10 MINUTES

NEW 26102EH

2 ea 1box

21.0 lb (9.6 kg)









EASY SET® POOLS

Easy Set® Pools: $^{Ages}_{6+}$













		5			(lb/kg)
SPECIFICATIONS	ITEM#	VOLTAGE	FILTER PUMP	CASE PACK	CASE WEIGHT
	28106NP	-	-	1 ea 1box	11.6 lb (5.3 kg)
8' x 24"	28106EH	-	-	1 ea 1box	13.5 lb (6.2 kg)
(2.44m x 61cm) APPROXIMATE SET-UP SIZE WATER CAPACITY (80%):	28107EH	110-120V (W/GFCI)	330 gal (1,250L)	1 ea 1box	18.4 lb (8.4 kg)
513 GAL (1,942L) READY FOR WATER IN 10 MINUTES	28108NP	220-240V	330 gal (1,250L)	1 ea 1box	17.1 lb (7.8 kg)
	28108GN	12V	330 gal (1,250L)	1 ea 1box	17.6 lb (8.0 kg)
	28116NP	_	-	1 ea 1box	16.9 lb (7.7 kg)
10' x 24" (3.05m x 61cm)	28116EH	-	-	1 ea 1box	18.9 lb (8.6 kg)
APPROXIMATE SET-UP SIZE WATER CAPACITY (80%):	28117EH	110-120V (W/GFCI)	330 gal (1,250L)	1 ea 1box	23.5 lb (10.7 kg)
813 GAL (3,077L) READY FOR WATER IN 10 MINUTES	28118NP	220-240V	330 gal (1,250L)	1 ea 1box	22.7 lb (10.3 kg)
	28118GN	12V	330 gal (1,250L)	1 ea 1box	23.1 lb (10.5 kg)
	28120NP	-	-	1 ea 1box	18.0 lb (8.2 kg)
10' x 30" (3.05m x 76cm)	28120EH	-	-	1 ea 1box	20.0 lb (9.1 kg)
APPROXIMATE SET-UP SIZE WATER CAPACITY (80%):	28121EH	110-120V (W/GFCI)	330 gal (1,250L)	1 ea 1box	24.6 lb (11.2 kg)
1,018 GAL (3,853L) READY FOR WATER IN 10 MINUTES	28122NP	220-240V	330 gal (1,250L)	1 ea 1box	23.7 lb (10.8 kg)
	28122GN	12V	330 gal (1,250L)	1 ea 1box	24.2 lb (11.0 kg)
	28130NP	-	-	1 ea 1box	24.9 lb (11.3 kg)
12' x 30" (3.66m x 76cm)	28130EH	-	-	1 ea 1box	26.6 lb (12.1 kg)
APPROXIMATE SET-UP SIZE WATER CAPACITY (80%):	28131EH	110-120V (W/GFCI)	530 gal (2,006L)	1 ea 1box	32.8 lb (14.9 kg)
1,485 GAL (5,621L) READY FOR WATER IN 10 MINUTES	28132NP	220-240V	530 gal (2,006L)	1 ea 1box	32.6 lb (14.8 kg)
	28132GN	12V	600 gal (2,271L)	1 ea 1box	33.9 lb (15.4 kg)

EASY SET® POOLS



English/Spanish and multi-language international packaging available

		ν	(4_1)	\downarrow	3)
SPECIFICATIONS	ITEM#	VOLTAGE	FILTER PUMP	CASE PACK	CASE WEIGHT
	28143NP	-	-	1 ea 1box	31.5 lb (14.3 kg)
13' x 33"	28143EH	-	-	1 ea 1box	33.4 lb (15.2 kg)
(3.96m x 84cm) APPROXIMATE SET-UP SIZE WATER CAPACITY (80%): 1,926 GAL (7,290L)	28141EH	110-120V (W/GFCI)	530 gal (2,006L)	1 ea 1box	39.6 lb (18.0 kg)
READY FOR WATER IN 10 MINUTES	28142NP	220-240V	530 gal (2,006L)	1 ea 1box	39.2 lb (17.8 kg)
	28142GN	12V	600 gal (2,271L)	1 ea 1box	40.5 lb (18.4 kg)
15' x 33" (4.57m x 84cm)	28157EH	110-120V (W/GFCI)	530 gal (2,006L)	1 ea 1box	48.6 lb (22.1 kg)
APPROXIMATE SET-UP SIZE WATER CAPACITY (80%):	28158NP	220-240V	530 gal (2,006L)	1 ea 1box	49.5 lb (22.5 kg)
2,587 GAL (9,792L) READY FOR WATER IN 15 MINUTES	28158GN	12V	600 gal (2,271L)	1 ea 1box	49.5 lb (22.5 kg)

		\$		風風	型/人	OI OI	775		(lb/kg)
SPECIFICATIONS	ITEM#	VOLTAGE	FILTER PUMP	LADDER	SAFETY LADDER	GROUND CLOTH	POOL COVER	CASE PACK	CASE WEIGHT
15' x 42" (4.57m x 1.07m)	26165EH	110-120V (W/GFCI)	1,000 gal (3,785L)	\checkmark	-	✓	\checkmark	1 ea 1box	90.2 lb (41.0 kg)
APPROXIMATE SET-UP SIZE WATER CAPACITY (80%):	26166NP	220-240V	1,000 gal (3,785L)	-	\checkmark	\checkmark	\checkmark	1 ea 1box	95.5 lb (43.4 kg)
3,284 GAL (12,430L) READY FOR WATER IN 15 MINUTES	26166GN	12V	900 gal (3,407L)	-	\checkmark	\checkmark	\checkmark	1 ea 1box	98.1 lb (44.6 kg)
15' x 48"	26167EH	110-120V (W/GFCI)	1,000 gal (3,785L)	✓	-	✓	✓	1 ea 1box	96.6 lb (43.9 kg)
(4.57m x 1.22m) APPROXIMATE SET-UP SIZE WATER CAPACITY (80%):	26168NP	220-240V	1,000 gal (3,785L)	-	\checkmark	\checkmark	\checkmark	1 ea 1box	103.2 lb (46.9 kg)
3,736 GAL (14,141L) READY FOR WATER IN 15 MINUTES	26168GN	12V	900 gal (3,407L)	-	\checkmark	\checkmark	\checkmark	1 ea 1box	105.4 lb (47.9 kg)
18' x 48" (5.49m x 1.22m) APPROXIMATE SET-UP SIZE WATER CAPACITY (80%): 5,455 GAL (20,647L) READY FOR WATER IN 30 MINUTES	26175EH	110-120V (W/GFCI)	1,500 gal (5,678L)	✓	-	✓	✓	1 ea 1box	133.3 lb (60.6 kg)

METAL FRAME™ POOLS



CANOPY METAL FRAME™ POOL

Keep your little ones cool and protected from the sun with the new Canopy Metal Frame[™] pool. The UPF 50+ shaded top canopy provides resistance to strong UV rays to keep your child safe and comfortable. The adjustable sprayer provides a refreshing and cooling mist to keep your kids comfortable and entertained all summer long.

	\geq
N	



		•	
SPECIFICATIONS	ITEM#	CASE PACK	CASE WEIGHT
6' x 15" (1.83m x 38cm)	NEW 28209NP	1 ea 1box	19.4 lb (8.8 kg)
APPROXIMATE SET-UP SIZE WATER CAPACITY (80%): 185 GAL (700L) READY FOR WATER IN 10 MINUTES	NEW 28209EP	1 ea 1box	19.4 lb (8.8 kg)



Easy-to-install canopy



Built-in sprayer keeps kids cool

BEACHSIDE METAL FRAME™ POOL

The ocean is now yours to explore with our Beachside Metal Frame™ Pool. With captivating photo-realistic ocean print on the sidewalls and floor, this pool is supported by strong and durable steel frames that are engineered to last. The new innovative composite T-Joint design makes assembly quick and easy so you can have more time to enjoy the pool.

		\mathcal{V}	لمالما		(lb/kg)
SPECIFICATIONS	ITEM#	VOLTAGE	FILTER PUMP	CASE PACK	CASE WEIGHT
	28206NP	-	-	1 ea 1box	38.3 lb (17.4 kg)
10' x 30"	28206EH	-	-	1 ea 1box	40.0 lb (18.2 kg)
(3.05m x 76cm)	28207	110-120V	330 gal (1,250L)	1 ea 1box	42.5 lb (19.3 kg)
WATER CAPACITY (90%): 1,185 GAL (4,485L) READY FOR WATER IN 30	28207EH	110-120V (W/GFCI)	330 gal (1,250L)	1 ea 1box	44.7 lb (20.3 kg)
MINUTES	28208NP	220-240V	330 gal (1,250L)	1 ea 1box	43.3 lb (19.7 kg)
	28208GN	12V	330 gal (1,250L)	1 ea 1box	44.0 lb (20.0 kg)







English/Spanish and multi-language international packaging available

INNOVATIVE T-JOINT



PRECISION ENGINEERED

- No more pins to try to align and insert simply push all the pipes into the Composite T-Joints for a snug fit

SIMPLIFIED ASSEMBLY

- Composite T-Joint creates a water-tight seal with the pipe preventing internal rust from forming
- Composite T-Joint won't damage metal coating during pool use – preserving exterior rust protection

Composite T-Joints are engineered for high strength and infused with UV inhibitor to ensure weather resistance and long service life



CASE PACK CASE WEIGHT

METAL FRAME™ POOLS



COOLING OFF HAS NEVER BEEN EASIER

Our Metal Frame™ pools are perfect for beating the heat all summer long. These pools feature strong and durable steel frames that are built to last. SUPER-TOUGH™ laminated sidewalls are reinforced with an all-around band to keep frame legs firmly in place. With their sturdy construction and easy setup, these pools are the perfect addition to any backyard.



30 MINUTES

PUNCTURE-RESISTANT



				\$			(lb/kg)
SPECIFICATIONS		ITEM#		VOLTAGE	FILTER PUMP	CASE PACK	CASE WEIGHT
8' x 20" (2.44m x 51cm) APPROXIMATE SET-UP SIZE		28205NP	•	-	-	1 ea 1box	20.4 lb (9.3 kg)
WATER CAPACITY (80%): 483 GAL (1,828L) READY FOR WATER IN 30 MINUTES		28205EH	•	-	-	1 ea 1box	22.0 lb (10.0 kg)
	NEW	28290NP		-	-	1 ea 1box	25.5 lb (11.6 kg)
0 × 30	NEW	28290EH		-	-	1 ea 1box	27.3 lb (12.4 kg)
(2.44m x 76cm) APPROXIMATE SET-UP SIZE	NEW	28291		110-120V	330 gal (1,250L)	1 ea 1box	29.7 lb (13.5 kg)
751 GAL (2,843L)	NEW	28291EH		110-120V (W/GFCI)	330 gal (1,250L)	1 ea 1box	31.7 lb (14.4 kg)
READY FOR WATER IN 30 MINUTES	NEW	28292NP		220-240V	330 gal (1.250L)	1 ea 1box	30.8 lb (14.0 kg)

28292NP 220-240V 330 gal (1,250L) 1 ea 1box 30.8 lb (14.0 kg)

28292GN 12V 330 gal (1,250L) 1 ea 1box 31.0 lb (14.1 kg)









		\$		凰					(b/kg)
SPECIFICATIONS	ITEM#	VOLTAGE	FILTER PUMP	LADDER	SAFETY LADDER	GROUND CLOTH	POOL COVER	CASE PACK	CASE WEIGHT
15' x 48" (4.57m x 1.22m)	28241EH	110-120V (W/GFCI)	1,000 gal (3,785L)	\checkmark	-	\checkmark	✓	1 ea 1box	148.5 lb (67.5 kg)
APPROXIMATE SET-UP SIZE WATER CAPACITY (90%):	28242NP	220-240V	1,000 gal (3,785L)	-	\checkmark	\checkmark	\checkmark	1 ea 1box	154.0 lb (70.0 kg)
4,440 GAL (16,805L) READY FOR WATER IN 45 MINUTES	28242GN	12V	900 gal (3,407L)	-	\checkmark	\checkmark	\checkmark	1 ea 1box	155.3 lb (70.6 kg)

SPECIFICATIONS





23 • PRISM FRAME™ POOLS

PRISM FRAME™ PREMIUM POOLS



3-PLY MATERIAL

Prism Frame™ Premium Pools:

SPLASH THE SUMMER AWAY IN STYLE

Enjoy summer outdoor fun with INTEX Prism Frame[™] pools. Enhanced with strong powder-coated steel tubing and a stylish and upscale looking liner, these premium pools come in a range of sizes. From smaller sizes that fit into smaller backyards to larger sizes that are spacious enough for pool parties, there is an INTEX Prism Frame[™] pool for every family and every occasion!

INNOVATIVE T-JOINT



 No more pins to try to align and insert – simply push all the pipes into the Composite T-Joints for a snug fit

DIIST DDEVENTINI

- Composite T-Joint creates a water-tight seal with the pipe – preventing internal rust from forming
- Composite T-Joint won't damage metal coating during pool use – preserving exterior rust protection



 Composite T-Joints are engineered for high strength and infused with UV inhibitor to ensure weather resistance and long service life



LARGE PROFILE FRAME FOR ENHANCED STRENGTH









		V	لمما 'لمما		(ID/ Kg)
SPECIFICATIONS	ITEM#	VOLTAGE	FILTER PUMP	CASE PACK	CASE WEIGHT
	26700NP	-	-	1 ea 1box	37.5 lb (17.1 kg)
10' x 30"	26700EH	-	-	1 ea 1box	39.4 lb (17.9 kg)
(3.05m x 76cm) APPROXIMATE SET-UP SIZE	26701	110-120V	330 gal (1,250L)	1 ea 1box	41.8 lb (19.0 kg)
WATER CAPACITY (90%): 1,185 GAL (4,485L)	26701EH	110-120V (W/GFCI)	330 gal (1,250L)	1 ea 1box	44.0 lb (20.0 kg)
READY FOR WATER IN 30 MINUTES	26702NP	220-240V	330 gal (1,250L)	1 ea 1box	42.9 lb (19.5 kg)
			000 1 (4 0501)		40.011 (40.71.)
	26702GN	12V	330 gai (1,250L)	1 ea 1box	43.3 lb (19.7 kg)
	26702GN 26710NP	12V -			47.7 lb (21.7 kg)
12' x 30"		- - -		1 ea 1box	
12' x 30" (3.66m x 76cm) APPROXIMATE SET-UP SIZE	26710NP	-	-	1 ea 1box 1 ea 1box	47.7 lb (21.7 kg)
(3.66m x 76cm) APPROXIMATE SET-UP SIZE WATER CAPACITY (90%): 1,718 GAL (6,503L)	26710NP 26710EH	-	- - 530 gal (2,006L)	1 ea 1box 1 ea 1box 1 ea 1box	47.7 lb (21.7 kg) 49.3 lb (22.4 kg)
(3.66m x 76cm)	26710NP 26710EH 26711	- - 110-120V 110-120V	- 530 gal (2,006L) 530 gal (2,006L)	1 ea 1box 1 ea 1box 1 ea 1box 1 ea 1box	47.7 lb (21.7 kg) 49.3 lb (22.4 kg) 53.2 lb (24.2 kg)

		\$		展	租				(lb/kg)
SPECIFICATIONS	ITEM#	VOLTAGE	FILTER PUMP	LADDER	SAFETY LADDER	GROUND CLOTH	POOL COVER	CASE PACK	CASE WEIGHT
12' x 39" (3.66m x 99cm)	26715	110-120V	530 gal (2,006L)	\checkmark	-	-	-	1 ea 1box	82.9 lb (37.7 kg)
APPROXIMATE SET-UP SIZE WATER CAPACITY (90%):	26716NP	220-240V	530 gal (2,006L)	-	\checkmark	-	-	1 ea 1box	89.8 lb (40.8 kg)
2,270 GAL (8,592L) READY FOR WATER IN 30 MINUTES	26716GN	12V	600 gal (2,271L)	-	\checkmark	-	-	1 ea 1box	91.5 lb (41.6 kg)
14' x 42" (4.27m x 1.07m)	26719EH	110-120V (W/GFCI)	1,000 gal (3,785L)	✓	-	✓	✓	1 ea 1box	130.7 lb (59.4 kg)
APPROXIMATE SET-UP SIZE WATER CAPACITY (90%):	26720NP	220-240V	1,000 gal (3,785L)	-	\checkmark	\checkmark	\checkmark	1 ea 1box	135.7 lb (61.7 kg)
3,357 GAL (12,706L) READY FOR WATER IN 45 MINUTES	26720GN	12V	900 gal (3,407L)	-	\checkmark	\checkmark	\checkmark	1 ea 1box	138.4 lb (62.9 kg)
15' x 42" (4.57m x 1.07m)	26723EH	110-120V (W/GFCI)	1,000 gal (3,785L)	✓	-	✓	✓	1 ea 1box	140.6 lb (63.9 kg)
APPROXIMATE SET-UP SIZE WATER CAPACITY (90%):	26724NP	220-240V	1,000 gal (3,785L)	-	\checkmark	\checkmark	\checkmark	1 ea 1box	146.1 lb (66.4 kg)
3,861 GAL (14,614L) READY FOR WATER IN 45 MINUTES	26724GN	12V	900 gal (3,407L)	-	\checkmark	\checkmark	\checkmark	1 ea 1box	147.8 lb (67.2 kg)
15' x 48" (4.57m x 1.22m)	26725EH	110-120V (W/GFCI)	1,000 gal (3,785L)	√	-	√	✓	1 ea 1box	153.3 lb (69.7 kg)
APPROXIMATE SET-UP SIZE WATER CAPACITY (90%):	26726NP	220-240V	1,000 gal (3,785L)	-	✓	\checkmark	\checkmark	1 ea 1box	160.8 lb (73.1kg)
4,440 GAL (16,805L) READY FOR WATER IN 45 MINUTES	26726GN	12V	900 gal (3,407L)	_	✓	✓	✓	1 ea 1box	163.5 lb (74.3 kg)

		\mathcal{V}		AK	A III			4	(lb/kg\
SPECIFICATIONS	ITEM#	VOLTAGE	FILTER PUMP	LADDER	SAFETY LADDER	GROUND CLOTH	POOL COVER	CASE PACK	CASE WEIGHT
18' x 48" (5.49m x 1.22m)	26731EH	110-120V (W/GFCI)	1,500 gal (5,678L)	\checkmark	-	\checkmark	\checkmark	1 ea 1box	209.4 lb (95.2 kg)
APPROXIMATE SET-UP SIZE	26732NP	220-240V	1,500 gal (5,678L)	_	\checkmark	✓	\checkmark	1 ea 1box	219.3 lb (99.7 kg)
WATER CAPACITY (90%): 6,423 GAL (24,311L) READY FOR WATER IN 60 MINUTES	26732GN	12V	1,500 gal (5,678L)	-	✓	✓	✓	1 ea 1box	221.8 lb (100.8 kg)
20' x 52" (6.10m x 1.32m)	26755EH	110-120V (W/GFCI)	1,500 gal (5,678L)	\checkmark	-	✓	\checkmark	1 ea 1box	251.2 lb (114.2 kg)
APPROXIMATE SET-UP SIZE	26756NP	220-240V	1,500 gal (5,678L)	_	\checkmark	\checkmark	\checkmark	1 ea 1box	259.2 lb (117.8 kg)
WATER CAPACITY (90%): 8,638 GAL (32,695L) READY FOR WATER IN 60 MINUTES	26756GN	12V	1,500 gal (5,678L)	-	✓	√	✓	1 ea 1box	261.8 lb (119.0 kg)

PRISM FRAME RECTANGULAR PREMIUM POOLS



ENHANCE YOUR SWIMMING EXPERIENCE

The Prism Frame™ Rectangular pools are designed to fit any backyard. They are built to provide extra swimming space and hold more pool water than traditional round frame pools, allowing swimmers to appreciate maximized swimming area. Constructed with SuperTough™ puncture-resistant 3-ply material, the inside liner offers beautiful mosaic tile design. With a sophisticated look, INTEX Prism Frame™ Rectangular pools will provide families with endless summer fun!



LARGE PROFILE FRAME FOR ENHANCED STRENGTH



		\$		展	租				(b/kg)
SPECIFICATIONS	ITEM#	VOLTAGE	FILTER PUMP	LADDER	SAFETY LADDER	GROUND CLOTH	POOL COVER	CASE PACK	CASE WEIGHT
9'10" x 5'9" x 31½" (3.00m x 1.75m x 80cm) APPROXIMATE SET-UP SIZE	26784NP	220-240V	530 gal (2,006L)	√	-	-	-	1 ea 1box	106.3 lb (48.3 kg)
WATER CAPACITY (90%): 935 GAL (3,539L) READY FOR WATER IN 45 MINUTES	26784GN	12V	600 gal (2,271L)	✓	-	-	-	1 ea 1box	109.3 lb (49.7 kg)
13'1½ x 6'6¾ x 39½" (4.00m x 2.00m x 1.00m)	26788NP	220-240V	530 gal (2,006L)	-	√	-	-	1 ea 1box	150.7 lb (68.5 kg)
APPROXIMATE SET-UP SIZE WATER CAPACITY (90%): 1,806 GAL (6,836L) READY FOR WATER IN 45 MINUTES	26788GN	12V	600 gal (2,271L)	-	✓	-	-	1 ea 1box	152.0 lb (69.1 kg)
13'1½ x 6'6¾" x 48" (4.00m x 2.00m x 1.22m) APPROXIMATE SET-UP SIZE	26790NP	220-240V	530 gal (2,006L)	-	√	-	-	1 ea 1box	191.0 lb (86.8 kg)
WATER CAPACITY (90%): 2,224 GAL (8,418L) READY FOR WATER IN 45 MINUTES	26790GN	12V	600 gal (2,271L)	-	✓	-	-	1 ea 1box	193.6 lb (88.0 kg)
16' x 8' x 42"	26791EH	110-120V (W/GFCI)	1,000 gal (3,785L)	✓	-	✓	\checkmark	1 ea 1box	185.0 lb (84.1 kg)
(4.88m x 2.44m x 1.07m) APPROXIMATE SET-UP SIZE WATER CAPACITY (90%):	26792NP	220-240V	1,000 gal (3,785L)	-	\checkmark	\checkmark	\checkmark	1 ea 1box	190.7 lb (86.7 kg)
2,873 GAL (10,874L) READY FOR WATER IN 60 MINUTES	26792GN	12V	900 gal (3,407L)	-	✓	✓	\checkmark	1 ea 1box	194.5 lb (88.4 kg)



1,000 gal (3,785 L) filter pump included in the 16' x 8' x 42" (4.88m x 2.44m x 1.07m)

Prism Frame™ Premium Pool set completely filters the pool's water in under 4 hours!





English/Spanish and multi-language international packaging available



PRISM FRAME OVAL PREMIUM POOLS



3-PLY MATERIAL

ENJOY A PRISTINE POOL EXPERIENCE

Completing the range of Prism Frame[™] pools are our Prism Frame[™] Oval pools. Premium features include quality powder coated steel frames, durable SuperTough[™] 3-ply material liner and a beautiful design. These elegantly shaped pools with 48" high walls provide a great combination of size and water volume for a great backyard pool. Paired with a powerful 1500 GPH pump with Hydro Aeration[™] Technology, the Prism Frame[™] Oval pools are sure to provide a pristine pool experience.



LARGE PROFILE FRAME FOR ENHANCED STRENGTH



		\$		雕	A				lb/kg
SPECIFICATIONS	ITEM#	VOLTAGE	FILTER PUMP	LADDER	SAFETY LADDER	GROUND CLOTH	POOL COVER	CASE PACK	CASE WEIGHT
16'6" x 9' x 48"	26795EH	110-120V (W/GFCI)	1,500 gal (5,678L)	√	-	√	✓	1 ea 1box	236.7 lb (107.6 kg)
(5.03m x 2.74m x 1.22m) APPROXIMATE SET-UP SIZE WATER CAPACITY (90%): 3,531 GAL (13,365L)	26796NP	220-240V	1,500 gal (5,678L)	-	✓	✓	\checkmark	1 ea 1box	246.6 lb (112.1 kg)
READY FOR WATER IN 60 MINUTES	26796GN	12V	1,500 gal (5,678L)	-	\checkmark	✓	✓	1 ea 1box	249.7 lb (113.5 kg)
20' x 10' x 48"	26797EH	110-120V (W/GFCI)	1,500 gal (5,678L)	√	-	√	✓	1 ea 1box	276.3 lb (125.6 kg)
(6.10m x 3.05m x 1.22m) APPROXIMATE SET-UP SIZE WATER CAPACITY (90%):	26798NP	220-240V	1,500 gal (5,678L)	_	\checkmark	✓	✓	1 ea 1box	286.9 lb (130.4 kg)
4,809 GAL (18,202L) READY FOR WATER IN 60 MINUTES	26798GN	12V	1,500 gal (5,678L)	-	✓	✓	✓	1 ea 1box	289.5 lb (131.6 kg)



1,500 gal (5,678 L) filter pump included in the 16'6" x 9' x 48" (5.03m x 2.74m x 1.22m) and 20' x 10' x 48" (6.10m x 3.05m x 1.22m) Prism Frame™ Oval Premium Pool set completely filters the pool's water in under 4 hours!





English/Spanish and multi-language international packaging available



GREYWOOD PRISM FRAME™ PREMIUM POOLS



STYLISH POOL THAT MAKES A STATEMENT

Our new Greywood Prism Frame™ Pools extend INTEX's line of premium pools with an unmatched level of elegance. Our industry-leading realistic print technology provides a sophisticated woodgrain pattern that gives these premium pools a beautiful look as well as feel that will complement any backyard. The sturdy frames and the innovative new Polymer T-joints ensure durability and quick and easy assembly.

NNOVATIVE T-JOINT

SIMPLIFIED ASSEMBL

• No more pins to try to align and insert – simply push all the pipes into the Composite T-Joints for a snug fit



PRECISION ENGINEERED

3-PLY MATERIAL

- Composite T-Joint creates a water-tight seal with the pipe preventing internal rust from forming
- Composite T-Joint won't damage metal coating during pool use – preserving exterior rust protection
- DURABILITY





LARGE PROFILE FRAME FOR ENHANCED STRENGTH



		\$		風	A				(lb/kg)
SPECIFICATIONS	ITEM#	VOLTAGE	FILTER PUMP	LADDER	SAFETY LADDER	GROUND CLOTH	POOL COVER	CASE PACK	CASE WEIGHT
15' x 48"	26741EH	110-120V (W/GFCI)	1,000 gal (3,785L)	✓	-	✓	✓	1 ea 1box	153.3 lb (69.7 kg)
(4.57m x 1.22m) APPROXIMATE SET-UP SIZE WATER CAPACITY (90%): 4,440 GAL (16,805L)	26742NP	220-240V	1,000 gal (3,785L)	-	\checkmark	\checkmark	✓	1 ea 1box	160.8 lb (73.1 kg)
READY FOR WATER IN 45 MINUTES	26742GN	12V	900 gal (3,407L)	-	✓	✓	✓	1 ea 1box	163.5 lb (74.3 kg)
18' x 48"	26743EH	110-120V (W/GFCI)	1,500 gal (5,678L)	√	-	√	√	1 ea 1box	209.4 lb (95.2 kg)
(5.49m x 1.22m) APPROXIMATE SET-UP SIZE WATER CAPACITY (90%):	26744NP	220-240V	1,500 gal (5,678L)	-	√	✓	√	1 ea 1box	219.3 lb (99.7 kg)
6,423 GAL (24,311L) READY FOR WATER IN 60 MINUTES	26744GN	12V	1,500 gal (5,678L)	-	✓	✓	✓	1 ea 1box	221.8 lb (100.8 kg)



1,500 gal (5,678 L) filter pump included in the 18' x 48" (5.49m x 1.22m) Greywood Prism Frame™ Premium Pool set completely filters the pool's water in under 6 hours!





English/Spanish and multi-language international packaging available



PRISM FRAME™ **CLEARVIEW** PREMIUM POOLS



ENJOY A WHOLE NEW LEVEL OF FUN

Have a blast with the INTEX ClearView Prism Frame™ Premium Pool. The all-around panoramic window provides a unique underwater view whether you're inside or outside of the pool. Swimmers will enjoy fun interaction with added visibility. Additional premium features include innovative T-joints for ease of assembly, strong powder coated metal frames and durable 3-ply liner material.

INNOVATIVE T-JOINT

3-PLY MATERIAL



No more pins to try to align and insert – simply push all the pipes into the Composite T-Joints for a snug fit

- Composite T-Joint creates a water-tight seal with the pipe – preventing internal rust from forming
- Composite T-Joint won't damage metal coating during pool use preserving exterior rust protection

Composite T-Joints are engineered for high strength and infused with UV inhibitor to ensure weather resistance and long service life



LARGE PROFILE FRAME FOR ENHANCED STRENGTH

		\$		根風	AIA				(lb/kg)
SPECIFICATIONS	ITEM#	VOLTAGE	FILTER PUMP	LADDER	SAFETY LADDER	GROUND CLOTH	POOL COVER	CASE PACK	CASE WEIGHT
14' x 42"	26721EH	110-120V (W/GFCI)	1,000 gal (3,785L)	✓	-	✓	√	1 ea 1box	141.2 lb (64.2 kg)
(4.27m x 1.07m) APPROXIMATE SET-UP SIZE WATER CAPACITY (90%):	26722NP	220-240V	1,000 gal (3,785L)	-	✓	✓	✓	1 ea 1box	147.4 lb (67.0 kg)
3,357 GAL (12,706L) READY FOR WATER IN 45 MINUTES	26722GN	12V	900 gal (3,407L)	-	√	✓	√	1 ea 1box	149.6 lb (68.0 kg)
16' x 48"	26729EH	110-120V (W/GFCI)	1,500 gal (5,678L)	✓	-	✓	√	1 ea 1box	187.4 lb (85.2 kg)
(4.88m x 1.22m) APPROXIMATE SET-UP SIZE WATER CAPACITY (90%): 5,061 GAL (19,156L)	26730NP	220-240V	1,500 gal (5,678L)	-	✓	✓	√	1 ea 1box	195.4 lb (88.8 kg)
S,UOI GAL (19,130L) READY FOR WATER IN 45 MINUTES	26730GN	12V	1,500 gal (5,678L)	-	√	✓	✓	1 ea 1box	200.9 lb (91.3 kg)



1,500 gal (5,678 L) filter pump included in the 16' x 48" (4.88m x 1.22m) Prism Frame™ ClearView Premium Pool set completely filters the pool's water in under 5 hours!





English/Spanish and multi-language international packaging available



CHEVRON PRISM FRAME™ PREMIUM POOL



ELEVATE YOUR POOL EXPERIENCE

Introducing the INTEX Chevron Prism Frame™ Pool, the perfect combination of style and functionality for your summertime fun. Premium Prism Frame pool features combined with its sleek and modern design, this pool will add a touch of elegance to your backyard while providing endless hours of refreshing swim time.



3-PLY MATERIAL

No more pins to try to align and insert – simply push all the pipes into the Composite T-Joints for a snug fit

- Composite T-Joint creates a water-tight seal with the pipe – preventing internal rust from forming
- Composite T-Joint won't damage metal coating during pool use – preserving exterior rust protection

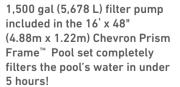
Composite T-Joints are engineered for high strength and infused with UV inhibitor to ensure weather resistance and long service life



INTEX	

		\$		異					(lb/kg)
SPECIFICATIONS	ITEM#	VOLTAGE	FILTER PUMP	LADDER	SAFETY LADDER	GROUND CLOTH	POOL COVER	CASE PACK	CASE WEIGHT
16' x 48"	NEW 26745EH	110-120V (W/GFCI)	1,500 gal (5,678L)	✓	-	✓	✓	1 ea 1box	175.1 lb (79.6 kg)
(4.88m x 1.22m) APPROXIMATE SET-UP SIZE WATER CAPACITY (90%): 5,061 gal (19,156L)	NEW 26746NP	220-240V	1,500 gal (5,678L)	-	✓	√	✓	1 ea 1box	185.5 lb (84.3 kg)
READÝ FOR WATER IN 60 MINUTES	NEW 26746GN	12V	1,500 gal (5,678L)	-	✓	√	✓	1 ea 1box	187.7 lb (85.3 kg)









English/Spanish and multi-language international packaging available



CHEVRON PRISM FRAME™ RECTANGULAR PREMIUM POOL



ESCAPE TO PARADISE

The INTEX Chevron Prism Frame™ Rectangular Pool is the perfect addition to your backyard oasis. Combining contemporary and elegant design with premium Prism Frame™ features, this pool is not only a refreshing retreat but also a stylish centerpiece for your outdoor space.



LARGE PROFILE FRAME FOR ENHANCED STRENGTH



		\$		賴	租		(lb/kg)
SPECIFICATIONS	ITEM#	VOLTAGE	FILTER PUMP	LADDER	SAFETY LADDER	CASE PACK	CASE WEIGHT
13'1½" x 6'6¾" x 39½"	NEW 26779EH	110-120V (W/GFCI)	530 gal (2,006L)	✓	-	1 ea 1box	143.0 lb (65.0 kg)
(4.00m x 2.00m x 1.00m) APPROXIMATE SET-UP SIZE WATER CAPACITY (90%): 1,806 gal (6,836L) READY FOR WATER IN 45 MINUTES	NEW 26780NP	220-240V	530 gal (2,006L)	-	√	1 ea 1box	148.9 lb (67.7 kg)
READT FOR WATER IN 43 MINUTES	NEW 26780GN	12V	600 gal (2,271L)	-	✓	1 ea 1box	150.7 lb (68.5 kg)



530 gal (2,006 L) filter pump included in the 13'1½ x 6'6¾ x 39½" (4.00m x 2.00m x 1.00m) Chevron Prism Frame™ Rectangular Premium Pool set completely filters the pool's water in under 4 hours!



English/Spanish and multi-language international packaging available

GRAPHITE GRAY PANEL[™] POOL



ADD A TOUCH OF ELEGANCE TO YOUR BACKYARD

Following the latest color trends in exterior decking and home siding, the Graphite Gray Panel™ Pool offers the appearance of a high-end, custom-built swimming pool at a value you may only expect from INTEX. While the panels have the look of real wood, they are made of high-density plastic, eliminating the need for weather staining or termite protection. Better yet, the Graphite Gray Panel™ Pool is easy to assemble and comes equipped with INTEX's highest-grade pool accessories, including the Krystal Clear® Sand Filter Pump.

INNOVATIVE T-JOINT



ECISION ENGINEERED

SIMPLIFIED ASSEMBLY

• No more pins to try to align and insert – simply push all the pipes into the Composite T-Joints for a snug fit

RUST PREVENTION

- Composite T-Joint creates a water-tight seal with the pipe preventing internal rust from forming
- Composite T-Joint won't damage metal coating during pool use preserving exterior rust protection

DURABILITY

• Composite T-Joints are engineered for high strength and infused with UV inhibitor to ensure weather resistance and long service life

		\$		異					(lb/kg)
SPECIFICATIONS	ITEM#	VOLTAGE	SAND FILTER PUMP	LADDER	SAFETY LADDER	GROUND CLOTH	POOL COVER	CASE PACK	CASE WEIGHT
15'8"x 49"	(IMPROVED) 26383EH	110-120V (W/GFCI)	1,500 gal (5.7m³)	√	-	√	✓	1 ea 3 boxes	434.3 lb (197.4 kg)
(4.78m x 1.24m) APPROXIMATE SET-UP SIZE WATER CAPACITY (90%): 4,440 GAL (16,805L)	IMPROVED 26384NP	220-240V	1,500 gal (5.7m³)	-	✓	√	✓	1 ea 3 boxes	437.1 lb (198.7 kg)
READY FOR WATER IN 120 MINUTES	IMPROVED 26384GS	220-240V (W/RCD)	1,500 gal (5.7m³)	-	✓	✓	✓	1 ea 3 boxes	440.0 lb (200.0 kg)





15'8" x 49" (4.78m x 1.24m)
Graphite Gray Panel™ Pool
comes with the 1,500 gal
(5.7m³) per hour Sand Filter
Pump, which promises to keep
pool water crystal clear!





English/Spanish and multi-language international packaging available

Pool Series









41 • ULTRA XTR° FRAME POOLS

ULTRA XTR® FRAME POOLS



EXPERIENCE THE ULTRA DIFFERENCE

Uniquely designed frame combines high quality galvanized steel with precision engineered locking system, enhancing the overall quality, durability and stability of the pools.


- Encapsulating inner and outer powder coating ensures the ultimate resistance to rust
- Easy to assemble frame components simply snap together with no locking pins needed
- Extra strong and durable liner
- Equipped with Krystal Clear® Sand Filter Pump with Hydro Aeration™ Technology
- 2-year warranty that guarantees a peace of mind pool ownership



T-JOINT
PRECISION ENGINEERED



EASY LOCK SYSTEM™ SNAPS TOGETHER WITH NO ADDITIONAL TOOLS



INNOVATIVE FRAME DESIGN STURDY, DURABLE AND UNIQUE



24' x 52" (7.32m x 1.32m) Ultra XTR® Frame Pool comes with the 2,800 gal (10.5m³) per hour Sand Filter Pump, which promises to keep pool water crystal clear!



English/Spanish and multi-language international packaging available

		\$		雕	A				(lb/kg)
SPECIFICATIONS	ITEM#	VOLTAGE	SAND FILTER PUMP	LADDER	SAFETY LADDER	GROUND CLOTH	POOL COVER	CASE PACK	CASE WEIGHT
16' x 48" (4.88m x 1.22m)	26325EH	110-120V (W/GFCI)	1,500 gal (5.7m³)	\checkmark	-	\checkmark	\checkmark	1 ea 1box	218.2 lb (99.2 kg)
APPROXIMATE SET-UP SIZE WATER CAPACITY (90%):	26326NP	220-240V	1,500 gal (5.7m³)	-	\checkmark	\checkmark	\checkmark	1 ea 1box	225.3 lb (102.4 kg)
5,061 GAL (19,156L) READY FOR WATER IN 45 MINUTES	26326GN	220-240V (W/RCD)	1,500 gal (5.7m³)	_	✓	✓	✓	1 ea 1box	226.6 lb (103.0 kg)
		\$		風					(lb/kg)
SPECIFICATIONS	ITEM#	VOLTAGE	SAND FILTER PUMP	LADDER	SAFETY LADDER	GROUND CLOTH	POOL COVER	CASE PACK	CASE WEIGHT
18' x 52" (5.49m x 1.32m)	26329EH	110-120V (W/GFCI)	2,100 gal (7.9m³)	\checkmark	-	\checkmark	\checkmark	1 ea 1box	277.0 lb (125.9 kg)
APPROXIMATE SET-UP SIZE WATER CAPACITY (90%):	26330NP	220-240V	2,100 gal (7.9m³)	-	\checkmark	\checkmark	\checkmark	1 ea 1box	281.8 lb (128.1 kg)
6,981 GAL (26,423L) READY FOR WATER IN 60 MINUTES	26330GN	220-240V (W/RCD)	2,100 gal (7.9m³)	-	\checkmark	\checkmark	\checkmark	1 ea 1box	283.8 lb (129.0 kg)
		\$		異	A				(lb/kg)
SPECIFICATIONS	ITEM#	VOLTAGE	SAND FILTER PUMP	LADDER	SAFETY LADDER	GROUND CLOTH	POOL	CASE PACK	
20' x 48"	IТЕМ# 26333 ЕН	<i>V</i>	SAND FILTER PUMP 2,100 gal (7.9m³)	1,-	-	GROUND			(lb/kg)
20' x 48" (6.10m x 1.22m) APPROXIMATE SET-UP SIZE WATER CAPACITY (90%):		VOLTAGE		LADDER	SAFETY LADDER	GROUND CLOTH	POOL COVER	CASE PACK	(lb/kg) CASE WEIGHT
20' x 48" (6.10m x 1.22m) APPROXIMATE SET-UP SIZE	26333EH	VOLTAGE 110-120V (W/GFCI)	2,100 gal (7.9m³)	LADDER	SAFETY LADDER	GROUND CLOTH	POOL COVER	CASE PACK 1 ea 1box	(lb/kg) CASE WEIGHT 288.0 lb (130.9 kg)
20' x 48" (6.10m x 1.22m) APPROXIMATE SET-UP SIZE WATER CAPACITY (90%): 7,947 GAL (30,079L)	26333EH 26334NP	VOLTAGE 110-120V (W/GFCI) 220-240V 220-240V	2,100 gal (7.9m³) 2,100 gal (7.9m³)	LADDER ✓	SAFETY LADDER	GROUND CLOTH ✓	POOL COVER	CASE PACK 1 ea 1box 1 ea 1box	(lb/kg) CASE WEIGHT 288.0 lb (130.9 kg) 294.1 lb (133.7 kg)
20' x 48" (6.10m x 1.22m) APPROXIMATE SET-UP SIZE WATER CAPACITY (90%): 7,947 GAL (30,079L)	26333EH 26334NP	VOLTAGE 110-120V (W/GFCI) 220-240V 220-240V (W/RCD)	2,100 gal (7.9m³) 2,100 gal (7.9m³) 2,100 gal (7.9m³)	LADDER	SAFETY LADDER	GROUND CLOTH ✓	POOL COVER	CASE PACK 1 ea 1box 1 ea 1box 1 ea 1box	CASE WEIGHT 288.0 lb (130.9 kg) 294.1 lb (133.7 kg) 296.1 lb (134.6 kg)
20' x 48" (6.10m x 1.22m) APPROXIMATE SET-UP SIZE WATER CAPACITY (90%): 7,947 GAL (30,079L) READY FOR WATER IN 60 MINUTES SPECIFICATIONS 24' x 52"	26333EH 26334NP 26334GN	VOLTAGE 110-120V (W/GFCI) 220-240V 220-240V (W/RCD)	2,100 gal (7.9m³) 2,100 gal (7.9m³) 2,100 gal (7.9m³)	LADDER	SAFETY LADDER - SAFETY SAFETY	GROUND CLOTH	POOL COVER	CASE PACK 1 ea 1box 1 ea 1box 1 ea 1box	CASE WEIGHT 288.0 lb (130.9 kg) 294.1 lb (133.7 kg) 296.1 lb (134.6 kg)
20' x 48" (6.10m x 1.22m) APPROXIMATE SET-UP SIZE WATER CAPACITY (90%): 7,947 GAL (30,079L) READY FOR WATER IN 60 MINUTES SPECIFICATIONS	26333EH 26334NP 26334GN	VOLTAGE 110-120V (W/GFCI) 220-240V 220-240V (W/RCD) VOLTAGE 110-120V	2,100 gal (7.9m³) 2,100 gal (7.9m³) 2,100 gal (7.9m³) SAND FILTER PUMP	LADDER LADDER	SAFETY LADDER SAFETY LADDER	GROUND CLOTH GROUND CLOTH	POOL COVER POOL COVER	CASE PACK 1 ea 1box 1 ea 1box 1 ea 1box CASE PACK	CASE WEIGHT 288.0 lb (130.9 kg) 294.1 lb (133.7 kg) 296.1 lb (134.6 kg) CASE WEIGHT

43 • ULTRA XTR° RECTANGULAR FRAME POOLS

ULTRAXTR® RECTANGULAR FRAMEPOOLS




Ultra XTR* Frame Pools: \P^{Age}

MAXIMIZE YOUR POOL EXPERIENCE

Indulge in the ultimate swimming experience with our largest Ultra XTR® Frame pools. Classic rectangular shape, elegant dark gray liner with water-blue tile print interior and brilliant white copings will make an impressive presence in any backyard!





SNAPS TOGETHER WITH NO ADDITIONAL TOOLS



INNOVATIVE FRAME DESIGN STURDY, DURABLE AND UNIQUE

3-PLY MATERIAL



Some models of Ultra XTR° Rectangular pools include Sand Filter Pump & Saltwater System, which promises to keep pool water crystal clear!



English/Spanish and multi-language international packaging available

		\$		異				4000		L	lb/kg
SPECIFICATIONS	ITEM#	VOLTAGE	SAND FILTER PUMP	LADDER	S.A.	AFETY ADDER	GROUND CLOTH	POOL COVER	CASE PACK	W	CASE /EIGHT
18' x 9' x 52"	26355EH	110-120V (W/GFCI)	1,500 gal (5.7m³)	√		-	✓	✓	1 ea 1box	280.1	lb(127.3 kg)
(5.49m x 2.74m x 1.32m) APPROXIMATE SET-UP SIZE	26356NP	220-240V	1,500 gal (5.7m ³)	-		\checkmark	\checkmark	\checkmark	1 ea 1box	284.7	lb(129.4 kg)
WATER CAPACITY (90%): 4,545 GAL (17,203L) READY FOR WATER IN 60 MINUTES	26356GN	220-240V (W/RCD)	1,500 gal (5.7m³)	-		✓	\checkmark	✓	1 ea 1box	287.3	lb(130.6 kg)
		\$		異		A				L	lb/kg
SPECIFICATIONS	ITEM#	VOLTAGE	SAND FILTER PUMP	LADDER	S/ L/	AFETY ADDER	GROUND CLOTH	POOL COVER	CASE PACK		CASE /EIGHT
24' x 12' x 52"	26363EH	110-120V (W/GFCI)	2,100 gal (7.9m³)	\checkmark		-	\checkmark	\checkmark	1 ea 2 boxes	400.6	b (182.1 kg)
(7.32m x 3.66m x 1.32m)	26364NP	220-240V	2,100 gal (7.9m³)	-		\checkmark	\checkmark	\checkmark	1 ea 2 boxes	405.7 I	b (184.4 kg)
WATER CAPACITY (90%): 8,403 GAL (31,805L) READY FOR WATER IN 60 MINUTES	26364GN	220-240V (W/RCD)	2,100 gal (7.9m³)	_		✓	✓	✓	1 ea 2 boxes	407.4	b (185.2 kg)
		\$	COMPO	巢				Fr			(lb/kg)
SPECIFICATIONS	ITEM#	VOLTAGE	SAND FILTER PUMP & SALTWATER SYSTEM	LADDER	SAFETY LADDER	GROUND CLOTH	POOL COVER	DELUXE POOL MAINTENANCE KIT	VOLLEYBALL SET	CASE PACK	CASE WEIGHT
24' x 12' x 52" (7.32m x 3.66m x 1.32m) APPROXIMATE SET-UP SIZE	26367EH	110-120V (W/GFCI)	2,100 gal (7.9m³)	✓	-	✓	✓	✓	✓	1 ea 2 boxes	436.0 lb (198.2 kg)
WATER CAPACITY (90%): 8,403 GAL (31,805L) READY FOR WATER IN 60 MINUTES	26368NP	220-240V	2,100 gal (7.9m³)	-	\checkmark	\checkmark	\checkmark	\checkmark	\checkmark	1 ea 2 boxes	441.5 lb (200.7 kg)
		\$		異						L	lb/kg
SPECIFICATIONS	ITEM#	VOLTAGE	SAND FILTER PUMP	LADDER		AFETY ADDER	GROUND CLOTH	POOL COVER	CASE PACK		CASE /EIGHT
32' x 16' x 52"	26373EH	110-120V (W/GFCI)	2,800 gal (10.5m³)	✓		-	✓	✓	1 ea 2 boxes	548.2	b (249.2 kg)
(9.75m x 4.88m x 1.32m) APPROXIMATE SET-UP SIZE WATER CAPACITY (90%):	26374NP	220-240V	2,800 gal (10.5m³)	-		\checkmark	\checkmark	\checkmark	1 ea 2 boxes	568.3	b (258.3 kg)
14,364 GAL (54,368L) READY FOR WATER IN 90 MINUTES	26374GN	220-240V (W/RCD)	2,800 gal (10.5m³)	_		✓	✓	✓	1 ea 2 boxes	569.6	b (258.9 kg)
		\$	COMP	巢							(lb/kg)
SPECIFICATIONS	ITEM#	VOLTAGE	SAND FILTER PUMP & SALTWATER SYSTEM	LADDER	SAFETY LADDER	GROUND CLOTH	POOL COVER	DELUXE POOL MAINTENANCE KIT	VOLLEYBALL SET	CASE PACK	CASE WEIGHT
32' x 16' x 52" (9.75m x 4.88m x 1.32m) approximate set-up size	26377EH	110-120V (W/GFCI)	2,650 gal (10.0m³)	✓	_	✓	✓	\checkmark	✓	1 ea 2 boxes	588.5 lb (267.5 kg)
WATER CAPACITY (90%): 14,364 GAL (54,368L) READY FOR WATER IN 90 MINUTES	26378NP	220-240V	2,650 gal (10.0m³)	-	\checkmark	\checkmark	\checkmark	\checkmark	\checkmark	1 ea 2 boxes	615.1 lb (279.6 kg)

KRYSTAL CLEAR® FILTRATION & SANITATION SYSTEMS



INNOVATION IN POOL MAINTENANCE

Swimming pool maintenance plays an integral part in your overall pool owning experience. INTEX understands that the process of keeping your pool water clean can be overwhelming. That is why we have designed and engineered our line of Krystal Clear® Filtration and Sanitation systems to take the leg work out of keeping your pool sparkling clean.

COMBINATION FILTRATION & SANITATION SYSTEMS

SAND FILTER PUMP & SALTWATER SYSTEMS WITH E.C.O. (ELECTROCATALYTIC OXIDATION)

Combines sand filter pump with saltwater system







HYDRO AERATION TECHNOLOGY

POOL FILTRATION SYSTEMS

CARTRIDGE FILTER PUMPS

Advantages:

- Cartridges provide excellent water filtration
- Easy to use: simply replace the old cartridge with a new one every 2 weeks
- INTEX high quality replacement cartridges are widely available
- 24-hour auto timer on some models

5 models (Details on page 46-47)



HYDRO AERATION TECHNOLOGY"

SAND FILTER PUMPS

Advantages:

- All natural sand provides excellent water filtration
- Economical & environmentally friendly
- Requires virtually no maintenance except replacement of sand every 5 vears
- 24-hour auto timer included

5 models (Details on page 48-49)



POOL SANITATION SYSTEMS

SALTWATER SYSTEM

Advantages:

- Eliminates bacteria & algae from pool water using a virtually undetectable amount of all natural salt
- Much gentler on skin, eyes, clothes, and hair than packaged chlorine
- Salt is economical & much more environmentally friendly than packaged chlorine
- 24-hour auto timer included

4 models (Details on page 50-51)



Advantages:

- Ozone is the most powerful sanitizing method for pool water
- The only 100% natural and biodegradable pool sanitizing agent
- Odorless
- Saltwater system provides residual cleaning action and soft, smooth water for swimmers
- 24-hour auto timer included





47 • KRYSTAL CLEAR°

WEIGHT

(10.2 kg)

24.3 lb

(11.0 kg)

(11.1 kg)

25.3 lb

(11.5 kg)

27.6 lb

(12.5 kg)

CASE PACK

SYSTEM FLOW RATE GAL (L)/HR

300 gal

(1.136L)

300 gal

(1.136L)

FLOW RATE GAL (L)/HR

330 gal

(1.250L)

330 gal

(1.250L)

(9,463L)

2,500 gal

(9.463L)

2,500 gal

(9.463L)

POOL FILTRATION **SYSTEMS**



MODEL C2500

KRYSTAL CLEAR® CARTRIDGE FILTER PUMPS



Efficient filtration is essential for a quality swim experience, and at INTEX we settle for nothing less than pristine pool water. INTEX's line of pumps and cartridges guarantee a cleaner pool with:

- Powerful pumps in several of our most popular pool sets
- Filter cartridges with thicker, heavier paper and more pleats
- Water inlet jets for enhanced water flow back into the pool
- 2-year warranty

The results will be faster water circulation, improved filtration, and best of all a superior swim experience!

- Easy installation just hook-up hoses and plug in
- Double insulated pump
- Air release valve for air trapped inside filter chamber
- Sediment flush valve at bottom of filter chamber (28635/28636/28633/28634)
- Auto timer for easier use (28601EG/28603EG/28637EG/28635/28636/ 28633/28634)
- Conforms to UL/CSA standards (110-120V models)
- CE approved (220-240V models)
- BV or TUV GS approved (GS designation models)
- Shelf box



Model C2500 built-in Filter Cartridge Indicator lets you know if it is time to clean or change the filter cartridge



timer for

110V w/GFCI

models only

ITEM#

28601EG

28633EG

28634GS

28634

MODEL

C330

VOLTAGE

110-120V

(W/GFCI)

(W/GFCI)

220-240V



EASY SET®

6'/8'10'

(1.83m/2.44m/3.05m)

(1.83m/2.44m/3.05m)

POOL MODELS





PRISM FRAME™

OVAL POOL MODELS



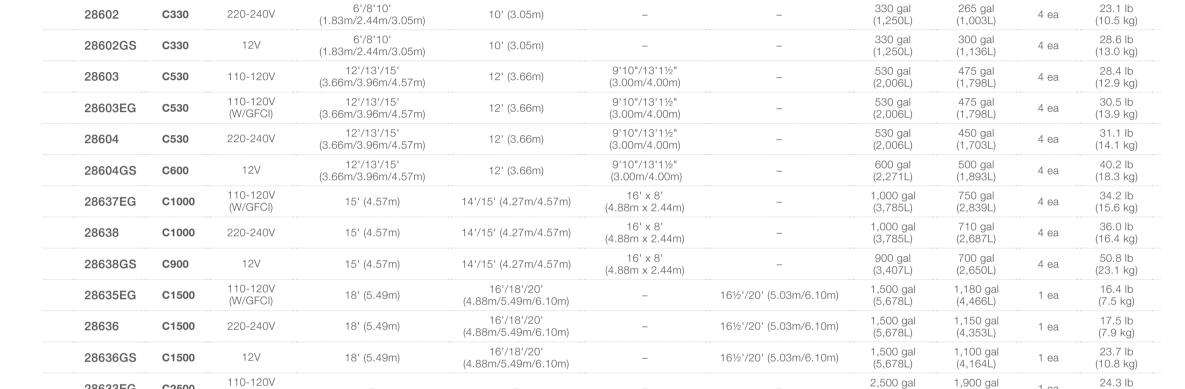
(7,192L)

1,900 gal

(7,192L)

1,750 gal

(6.624L)



RECTANGULAR POOL MODELS

FRAME™

POOL MODELS

10' (3.05m)

10' (3.05m)

POOL



KRYSTAL CLEAR® SAND FILTER PUMPS

Sand Filters are one of the most popular ways to keep pool water clean. Not only is it effective, it saves on cost and time since the sand needs replacement just once every five years – making the sand filter system one of the easiest to maintain.













FEATURES	BENEFITS
4-function for 26641/26642 6-function control	Enables pool owner to filter, backwash, rinse, recirculate, drain, & close system
24-hour automatic timer	Automatic daily setting
0.75 horse power pump 0.60 horse power pump 0.30 horse power pump 0.18 horse power pump 0.12 horse power pump	Ideal for above ground pool
GFCI unit (110-120V version)	Safety shut-off; meets UL standard
Strainer basket	Easy-cleaning, prolongs life of sand









MODELSX925 MODELSX1500 MODELSX2100 MODELSX2800

/.O .	KRYSTAL	CLEAD®
47	NKISIAL	CLEAR

26642GS	SX925	220-240V (W/RCD)	7'25%"/8'61½"/9'10"/14'91⁄4" (2.20m/2.60m/3.00m/4.50m)	6'/8'/10'/12'/13'/15' (1.83m/2.44m/3.05m/ 3.66m/3.96m/4.57m)	8'/10'/12'/15' (2.44m/3.05m/ 3.66m/4.57m)	10'/12'/14'/15' (3.05m/3.66m/ 4.27m/4.57m)	9'10"/13'1½"/16' (3.00m/4.00m/4.88m)	925 gal (3.5m³)	500 gal (1.9m³)	1 ea	19.4 lb (8.8 kg)
26642	SX925	220-240V	7'25/"/8'6½"/9'10"/14'9¼" (2.20m/2.60m/3.00m/4.50m)	6'/8'/10'/12'/13'/15' (1.83m/2.44m/3.05m/ 3.66m/3.96m/4.57m)	8'/10'/12'/15' (2.44m/3.05m/ 3.66m/4.57m)	10'/12'/14'/15' (3.05m/3.66m/ 4.27m/4.57m)	9'10"/13'1½"/16' (3.00m/4.00m/4.88m)	925 gal (3.5m³)	550 gal (2.0m³)	1 ea	18.1 lb (8.2 kg)
26641EG	SX925	110-120V (W/GFCI)	7'25/6"/8'61/2"/9'10"/14'91/4" (2.20m/2.60m/3.00m/4.50m)	6'/8'/10'/12'/13'/15' (1.83m/2.44m/3.05m/ 3.66m/3.96m/4.57m)	8'/10'/12'/15' (2.44m/3.05m/ 3.66m/4.57m)	10'/12'/14'/15' (3.05m/3.66m/ 4.27m/4.57m)	9'10"/13'1½"/16' (3.00m/4.00m/4.88m)	925 gal (3.5m³)	550 gal (2.0m³)	1 ea	18.2 lb (8.3 kg)
ITEM#	MODEL	VOLTAGE	RECTANGULAR FRAME™ POOL MODELS	EASY SET® POOL MODELS	METAL FRAME™ POOL MODELS	PRISM FRAME™ POOL MODELS	PRISM FRAME™ RECTANGULAR POOL MODELS	PUMP FLOW RATE GAL (L)/HR	SYSTEM FLOW RATE GAL (L)/HR	CASE PACK	CASE WEIGHT

ITEM#	MODEL	VOLTAGE	ULTRA XTR® FRAME POOL MODELS	ULTRA XTR® RECTANGULAR FRAME POOL MODELS	GRAPHITE GRAY PANEL™ POOL MODELS	TANK SIZE	HP	GLASS CAPACITY LB (KG)	SAND CAPACITY LB (KG)	FIBER BALL CAPACITY LB (G)	PUMP FLOW RATE GAL (m³)/HR	SYSTEM FLOW RATE GAL (m³)/HR	CASE PACK	CASE WEIGHT
26643EG	SX1500	110-120V (W/GFCI)	16' (4.88m)	18' x 9' (5.49m x 2.74m)	15'8" (4.78m)	10" (254mm)	0.18	18.5 lb (8.5 kg)	26 lb (12 kg)	0.77 lb (350 g)	1,500 gal (5.7m³)	1,050 gal (4.0m³)	1 ea	26.4 lb (12.0 kg)
26644	SX1500	220-240V	16' (4.88m)	18' x 9' (5.49m x 2.74m)	15'8" (4.78m)	10" (254mm)	0.18	18.5 lb (8.5 kg)	26 lb (12 kg)	0.77 lb (350 g)	1,500 gal (5.7m³)	1,050 gal (4.0m³)	1 ea	27.6 lb (12.5 kg)
26644GS	SX1500	220-240V (W/RCD)	16' (4.88m)	18' x 9' (5.49m x 2.74m)	15'8" (4.78m)	10" (254mm)	0.18	18.5 lb (8.5 kg)	26 lb (12 kg)	0.77 lb (350 g)	1,500 gal (5.7m³)	970 gal (3.7m³)	1 ea	30.1 lb (13.7 kg)
26645EG	SX2100	110-120V (W/GFCI)	18'/20' (5.49m/6.10m)	24' x 12' (7.32m x 3.66m)	_	12" (305mm)	0.30	35 lb (16 kg)	50 lb (23 kg)	1.43 lb (650 g)	2,100 gal (7.9m³)	1,600 gal (6.0m³)	1 ea	38.4 lb (17.5 kg)
26646	SX2100	220-240V	18'/20' (5.49m/6.10m)	24' x 12' (7.32m x 3.66m)	_	12" (305mm)	0.30	35 lb (16 kg)	50 lb (23 kg)	1.43 lb (650 g)	2,100 gal (7.9m³)	1,600 gal (6.0m³)	1 ea	39.3 lb (17.9 kg)
26646GS	SX2100	220-240V (W/RCD)	18'/20' (5.49m/6.10m)	24' x 12' (7.32m x 3.66m)	_	12" (305mm)	0.30	35 lb (16 kg)	50 lb (23 kg)	1.43 lb (650 g)	2,100 gal (7.9m³)	1,250 gal (4.7m³)	1 ea	40.9 lb (18.6 kg)
26647EG	SX2800	110-120V (W/GFCI)	24' (7.32m)	32' x 16' (9.75m x 4.88m)	_	14" (360mm)	0.60	55 lb (25 kg)	77 lb (35 kg)	2.2 lb (1000 g)	2,800 gal (10.5m³)	2,150 gal (8.0m³)	1 ea	45.8 lb (20.8 kg)
26648	SX2800	220-240V	24' (7.32m)	32' x 16' (9.75m x 4.88m)	_	14" (360mm)	0.60	55 lb (25 kg)	77 lb (35 kg)	2.2 lb (1000 g)	2,800 gal (10.5m³)	2,150 gal (8.0m³)	1 ea	46.8 lb (21.3 kg)
26648GS	SX2800	220-240V (W/RCD)	24' (7.32m)	32' x 16' (9.75m x 4.88m)	_	14" (360mm)	0.60	55 lb (25 kg)	77 lb (35 kg)	2.2 lb (1000 g)	2,800 gal (10.5m³)	1,900 gal (7.2m³)	1 ea	48.4 lb (22.0 kg)
26651EG	SX3000	110-120V (W/GFCI)	_	-	_	16" (410mm)	0.75	85 lb (38 kg)	120 lb (55 kg)	3.3 lb (1500 g)	3,000 gal (11.3m³)	2,450 gal (9.2m³)	1 ea	50.7 lb (23.1 kg)
26652	SX3200	220-240V	_	-	_	16" (410mm)	0.75	85 lb (38 kg)	120 lb (55 kg)	3.3 lb (1500 g)	3,200 gal (12.0m³)	2,450 gal (9.2m³)	1 ea	52.8 lb (24.0 kg)
26652GS	SX3200	220-240V (W/RCD)	_	_	_	16" (410mm)	0.75	85 lb (38 kg)	120 lb (55 kg)	3.3 lb (1500 g)	3,200 gal (12.0m³)	2,200 gal (8.3m³)	1 ea	54.8 lb (24.9 kg)



POOL. SANITATION SYSTEMS





MODEL QS 200 MODEL QS 400

THE LOW MAINTENANCE POOL WATER SANITATION

INTEX understands that the process of keeping your pool water clean can be overwhelming, that is why we have designed and engineered our line of Krystal Clear Saltwater Systems to keep your pool fresh and sparkling clean with minimal maintenance

KRYSTAL CLEAR SALTWATER SYSTEM

MAX POOL SIZE: 2.200 GAL (8.327L)

Krystal Clear Saltwater System™ QS200

- Small and sleek design
- Control panel with display and easy access buttons • Suitable for small rectangular or round pools up to 12' (3.66m)

MAX POOL SIZE: 4,500 GAL (17,413L)

Krystal Clear Saltwater System™ QS400

• Control panel with display and easy access buttons

• 3 self-clean modes available, 6/10/14-hr cycles

- 1 self-clean mode available, 10 hr cycles
- 110-120V with GFCI
- Filtration pump flow rate required: 300-1,000 gal/h (1,136-3,785L/h)
- Chlorine output: 2 a/hr
- 24 hr. auto-clock cycle

• Small and sleek design

110-120V with GFCI

• Chlorine output: 4 g/hr

• 24 hr. auto-clock cycle

2 ea, 17.9 lb (8.2 kg)

Shelf box

• Suitable for smaller size pools

• Filtration pump flow rate required:

300-1,000 gal/h (1,136-3,785L/h)

 Shelf box 2 ea, 14.3 lb (6.5 kg)

Krystal Clear Saltwater System™ QS200

- Same as 26661 except 100-240V
- Shelf box 2 ea, 12.9 lb (5.9 kg)

#26662GS

Q\$400

#26664GS

Q\$400

Krvstal Clear Saltwater Svstem™ Q\$200

Krystal Clear Saltwater System™

Krystal Clear Saltwater System™

• Same as 26663 except 100-240V

• Shelf box 2 ea, 16.6 lb (7.5 kg)

• Same as 26664 except 12V

• Shelf box 2 ea, 21.6 lb (9.8 kg)

- Same as 26662 except 12V
- Shelf box 2 ea, 13.8 lb (6.3 kg)

Krystal Clear Saltwater System™

- Same as 26667 except 220-240V
- Shelf box
- 2 ea, 39.6 lb (18.0 kg)

Krystal Clear Saltwater System™ QS500

- Same as 26668 except 12V

1 ea, 23.1 lb (10.5 kg)

KRYSTAL CLEAR SALTWATER SYSTEMS WITH E.C.O. (ELECTROCATALYTIC OXIDATION)



MODEL QS 500

MAX POOL SIZE: 7.000 GAL (26.500L)

Krystal Clear Saltwater System™ Q\$500

- Sleek and compact casing
- Control panel with display and easy access buttons
- Added power button for convenience
- 3 self-clean modes available, 6/10/14-hr cycles
- 110-120V with GECI
- Filtration pump flow rate required: 700-3,200 gal/h (2,650-12,112L/h)
- Chlorine output: 5 a/hr
- 24 hr. auto-clock cycle
- Shelf box
- 2 ea, 40.3 lb (18.3 kg)

- Shelf box



MODEL QS1200

MAX POOL SIZE: 15.000 GAL (56.800L)

#26669FG

Krvstal Clear Saltwater Svstem™ QS1200

- Sleek and compact casing
- Control panel with display and easy access buttons
- Added power button for convenience
- 3 self-clean modes available, 6/10/14-hr cycles
- 110-120V with GFCI
- Filtration pump flow rate required: 700-3,200 gal/h (2,650-12,112L/h)
- Chlorine output: 12 a/hr
- 24 hr. auto-clock cycle
- Shelf box

2 ea, 46.2 lb (21.0 kg)

Krystal Clear Saltwater System™

- Same as 26669 except 220-240V
- Shelf box
- 2 ea, 46.4 lb (21.1 kg)

#26670GS

Krystal Clear Saltwater System™ QS1200

- Same as 26670 except 12V
- Shelf box
- 1 ea, 26.4 lb (12.0 kg)

KRYSTAL CLEAR® OZONE AND SALTWATER SYSTEM

Professionals Know That The Ultimate Pool Sanitation Method Is

Only Ozone provides virtually complete, instantaneous, odorless, all-natural sanitation of pool water. Ozone eliminates bacteria over 3,000 times faster than chlorine. And because it has up to 100 times the oxidizing power of chlorine, it cleans pool water without the chemical smell that swimmers often associate with chlorine.

INTEX has brought this powerful technology together with the benefits of our saltwater system to provide your customers with the very best in above ground pool sanitation. By combining the incredible sanitizing strength of ozone with the great swimming comfort that saltwater systems provide, your customers can enjoy a truly wonderful pool ownership and great swimming experience for years.

A totally effective, odorless, effortless, all natural solution to maintaining crystal clear, soft, clean pool water... from INTEX!

MAX POOL SIZE: 15,000 GAL (56,800L)

Krystal Clear Saltwater System[™] QZ1100

- Control panel with display and easy access buttons
- Added power button for convenience
- 3 self-clean modes available, 6/10/14-hr cycles
- Redesigned water pipe for added efficiency
- 110-120V with GFCI
- Filtration pump flow rate required: 1,600-4,000 gal/h (6,056-15,140L/h)
- Chlorine output: 11 g/hr
- Ozone output: 150 mg/hr
- 24 hr. auto-clock cycle
- Shelf box
- 2 ea, 50.3 lb (22.9 kg)

Krystal Clear Saltwater System™ QZ1100

- Same as 26665 except 220-240V
- Shelf box
- 2 ea, 49.3 lb (22.4 kg)





MODEL OZ 1100

COMBINATION & FILTRATION & SANITATION SYSTEMS



KRYSTAL CLEAR® POOLWATER SYSTEM

Sand Filters are one of the most desirable methods to keep pool water clear and sparkling.

Not only does the all-natural, inexpensive sand do an excellent job of filtering the water, it needs replacement only once every five years, making sand filter the easiest maintenance filtration option on the market.

Saltwater systems with E.C.O. (electrocatalytic oxidation) are known for their ability to keep pool water clean and safe, while eliminating the harshness of traditional packaged chlorine.

INTEX has combined these two excellent systems into one product, providing above ground pool owners with ONE low cost, low maintenance system that will keep pools clean, safe, and comfortable for swimmers. Both systems are controlled automatically with one 24-hour timer to make daily operation carefree!



KRYSTAL CLEAR® SAND FILTER PUMP & SALTWATER SYSTEMS WITH E.C.O. (ELECTROCATALYTIC OXIDATION)

MAX POOL SIZE: 8,500 GAL (32,200L)

#26675EG

Krystal Clear® Sand Filter Pump & Saltwater System QX2100

- 110-120V with GFCI
- 14" (360mm) tank diameter
- 0.3 hp motor
- Pump flow rate 2,100 gph (7.9m³/hr)
- System flow rate 1,600 gph (6.0m³/hr)
- 77 lb (35 kg) sand capacity or 55 lb (25 kg) glass filtration media capacity or 2.2 lb (1 kg) fiber ball capacity
- Chlorine output: 7 g/hr
- 2 pieces of 1½" (38mm) hoses
- 2-year warranty
- Shelf box

1 ea, 53.2 lb (24.2 ka)

#2667

Krystal Clear® Sand Filter Pump & Saltwater System QX2100

- Same as 26675 except 220-230V
- Shelf box

1 ea, 54.3 lb (24.7 kg)

ITEM#	Ultra XTR® Rectangular Frame Pool Model
26675EG	24' x 12' (7.32m x 3.66m)
26676	24' x 12' (7.32m x 3.66m)

#26675 #2667

MODEL QX2100

HYDRO AERATION TECHNOLOGY

MAX POOL SIZE: 15,000 GAL (56,800L)

#26679EG

Krystal Clear® Sand Filter Pump & Saltwater System QX2600

- 110-120V with GFCI
- 16" (410mm) tank diameter
- 0.6 hp motor
- Pump flow rate 2,650 gph (10.0m³/hr)
- System flow rate 2,150 gph (8.0m³/hr)
- 120 lb (55 kg) sand capacity or 85 lb (38 kg) glass filtration media capacity or 3.3 lb (1.5 kg) fiber ball capacity
- Chlorine output: 11 g/hr
- 2 pieces of 1½" (38mm) hoses
- 2-year warranty
- Shelf box

1 ea, 63.2 lb (28.7 kg)

#26680

Krystal Clear® Sand Filter Pump & Saltwater System QX2600

- Same as 26679 except 220-230V
- Shelf box
- 1 ea, 64.4 lb (29.3 kg)

ITEM# Ultra XTR® Rectangular Frame Pool Model

26679EG 32' x 16' (9.75m x 4.88m)

26680 32' x 16' (9.75m x 4.88m)



POOL FILTRATION SYSTEMS

ITEM#	#28601 #28601EG #28602 #28602GS	#28603 #28603EG #28604 #28604GS	8 #28637EG #28638 #28638GS	#28635EG #28636 #28636GS	#28633EG #28634 #28634GS	ITEM#	#26641EG #2	#26642GS	#26643EG #26644 #26644GS	#26645EG #26646 #26646GS	#26647EG #26648 #26648GS	#26651EG #26652 #26652GS
PRODUCT	CARTRIDGE FILTER PUMP	CARTRIDGE FILTER PUMP	CARTRIDGE FILTER PUMP	CARTRIDGE FILTER PUMP	CARTRIDGE FILTER PUMP	PRODUCT	SAND F	ILTER PUMP	SAND FILTER PUMP	SAND FILTER PUMP	SAND FILTER PUMP	SAND FILTER PUMP
MODEL	C330	C530 / C600	C900 / C1000	C1500	C2500	MODEL	S	SX925	SX1500	SX2100	SX2800	SX3000 / SX3200
COMPATIBLE POOLS	Easy Set® Pool 6'/8'/10' (1.83m/2.44m/3.05m) Frame Pool 10' (3.05m)	Easy Set® Pool 12'/13'/15' (3.66m/3.96m/4.57m) Frame Pool 12' (3.66m) Prism Frame™ Rectangular Pool 9'10"/13'1½" (3.00m/4.00m)	Easy Set® Pool 15' (4.57m) Frame Pool 14'/15' (4.27m/4.57m) Prism Frame™ Rectangular Pool 16' x 8' (4.88m x 2.44m)	Easy Set® Pool 18'(5.49m) Frame Pool 18'/20' (5.49m/6.10m) Prism Frame™ Oval Pool 16½'/20' (5.03m/6.10m)	-	COMPATIBLE POOLS	7'25%"/8'61% (2.20m/2.60 Easy 6'/8'/10 (1.83m/2.44 3.96i Metal F 8'/10 (2.44m/3.05 Prism F 10'/1 (3.05m/3.66 Prism Frame™ 9'10"/	ar Frame™ Pool ½"/9'10"/14'91½" 0m/3.00m/4.50m) Set® Pool 0'/12'/13'/15' ½m/3.05m/3.66m/ 6m/4.57m) Frame™ Pool 0'/12'/15' 5m/3.66m/4.57m) Frame™ Pool 12'/14'/15' 6m/4.27m/4.57m) ™ Rectangular Pool (13'1½"/16' 4.00m/4.88m)	Easy Set® Pool 18' (5.49m) Prism Frame™ Pool 18'/20' (5.49m/6.10m) Graphite Gray Panel™ Pool 15'8" (4.78m) Ultra XTR® Frame Pool 16' (4.88m) Ultra XTR® Rectangular Frame Pool 18' x 9" (5.49m x 2.74m)	Ultra XTR® Frame Pool 18'/20' (5.49m/6.10m) Ultra XTR® Rectangular Frame Pool 24' x 12' (7.32m x 3.66m)	Ultra XTR® Frame Pool 24' (7.32m) Ultra XTR® Rectangular Frame Pool 32' x 16' (9.75m x 4.88m)	
PUMP FLOW		530 gal (2,006L) /	900 gal (3,407L) /			TANK SIZE		8"	10"	12"	14"	16"
RATE GAL(L)/HR	330gal (1,250L)	600 gal (2,271L)	1,000 gal (3,785L)	1,500 gal (5,678L)	2,500 gal (9,463L)	PUMP FLOW RATE GAL(L)/HR	925 <u>c</u>	gal (3.5m³)	1,500 gal (5.7m³)	2,100 gal (7.9m³)	2,800 gal (10.5m³)	3,000 gal (11.3m³) / 3,200 gal (12.0m³)
		475 gal 475 gal 450 gal 500 gal (1,798L) (1,703L) (1,893L)		1,180 gal (4,466L) 1,150 gal (4,164L) 1,100 gal (4,164L)		SYSTEM FLOW RATE GAL(L)/HR		550 gal 500 gal 2.0m³) (1.9m³)	1,050 gal 1,050 gal 970 gal (4.0m³) (3.7m³)	1,600 gal 1,600 gal 1,250 gal (6.0m³) (4.7m³)	2,150 gal (8.0m³) 2,150 gal (7.2m³)	2,450 gal (9.2m³) 2,450 gal (8.3m³) (8.3m³)
VOLTAGE 1	110-120V 110-120V 220-240V 12V	110-120V 110-120V 220-240V 12V	110-120V (W/GFCI) 220-240V 12V	110-120V (W/GFCI) 220-240V 12V	110-120V (W/GFCI) 220-240V 220-240V (W/RCD)	VOLTAGE	110-120V (W/GFCI) 22	20-240V 220-240V (W/RCD)	110-120V (W/GFCI) 220-240V (W/RCD)	110-120V (W/GFCI) 220-240V (W/RCD)	110-120V (W/GFCI) 220-240V (W/RCD)	110-120V (W/GFCI) 220-240V (W/RCD)
		28.4 lb 30.5 lb 31.1 lb 40.2 lb (12.9 kg) (13.9 kg) (14.1 kg) (18.3 kg)		16.4 lb 17.5 lb 23.7 lb (7.5 kg) (7.9 kg) (10.8 kg)		CASE WEIGHT LB (KG)	18.2 lb 1 (8.3 kg) (8	18.1 lb 19.4 lb 8.2 kg) (8.8 kg)		38.4 lb 39.3 lb 40.9 lb (17.5 kg) (17.9 kg) (18.6 kg)	45.8 lb 46.8 lb 48.4 lb (20.8 kg) (21.3 kg) (22.0 kg)	
CASE PACK	4 ea	4 ea	4 ea	1 ea	1 ea	CASE PACK		1 ea	1 ea	1 ea	1 ea	1 ea

POOL FILTRATION SYSTEMS

55 • KRYSTAL CLEAR°

ITEM#	#26661EG	#26662	#26662GS	#26663EG	#26664	#26664GS	#26667EG	#26668	#26668GS	#26669EG	#26670	#26670GS	#26665EG	#26666	ITEM#	#26675EG	#26676	#26679EG	#26680
PRODUCT														1	PRODUCT				
	SAL	TWATER SYS	TEM	SAL	TWATER SYS	STEM		WATER SYS WITH E.C.O.			TWATER SYS		OZO SALTWATE	NE & R SYSTEM		OZO SALTWATE WITH		OZO! SALTWATE! WITH !	R SYSTEM
MODEL		QS200			QS400			QS500			QS1200		QZ1	100	MODEL	QX2	100	QX2	600
MAX POOL SIZE	2,2	200 GAL (8,32	7L)	4,5	00 GAL (17,4	13L)	7,00	00 GAL (26,50	00L)	15,0	000 GAL (56,8	300L)	15,000 GA	L (56,800L)	MAX POOL SIZE	8,500 GAL	. (32,200L)	15,000 GAL	. (56,800L)
CLEAN MODE	1	self-clean mod 10hr cycles	de		self-clean mo /10/14-hr cycl			self-clean mod 10/14-hr cycl			self-clean mo /10/14-hr cycl		3 self-cle 6/10/14-		PUMP FLOW RATE GAL(L)/HR	2,100 gph	(7.9m³/hr)	2,650 gph (10.0m³/hr)
PUMP FLOW RATE REQUIRED GAL(L)/HR		300-1,000 gal/ 1,136-3,785L/			300-1,000 gal, 1,136-3,785L/			00-3,200 gal/ 650-12,112L/			'00-3,200 gal ,650-12,112L		1,600-4, (6,056-1	000 gal/h 5,140L/h)	SYSTEM FLOW RATE GAL(L)/HR	1,600 gph	(6.0m³/hr)	2,150 gph	(8.0m³/hr)
CHLORINE OUTPUT		2g /hr			4g /hr			5g /hr			12g /hr		11g	ı /hr	CHLORINE OUTPUT	7g	/hr	11g	/hr
VOLTAGE	110-120V (W/GFCI)	100-240V	12V	110-120V (W/GFCI)	100-240V	12V	110-120V (W/GFCI)	220-240V	12V	110-120V (W/GFCI)	220-240V	12V	110-120V (W/GFCI)	220-240V	VOLTAGE	110-120V (W/GFCI)	220-230V	110-120V (W/GFCI)	220-230V
CASE WEIGHT LB (KG)	14.3 lb (6.5 kg)	12.9 lb (5.9 kg)	13.8 lb (6.3 kg)	17.9 lb (8.2 kg)	16.6 lb (7.5 kg)	21.6 lb (9.8 kg)	40.3 lb (18.3 kg)	39.6 lb (18.0 kg)	23.1 lb (10.5 kg)	46.2 lb (21.0 kg)	46.4 lb (21.1 kg)	26.4 lb (12.0 kg)	50.3 lb (22.9 kg)	49.3 lb (22.4 kg)	CASE WEIGHT LB (KG)	53.2 lb (24.2 kg)	54.3 lb (24.7 kg)	63.2 lb (28.7 kg)	64.4 lb (29.3 kg)
CASE PACK		2 ea			2 ea		2 ea	2 ea	1 ea	2 ea	2 ea	1 ea	2	ea	CASE PACK	1	эа	1 €	ea



POOL ACCESSORIES



GET THE MOST OUT OF YOUR POOL

Happiness is a good time and a clean pool. So whether you're splashing around or just cooling off, this summer INTEX has everything you need for a sunny day by the pool. With pool covers, ground cloths, and pool maintenance kits, INTEX's full line of pool accessories will help make owning a swimming pool less of a chore and leave more time for fun in the sun. Look to INTEX this summer and find out how good owning a pool can be.





English/Spanish and multi-language international packaging available

POOL THERMOMETER

#29039 / F

- Floats upright
- Portable and easy to use



30.7 lb



HEATER

#28684

- 220-240V with RCD
- Compatible with round Easy Set® or Metal Frame pools 15' (4.57m) diameter or smaller
- Easy hook-up and operation
- Water level sensor
- Easily connects to new or existing pool filter system
- Pool thermometer included
- Shelf box



Push button switch

POOL DRAIN PUMP

- Pumps up to 950 gallons (3595 liters) of water per hour with 16' (5m) long drain hose
- Power cord length: 25' (7.6m)
- Maximum operating water depth: 4' (1.22m)
- IPX8 waterproof housing
- Includes 1½" x 16' (32mm x 5m) drain hose
- Adaptor for garden hose attachment
- Shelf box
- 2 ea, 14.1 lb (6.4 kg)



#28606

- Same as 28605 except 220-240V
- Power cord length: 33' (10m)
- Shelf box
- 2ea, 14.8 lb (6.7 kg)



SOLAR MAT

- Eco-Friendly Solar technology that increases the temperature of the pool water by approximately $3^{\circ} \sim 5^{\circ}\text{C}$ ($5^{\circ} \sim 9^{\circ}\text{F}$) depending on weather condition
- Suitable for AGPs up to 8,000 gal (30,280L)
- Simple hook up, compatible with pump flow rate less than 1,500 gal/h (5,678L/h)
- 1m² (11ft²) surface to absorb the sun's rays
- Easy to drain, easy to store
- Dimensions: 1.20m x 1.20m / 47¼" x 47¼" (flat, before fill)
- Constructed of heavy duty UV stabilized PVC
- Includes: 11/4" (32mm) hose attachment points
 - 1 adaptor A and B for 1½" (38mm) hose connection 0.5m (11/4"/32mm diameter) connecting hose Bypass valve
- Shelf box





FILTER CARTRIDGES

- Easy to clean dacron filter material
- Shrink wrapped with litho label

12 ea, 2.7 lb (1.2 kg)

#29007 / E

- FILTER CARTRIDGE PACK FILTER CARTRIDGE PACK For Filter Pump Item# For Filter Pump Item#
- 28603 / 28604 /28637 / 28601 / 28602 28638 / 28635 / 28636
 - 6 ea, 2.9 lb (1.3 kg)

#29000 / E

FILTER CARTRIDGE (TWIN PACK)

 For Filter Pump Item# 28603 / 28604 /28637 / 28638 / 28635 / 28636

#29002 / E

• 6 ea, 5.3 lb (2.4 kg)

#29003 / E


FILTER CARTRIDGE (TRI PACK)

- For Filter Pump Item# 28603 / 28604 /28637 / 28638 / 28635 / 28636
- 6 ea, 7.2 lb (3.3 kg)

#29005 / E

FILTER CARTRIDGE PACK

- For Filter Pump Item# 28633 / 28634
- 6 ea, 6.6 lb (3.0 kg)













FIBER BALL FILTRATION MEDIA

NEW #29045 / E

- Filter Balls provide superior filtration performance
- 500g (1.1 lb/bag) fiber balls equals to 18 kg of silica sand
- Use in place of filter sand, filter glass and other filter medias
- Convenient and lightweight
- Machine washable
- For sand filter pumps
- 12 ea, 15.3 lb (7.0 kg)





DELUXE WALL MOUNT SURFACE SKIMMER

#28000 / E

- Attaches to filter pump for automatic skimming
- Minimum filtration pump flow rate required: 1,000 gal/h (3,785L/h)
- Easily mounts to Easy Set® or metal frame pool sidewalls with adjustable bracket
- Helps catch leaves and other debris before they sink to the bottom of the pool
- Durable polypropylene plastic is not affected by pool chemicals
- Strainer basket pulls out for easy cleaning
- Shelf box



5" (12.7cm) FLOATING CHEMICAL DISPENSER

#29040NP / EP

- Holds up to 1" (2.5cm) chlorine or bromine tablets
- Made of durable non-corrosive polypropylene material
- Adjustable control ring to control the release of chemical
- Twist-lock cap
- Suitable for INTEX pools up to 12' (3.66m) and PureSpa™
- Tablets not included



7" (17.8cm) FLOATING CHEMICAL DISPENSER

- Holds up to 3" (7.6cm) chlorine or bromine tablets
- Made of durable non-corrosive
- Adjustable control ring to control the
- Twist-lock cap
- Suitable for all INTEX pools
- Tablets not included

#29041NP / EP

- polypropylene material
- release of chemical

- Easily connects to ladders to rinse off feet before entering pool Anti-slip bottom designed for safety
- - Perfectly fits all INTEX ladders • Size 22" x 18" x 3.5" (56cm x 46cm x 9cm)

#29080 / F

Water Capacity: 3 gal (11.5L)

POOL FOOT BATH

Reduces amount of debris & dirt entering







POOL GROUND CLOTH

#28048 / E

- Durable material
- Provides added protection for pool bottom
- Fits 8'/10'/12'/15' (2.44/3.05/3.66/4.57m) Easy Set® and frame pools
- 15½' (4.72m) square
- Shelf box

9.0 lb (4.1 kg)

INTERLOCKING PADDED FLOOR PROTECTOR

#29081 / E

- Provides added protection and cushion around pool & play area
- Made with durable polyethylene material
- Easily stores and transports
- Sold in packs of 8 pieces, 20ft² (1.9m²) of interlocking tiles
- Piece Size: 20" x 20" x 3/8" (50cm x 50cm x 1cm)

#29084 / E

- Meets French and German regulation
- Sold in packs of 8 pieces, 20ft² (1.9m²) of interlocking tiles
- Piece Size: 20" x 20" x 3/16" (50cm x 50cm x 0.5cm)







POOL COVERS

- Rope ties
- Drain holes to prevent water accumulation
- Shelf box

TYPE	ITEM#	OVERHANG	FITS	CASE PACK	CASE WEIGHT
	28036 / E	8" (20cm)	102%" x 63" (2.60m x 1.60m)	6 ea	23.1 lb (10.5 kg)
RECTANGULAR	28038 / E	8" (20cm)	118" x 79" (3.00m x 2.00m)	6 ea	29.3 lb (13.3 kg)
POOL COVER	28037 / E	8" (20cm)	157½" x 78¾" (4.00m x 2.00m)	6 ea	35.0 lb (15.9 kg)
	28039 / E	8" (20cm)	177¼" x 86½" (4.50m x 2.20m)	6 ea	47.1 lb (21.4 kg)
	28020 / E	12" (30cm)	8' (2.44m)	6 ea	21.8 lb (9.9 kg)
	28021 / E	12" (30cm)	10' (3.05m)	6 ea	32.1 lb (14.6 kg)
EASY SET® POOL COVER	28022 / E	12" (30cm)	12' (3.66m)	6 ea	44.0 lb (20.0 kg)
. 001 00 12.1	28026 / E	12" (30cm)	13' (3.96m)	4 ea	33.8 lb (15.4 kg)
	28023 / E	12" (30cm)	15' (4.57m)	4 ea	41.1 lb (18.7 kg)
	28030 / E	10" (25cm)	10' (3.05m)	6 ea	34.8 lb (15.8 kg)
ROUND POOL COVER	28031 / E	10" (25cm)	12' (3.66m)	6 ea	46.9 lb (21.3 kg)
1 OOL OOVER	28032 / E	10" (25cm)	15' (4.57m)	4 ea	45.3 lb (20.6 kg)

#28036 #28037 #28038 #28039



#28020 #28021 #28022 #28023 #28026



#28030 #28031 #28032



DELUXE POOL COVERS

- UV-resistant polyethylene material
- Rope ties
- Drain holes to prevent water accumulation
- Shelf box

TYPE	ITEM#	OVERHANG	FITS	CASE PACK	CASE WEIGHT
DELUXE	28040 / E	8" (20cm)	16' (4.88m)	4 ea	33.4 lb (15.2 kg)
POOL COVER	28041 / E	8" (20cm)	18' (5.49m)	3 еа	30.2 lb (13.7 kg)





63 • POOL ACCESSORIES

SOLAR POOL COVERS

- Helps keep pool water warmer Available in 11 sizes Easy to use Economical

Shelf box

	TYPE	ITEM#	FITS	SIZE	CASE PACK	CASE WEIGHT	
	EASY SET® thickness:120 micron (110g/m²)	28010 / E	8' (2.44m)	81" (2.06m)	1 ea	1.7 lb (0.8 kg)	
	EASY SET® & FRAME POOLS thickness:120 micron (110g/m²)	28011 / E	10' (3.05m)	114" (2.90m)	1 ea	2.9 lb (1.3 kg)	
		28012 / E	12' (3.66m)	137" (3.48m)	1 ea	3.9 lb (1.8kg)	
	EASY SET® & FRAME POOLS thickness:160 micron (150g/m²)	28013 / E	15' (4.57m)	176" (4.48m)	1 ea	8.2 lb (3.7 kg)	
		28014 / E	16' (4.88m)	185" (4.70m)	1 ea	9.1 lb (4.1 kg)	
		28015 / E	18' (5.49m)	212" (5.38m)	1 ea	11.5 lb (5.2 kg)	
	RECTANGULAR FRAME POOLS thickness:160 micron (150g/m²)	28028 / E	13'1½" x 6'6¾" (4 x 2m)	149" x 73" (3.78 x 1.86m)	1 ea	4.0 lb (1.8 kg)	
		28029 / E	16' x 8' (4.88 x 2.44m)	187" x 92" (4.76 x 2.34m)	1 ea	6.3 lb (2.9 kg)	
		28016 / E	18' x 9' (5.49 x 2.74m)	212" x 100" (5.38 x 2.53m)	1 ea	7.7 lb (3.5 kg)	
		28017 / E	24' x 12' (7.32 x 3.66m)	282" x 136" (7.16 x 3.46m)	1 ea	12.4 lb (5.6 kg)	
		28018 / E	32' x 16' (9.75 x 4.88m)	378" x 183" (9.60 x 4.66m)	1 ea	21.1 lb (9.6 kg)	

#28010 #28011 #28012 #28013 #28014 #28015



#28016 #28017 #28018 #28028 #28029





English/Spanish and multi-language international packaging available

SOLAR COVER REEL

There are many great benefits in covering your above ground pool, but the hassles of applying and removing the cover can be daunting. INTEX's Solar Cover Reel is conveniently designed to easily attach to the metal frame of your pool, and it is size adjustable, making the covering and uncovering of the pool simple and easy! A locking feature on the handle will prevent the cover from unintentional unrolling. Enjoy the benefits of your solar pool cover with the hassle-free Solar Cover Reel.

- Heavy duty construction with interlocking aluminum shaft
- Easy to install and use
- Significantly extends service life of solar cover
- Non-corrosive plastic hand crank with lock
- Suitable for rectangular frame pools with width from 9' 16' (2.74m 4.88m)
- Solar cover not included
- Shelf box
- 2 ea, 34.9 lb (15.9 kg)





POOL MAINTENANCE KIT

#28002 / E

- Includes 94" (2.39m) telescoping aluminum pole for use with 16' (4.88m) and below pools
- Interchangeable vacuum and skimmer heads
- Shelf box



DELUXE POOL MAINTENANCE KIT

#28003 / E


- Includes 110" (2.79m) telescoping aluminum pole for use with 18' (5.49m) diameter pools and above
- Minimum filtration pump flow rate required: 1,000 gal/h (3,785L/h)
- Vacuum sucks debris off the pool floor and through the filter
- Attaches to the outlet connector in the pool with a 24'7" (7.50m) hose
- Durable and deep mesh skimmer net
- Shelf box















NEW #28626 / E

- 18' (5.49m) in diameter
- 0.21 gal (0.8 L) quick release transparent debris container
- 12 gal/min (45 L/min) water suction for efficient debris collection

- 5-6 hour charge time/50 minutes maximum running time
- USB charging cable included for convenient recharging (plug not included)

Strong built-in 4V 2Ah Ni-MH rechargeable batteriesSuitable for use with all PureSpas and above-ground pools up to

• 94" (2.39m) lightweight telescoping aluminum pole

- Two interchangeable brush heads
- Automatic shut-off feature when vacuum is not submerged in water
 IPX8 waterproof switch for added protection

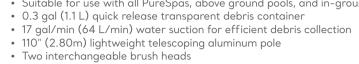


ZR200 HANDHELD RECHARGEABLE POOL VACUUM

#28628 / 28627E

- Strong built-in 8V 4Ah Ni-MH rechargeable batteries
 Suitable for use with all PureSpas, above ground pools, and in-ground pools

- Automatic shut-off feature when vacuum is not submerged in water
- IPX8 waterproof switch for added protection
- 5-6 hour charge time/100 minutes maximum running time
- Power indicator
- Shelf box



38.7 lb (17.6 kg)

65 • POOL ACCESSORIES
















- Suction side cleaner, designed to clean the pool floor
- INTEX pump flow rate required: 900-1,500 gal/h (3,407-5,678L/h)
- 6ga (0.15mm) mesh filter for capturing even the finest debris
- Travel speed up to 5 meters per minute
- 0.25 gal (0.8 liter) large capacity debris collection tray
- 21'4" (6.50m) non-tangle hose
- Fits all INTEX above ground pools up to 16' x 48" (4.88m x 1.22m)
- Shelf box









ZX100 AUTO POOL CLEANER

#28006 / E / EX

- Pressure side cleaner, designed to provide the ultimate convenience in cleaning your pool floor
- INTEX pump flow rate required: 1,600-3,500 gal/h (6,056-13,248L/h)
- 6ga (0.15mm) mesh filter for capturing even the finest debris
- Moving speed up to 8 m/min making quick cleaning of your pool
- O.4 gal (1.5 liter) large capacity debris collection tray
- 21'4" (6.50m) non-tangle hose
- Extend to connect 11/4" inlet fitting with connector
- Fits all INTEX above ground pools up to 26' x 52" (Round Pools), or 32' x 16' x 52" (Rectangular Pools)
- Shelf box







1 ea, 15.5 lb (7.0 kg)

#28005 / E / EX

- Pressure side cleaner
- Powerful 700 gal/hour water powered suction
- Water powered all-wheel drive for swift cleaning action and superior wall-climbing performance
- INTEX pump flow rate required: 1,600-3,500 gal/h (6,056-13,248L/h)
- Rotating dual dirt scrubbers for cleaning even the finest and hard to remove dirt up to the water line
- 6ga (0.15mm) mesh filter for capturing even the finest debris
 0.48 gal (1.8 liter) large capacity debris collection tray
- 21'4" (6.50m) non-tangle hose
- Extend to connect 11/4" inlet fitting with connector
- Fits all INTEX above ground pools up to 26' x 52"
- (Round Pools), or 32' x 16' x 52" (Rectangular Pools), not suitable for Easy Set pools
- Shelf box







POOL CANOPY

#28054 / E

- UPF 50+ and waterproof
- Simple setup easily attaches with clamps
- Add another canopy to increase the shaded area
- Fits all Prism Frame™ Rectangular, Prism Frame™ Oval and
- Ultra XTR® Rectangular pools (except 32' x 16' x 52"/ 9.75m x 4.88m x 1.32m) and 10' (3.05m) and 12' (3.66m) diameter round pools
- Shelf box

16.8 lb

(7.6 kg)











SOLAR POWERED LED FLOATING LIGHT

#28695 / F

- 2 lighting modes: static white light or smooth color change mode
- AUTO ON/OFF MODE: Auto on at night / auto off at sunrise
- 2-hour auto shut-off (static mode)
- 5-hour auto shut-off (smooth color change mode)
- Shelf box









MULTI-COLOR LED POOL SPRAYER

#28089 / F

- Lights in 4 bright colors: White, Red, Blue, and Green
- Built-in hydroelectric generator powers LED lighting (no batteries or electrical connection required)
- Fits all round and rectangular Prism Frame™ and Ultra Frame™ pools (not suitable for Easy Set®, Oval, and Graphite Gray Panel™ pools)
- Filtration pump flow rate required: 1,000-3,200 gal/h (3,785-12,112L/h)
- Includes one adaptor A to fit all INTEX pool fittings: 11/4" (32mm) or 1½" (38mm) hoses
















MAGNETIC LED POOL-WALL LIGHT

Lighting up an above ground pool has always been difficult. Unlike in-ground pool owners, who could flip a switch to light up their pools, above ground pool owners had to either cut a hole in their sidewall, risking leaks and damage to their pool or use a floating light.

#28697E

- 110-120V
- LED light
- Magnetic wall mounting system
- Easily illuminates up to 24' (7.32m) pools
- Shelf box

4 ea, 12.5 lb (5.7 kg)















- 4 ea, 13.8 lb (6.3 kg)









Shelf box



















1 ea, 10.0 lb (4.6 kg)

MULTI-COLOR LED WATERFALL CASCADE

#28090 / E

- Lights in 3 bright colors: Red, Blue, and Green
- Built-in hydroelectric generator powers LED lighting (no batteries or electrical connection required)
- Fits all round and rectangular Metal Frame, Prism Frame[™] and Ultra XTR® Frame pools
- (not suitable for Easy Set®, and Graphite Gray Panel™ pools)
- Filtration pump flow rate required: 1,000-3,200 gal/h (3,785-12,112L/h)
- Adjustable mounting bracket
- Include bypass valve kit
- Shelf box





POOL LADDERS

- Coated steel frame
- Hi-impact composite steps
- Shelf box
- Not available in Europe



#28064 / E

- For 36" (91cm) wall height
- 3 ea, 51.2 lb (23.3 kg)

#28065 / E

- For 42" (1.07m) wall height
- 3 ea, 54.5 lb (24.8 kg)

#28066 / E

- For 48" (1.22m) wall height
- 3 ea, 62.5 lb (28.4 kg)

#28067 / E

For 52" (1.32m) wall height

69 • POOL ACCESSORIES

2 ea, 50.7 lb (23.0 kg)



DELUXE POOL LADDERS

WITH REMOVABLE STEPS

These pool ladders come with easily removable steps. When the pool is not in use, they can be quickly detached and removed from the pool area. Replacing them is simple and quick. Simply set the steps in the base, then snap and lock them into place.

Available in three sizes, designed for 36"- 42" (91cm-1.07m), 48" (1.22m) and 52" (1.32m) pools.

U.S. Patent No. 9.074.384



#28075 / E

- For 36" (91cm), 42"(1.07m) wall height
- Removable Steps
- 3 ea, 73.4 lb (33.4 kg)



#28076 / E

- For 48" (1.22m) Removable Steps
- 2 ea, 54.4 lb (24.7 kg)





#28077 / E







- Remove debris off pool water surface
- Improved design for easier debris collection
- Durable mesh skimmer net
- Compatible with 11/4" (26.2mm) inner diameter telescoping aluminum pole (item# 29054, not included)

LEAF RAKE

#29051 / F

- Scoop debris from pool floor
- Deep and durable mesh skimmer net
- Compatible with 1%" (29.8mm) inner diameter telescoping aluminum pole (item# 29055, not included)



10" (254mm) WALL BRUSH

#29052 / E

- Straight standard brush for pool cleaning and maintenance
- Quickly remove algae and grime from pool walls or pool floor
- Compatible with 11/4" (26.2mm) inner diameter telescoping aluminum pole (item# 29054, not included)

16" (406mm) CURVED WALL BRUSH

#29053 / E

- Curved brush ideal for pool cleaning and maintenance
- Quickly remove algae and grime from pool walls or pool floor
- Compatible with 13/6" (29.8mm) inner diameter telescoping aluminum pole (item# 29055, not included)





BASIC CLEANING KIT

- Includes leaf skimmer, wall brush and vacuum head
- Vacuum head with reusable debris bag, requires connection with garden hose for usage

6.4 lb

(2.9 kg)

- Durable mesh skimmer net
- Wall brush can quickly remove algae and grime from pool walls or pool floor
- Compatible with 11/16" (26.2mm) inner diameter lightweight telescoping aluminum pole (item# 29054, not included)



DELUXE CLEANING KIT

#29057 / E

- Includes leaf rake, curved wall brush and vacuum head
- Vacuum sucks debris off the pool floor and through the filter
- Durable and deep mesh skimmer net
- Curved wall brush can quickly remove algae and grime from pool walls or pool floor
- Compatible with 13%" (29.8mm) inner diameter lightweight telescoping aluminum pole (item# 29055, not included)



94" (2.39m) TELESCOPING ALUMINUM POLE

#29054 / F

- Ideal for attaching accessories to clean pools
- 94" (2.39m) lightweight telescoping aluminum pole
- 11/4" (26.2mm) inner diameter

110" (2.79m) TELESCOPING ALUMINUM POLE

#29055 / E

- Ideal for attaching accessories to clean pools
- 110" (2.79m) lightweight telescoping aluminum pole
- 1%" (29.8mm) inner diameter

30.7 lb (13.9 kg)



71 • POOL ACCESSORIES

ACCESSORY HOSE 11/4" (32mm)

#29059 / E

- Suitable for INTEX filter pumps and saltwater systems that use 11/4" (32mm) hoses
- 59" (1.50m) length hose

ACCESSORY HOSE 1½" (38mm)

#29060 / E

- Suitable for INTEX filter pumps and saltwater systems that use 1½" (38mm) hoses
- 59" (1.50m) length hose

DELUXE VACUUM HOSE #29083 / E

- 25' (7.60m) length
- Lightweight and flexible
- Removable end-fittings for easy cleaning and assembly
- Measures 11/2" (38mm) in diameter

ADAPTER B

#29061 / E

- Coverts INTEX pools with 1.25" (32mm) clamp on fittings to 1.5" (38mm) screw on fittings
- Needed when upgrading from an INTEX 530 gal/h (2,006L/h) or 1,000 gal/h (3,785L/h) Filter Pump to an INTEX 1,500 gal/h (5,678L/h) or larger system
- Includes two adapters















COMMITMENT TO EXCELLENCE

In today's rapidly evolving and highly competitive environment, this translates into a total commitment to product quality, including conformity to all relevant safety & quality regulations and standards. Examples include:

- EN 16927 "Safety and test methods for mini pools" (European standard)
- EN 16582 "Safety and test methods for domestic swimming pools other than mini pools" (European standard)
- Regulation (EC) No.1907/2006 "Registration, Evaluation, Authorisation and Restriction of Chemicals (REACH)"
- EN 71 "Safety of toys" (European standard)
- EN 13138 "Buoyant aids for swimming instruction" (European standard)
- EN ISO 25649 "Floating leisure articles for use on and in the water" (European/International standard for air mats, lounges and other similar items)
- EN 60335-2-41 "Safety of household and similar electrical appliances, particular requirements for pumps" (European standard for water pumps)
- EN 60335-2-60 "Safety of household and similar electrical appliances, particular requirements for whirlpool baths and whirlpool spas" (European standard for portable SPA)
- ISO 6185-1 "Inflatable boats" (International standard for Sports Boats)
- NMMA-ABYC (USA standard for hi-end sports boats)
- ASTM F963 "Standard Consumer Safety Specification for Toy Safety" (USA toy standard)

- ANSI/APSP-4 "AGP standard" (USA standard for above ground pools)
- CPSIA "Consumer Product Safety Improvement Act" (USA regulation of consumer and children's products)
- ASTM F2666 "Small pools standard" (USA standard for pools under 36" water depth)
- UL1450 "Electric inflators" (USA standard for electric inflators)
- UL1081 "Swimming pool pumps, filters and chlorinators" (USA standard)
- UL1563 "Electric spas" (USA standard for Spa)
- DOE Energy Conservation Standards for Dedicated-Purpose Pool Pumps

INTEX's commitment to excellence extends to helping our environment and supporting the ecosystem. It begins with product design. INTEX's filter pumps operate on much lower amps than most filter pumps on the market, reducing electricity consumption. Our saltwater systems clean pools using only natural salt, eliminating the ongoing need for environmentally unfriendly packaged chlorine.

INTEX also operates one of the most comprehensive recycling programs in the industry. We are one of the earliest companies in China to successfully obtain a license to ship consumer's returns in the original package back to China to be recycled. Our manufacturing waste repurposing program prevents used materials and scraps from going to landfills and instead they are re-used in the manufacturing process where up to 10% of annually produced PVC is recycled.

INTEX designs all of our own packaging for our products. We constantly challenge our methods of packaging to improve efficiency and reduce waste. More compact packaging techniques save cardboard while cutting down on space utilization, saving freight and fuel consumption. As a manufacturer, INTEX knows it has a responsibility to manage the amount of waste produced. As an employer of over ten thousand people, we also encourage our own employees to recycle, reduce waste, and be conscious of the environment. Starting from recycling corners for all our worldwide office facilities, our factory has worked with the local government as well as through sponsorships with key partners to strengthen our efforts to be more eco-friendly. INTEX has worked to provide incentives and seminars to employees as well as setting targets to reduce energy consumption. In addition, INTEX has made significant investment in technology to achieve these goals. For example, we have implemented a frequency converter system which converts diesel to natural gas, installed solar water heaters and set up a recycled sewage system, and invested in equipment that reduces gas emissions.

From product design, to more efficient processes that save energy and reduce waste, to a world class recycling program, to more energy efficient offices, the people at INTEX are striving to provide the best value products anywhere while constantly keeping our global ecosystem in mind.



































PRINTED WITH SOY INK



GLOBAL CUSTOMER SERVICE







Extensive training ensures that Customer Service Centers are staffed with knowledgeable members customer questions quickly and accurately

In addition to the products featured in this catalog, INTEX also offers replacement & repair parts for many items. Please contact our INTEX representatives or the following Customer Service locations for additional information

www.intexgaranzie.it (after sales)

www.intexricambi.it (spare parts sales)

ALGERIA SARL NEW TOYS IMPORT & EXPORT Tel: 00213661141747 / 00213661523735 groupe_beldjarou@yahoo.fr	COLOMBIA CENTURY PRODUCTS, SAS Tel: 18000410200 servicentury@centuryglobal.com.co	EL SALVADOR FCD IMPORT AND EXPORT S.A. Tel: 507-390-0973 aclientes@fcdpanama.com www.intexpanama.com	JAPAN NOZOMI TRADING CO., LTD Tel: +81-797-72-2561 k.nagamine@nozomitrading.co.jp	PERU CONSORCIO MEGAFOX SAC Tel: 51- 9-46460345 / 51-9-77465067 enriquevf19@gmail.com	SWEDEN AMO TOYS Tel: 46-701474772 sverige@intexservicenordic.com www.intexservicenordic.com
ARGENTINA JARSE INDUSTRIAL Y COMERCIAL S.A. Fel: (5411)4308-2606 nfo@intexargentina.com.ar oostventa@intexargentina.com.ar www.intexargentina.com.ar	GUATEMALA / VENEZUELA / COSTA RICA CENTURY USA, LLC Tel: +1 (561) 530-7781 sales@centuryusa.com	FINLAND AMO 0Y Tel: 020-163 0530 kuluttajapalvelu@amo.fi www.intexservicenordic.com	LEBANON TOY MARKET TRADING S.A.L. Tel: + 961 1 799 944 / + 961 1 795 127 claude@joueclubliban.com www.toymarkettrading.com	PHILIPPINES BAN KEE TRADING, INC. / FUNTIME SEVICE CENTER Tel: 632-8740-3432 adonis.rentoria@bankee.com.ph	SWITZERLAND GWM AGENCY AG Tel: 0900 455 456 gwm@gwm.ch Service - + Ersatzteil-Bestellungen: www.intexfaq.ch www.intex-schweiz.ch
USTRALIA DEAL SOURCES PTY LTD el: 1800-359-947 nquiries@idealsources.com.au www.idealsources.com.au	CYPRUS A.HADJIKYRIACOS SPRORTING CO., LTD. Tel: 00357-26961237 customercare@bloomcy.com info@bloomcy.com www.bloomcy.com	FRANCE UNITEX / INTEX SERVICE FRANCE S.A.S Tel: 03 85 75 53 98 (coût appel local) www.intex.fr	MEXICO KAY INTERNACIONAL S.A. DE C.V. Tel: 55 852 666 24 / 2222 810395 / 5591 728035 garantias@intex.tienda soporte@kayinternacional.com ecom@kayinternacional.com www.intex.tienda	POLAND KATHAY HASTER Tel: +48-61-8498-334 serwis@kathay.com.pl www.intexdevelopment.pl	THAILAND LUCKY WAY CO.,LTD Tel: 0066-2-8481166 liqunxu@luckyway.co.th
NUSTRIA STEINBACH INTERNATIONAL GMBH nelpdesk.steinbach.at	CZECH REPUBLIC / EASTERN EUROPE INTEX TRADING S.R.O. Tel: +420-267-313-188 / +420-267-312-645 servis@intexcorp.cz www.intexcorp.cz	GERMANY STEINBACH INTERNATIONAL GMBH helpdesk.steinbach.at	NEW ZEALAND HAKA NEW ZEALAND LIMITED Tel: 649-4159213 / 0800 634434 johnny@hakanz.co.nz www.hakanewzealand.com	PORTUGAL MEDIA CELL SOLUTIONS S.L. (MCS) Tel: 800 834 021 sacpt@intexcorp.es www.intexserviceiberia.com	U.A.E., BAHRAIN, KUWAIT, OMAN, QATAR FIRST GROUP INTERNATIONAL Tel: 00971-4-800INTEX(46839) / 00971-4-4421888 joseph@firstgroupintl.com anne@firstgroupintl.com rehan@firstgroupintl.com www.firstgroupintl.com
BENELUX BELGIUM / NETHERLANDS / LUXEMBURG) NTEX TRADING B.V. fel: 31-(0)165-593939 service@intexcorp.nl www.intex.eu	DENMARK AMO TOYS Tel: 45-50805002 danmark@intexservicenordic.com www.intexservicenordic.com	GUATEMALA CENTURY USA, LLC Tel: +1 (561) 530-7781 sales@centuryusa.com	NICARAGUA FCD IMPORT AND EXPORT S.A. Tel: 507-390-0973 aclientes@fcdpanama.com www.intexpanama.com	RUSSIA LLC INTEXSERVICERUS Tel: +7 495 0233955 service@intex.ru www.intex.ru	UK JOHN ADAMS LEISURE LTD Tel: 0333 400 4548 intex@johnadams.co.uk www.intexwetset.co.uk
BRASIL (ONESUL BRASIL DISTRIBUIDORA LTDA – ME 'el: +55 31 3110-8866 uporte@intexbrasil.com www.intexbrasil.com	REPUBLICA DOMINICANA (DOMINICAN REPUBLIC) DISTRIBUIDORA PATRIA Tel: 1 809 3630470 serviciointexdr@gmail.com serviciointexdr.com / intexserviciodr.com	HONDURAS FCD IMPORT AND EXPORT S.A. Tel: 507-390-0973 aclientes@fcdpanama.com www.intexpanama.com	NORWAY AMO TOYS Tel: 47-33459496 norge@intexservicenordic.com www.intexservicenordic.com	SAUDI ARABIA SAUDI ARABIAN MARKETING & AGENCIES & CONTRACTING COMPANY LTD-(SAMACO TOY) Tel: 966-2-693 8496 / 800-7575-750 Intex@samaco.com.sa www.samacotoys.com.sa	UNITED STATES INTEX RECREATION CORP. Tel: (310)-549-8235 www.intexcorp.com (U.S. ONLY)
CANADA NTEX RECREATION CORP. el: 1-310-549-8235 www.intexcorp.com	EASTERN EUROPE INTEX TRADING S.R.O. Tel: +420-267 313 188 / +420-267 312 645 servis@intexcorp.cz www.intexcorp.cz	HUNGARY BABYCARE LTD / RICKI LTD Tel: +36 30 228 7761 info@intexszerviz.hu www.intexcorp.hu	PAKISTAN TOY CENTRE Tel: +92 42 37656133 / +92 42 7631933 toycentreht@hotmail.com	SOUTH AFRICA PRIMA TOY AND LEISURE Intex Helpline: 27215340289 info@intexsa.co.za www.intexsa.co.za	URUGUAY NEDACORP S.A. Tel: 598-22010448 / 598-98224590 postventa@intex.uy www.intex.com.uy
CHILE DOREL JUVENILE fel: 56-2-24971467 / 56-9-51790390 st@dorel.cl www.intex-chile.cl	ECUADOR FCD IMPORT AND EXPORT S.A. Tel: 507-300-3800 aclientes@fcdpanama.com www.intexpanama.com	ISRAEL ALFIT TOYS LTD Tel: WT-052-4399903 / +972-0733156660 sabinaz@chagim.co.il www.intex.co.il	PANAMA FCD IMPORT AND EXPORT Tel: 507-390-0973 aclientes@fcdpanama.com www.intexpanama.com	SOUTH KOREA HIGHEL INC. Tel: 82-31-977-1029 dave.kim@highel.co.kr	VENEZUELA CENTURY USA, LLC Tel: +1 (561) 530-7781 sales@centuryusa.com
CHINA INTEX INDUSTRIES (XIAMEN) CO., LTD Tel: (086)400-8800655 xmchinasales@intexcorp.com.cn	EGYPT M.R. IMPORT & EXPORT Tel: 202-2414-8550 / 01222303557 ramyelhousamy@gmail.com www.intexegypt.com	ITALY UNITEX ITALIA S.R.L. Tel: (+39) 0399396500 servizioclienti@intexcorp.it www.intexitalia.com (general)	PARAGUAY FCD IMPORT AND EXPORT S.A. Tel: 507-390-0973 aclientes@fcdpanama.com www.intexpanama.com	SPAIN MEDIA CELL SOLUTIONS S.L. (MCS) Tel: 900 176 009 sac@intexcorp.es www.intexserviceiberia.com	UKRAINE MEGATOYS PE Tel: +380(67)235-77-63 service@intex.ua www.intex.ua

ITEM #	DESCRIPTION	PAGE	ITEM #	DESCRIPTION	PAGE	ITEM#	DESCRIPTION	PAGE	ITEM#	DESCRIPTION	PAGE
26102	6' X 20" WHALE EASY SET®	13	26712	12' X 30" PRISM	22	28029	8' X 16' SOLAR COVER	63	28271	SMALL RECTANGULAR	11
26165	15' X 42" EASY SET®	15	26715	12' X 39" PRISM	23	28030	10' X 10" POOL COVER	62	28272	SMALL RECTANGULAR	11
26166	15' X 42" EASY SET®	15	26716	12' X 39" PRISM	23	28031	12' X 10" POOL COVER	62	28273	SMALL RECTANGULAR	11
26167	15' X 48" EASY SET®	15	26719	14' X 42" PRISM	23	28032	15' X 10" POOL COVER	62	28274	SMALL RECTANGULAR	11
26168	15' X 48" EASY SET®	15	26720	14' X 42" PRISM	23	28036	2.6M X 1.6M POOL COVER	62	28279	SMALL RECTANGULAR	11
26175	18' X 48" EASY SET®	15	26721	14' X 42" CLEARVIEW PRISM	31	28037	4M X 2M POOL COVER	62	28290	8' X 30" PINK METAL	18
26325	16' X 48" ULTRA	41	26722	14' X 42" CLEARVIEW PRISM	31	28038	3M X 2M POOL COVER	62	28291	8' X 30" PINK METAL	18
26326	16' X 48" ULTRA	41	26723	15' X 42" PRISM	23	28039	4.5M X 2.2M POOL COVER	62	28292	8' X 30" PINK METAL	18
26329	18' X 52" ULTRA	41	26724	15' X 42" PRISM	23	28040	16' POOL COVER	62	28601	C330 FILTER PUMP	47
26330	18' X 52" ULTRA	41	26725	15' X 48" PRISM	23	28041	18' POOL COVER	62	28602	C330 FILTER PUMP	47
26333	20' X 48" ULTRA	41	26726	15' X 48" PRISM	23	28048	15.5' GROUND CLOTH	61	28603	C530 FILTER PUMP	47
26334	20' X 48" ULTRA	41	26729	16' X 48" CLEARVIEW PRISM	31	28051	SOLAR COVER REEL	63	28604	C530 FILTER PUMP	47
26339	24' X 52" ULTRA	41	26730	16' X 48" CLEARVIEW PRISM	31	28054	POOL CANOPY	67	28605	POOL DRAIN PUMP	59
26340	24' X 52" ULTRA	41	26731	18' X 48" PRISM	23	28064	36" POOL LADDER	69	28606	POOL DRAIN PUMP	59
26355	18' X 9' X 52" ULTRA	43	26732	18' X 48" PRISM	23	28065	42" POOL LADDER	69	28626	ZR100 VACUUM	65
26356	18' X 9' X 52" ULTRA	43	26741	15' X 48" GREYWOOD	29	28066	48" POOL LADDER	69	28627	ZR200 LARGE VACUUM	65
26363	24' X 12' X 52" ULTRA	43	26742	15' X 48" GREYWOOD	29	28067	52" POOL LADDER	69	28628	ZR200 LARGE VACUUM	65
26364	24' X 12' X 52" ULTRA	43	26743	18' X 48" GREYWOOD	29	28075	36" & 42" POOL LADDER	69	28633	C2500 FILTER PUMP	47
26367	24' X 12' X 52" ULTRA	43	26744	18' X 48" GREYWOOD	29	28076	48" POOL LADDER	69	28634	C2500 FILTER PUMP	47
26368	24' X 12' X 52" ULTRA	43	26745	16' X 48" CHEVRON PRISM	33	28077	52" POOL LADDER	69	28635	C1500 FILTER PUMP	47
26373	32' X 16' X 52" ULTRA	43	26746	16' X 48" CHEVRON PRISM	33	28089	LED POOL SPRAYER	68	28636	C1500 FILTER PUMP	47
26374	32' X 16' X 52" ULTRA	43	26755	20' X 52" PRISM	23	28090	WATERFALL	68	28637	C1000 FILTER PUMP	47
26377	32' X 16' X 52" ULTRA	43	26756	20' X 52" PRISM	23	28101	6' X 20" EASY SET®	12	28638	C1000 FILTER PUMP	47
26378	32' X 16' X 52" ULTRA	43	26779	4M X 2M X 1M CHEVRON PRISM	35	28106	8' X 24" EASY SET®	14	28684	POOL HEATER	59
26383	15'8" X 49" GRAPHITE	37	26780	4M X 2M X 1M CHEVRON PRISM		28107	8' X 24" EASY SET®	14	28685	SOLAR MAT	59
26384	15'8" X 49" GRAPHITE	37	26784	3M X 1.75M X 0.8M PRISM	25	28108	8' X 24" EASY SET®	14	28695	SOLAR FLOATING LIGHT	68
26641	SX925 SAND FILTER	49	26788	4M X 2M X 1M PRISM	25	28116	10' X 24" EASY SET®	14	28697	POOL-WALL LIGHT	68
26642	SX925 SAND FILTER	49	26790	4M X 2M X 1.22M PRISM	25	28117	10' X 24" EASY SET®	14	28698	POOL-WALL LIGHT	68
26643	SX1500 SAND FILTER	49	26791	16' X 8' X 42" PRISM	25	28118	10' X 24" EASY SET®	14	29000	FILTER CARTRIDGE A	60
26644	SX1500 SAND FILTER	49	26792	16' X 8' X 42" PRISM	25	28120	10' X 30" EASY SET®	14	29002	FILTER CARTRIDGE A	60
26645	SX2100 SAND FILTER	49	26795	16½' X 9' X 48" PRISM	27	28121	10' X 30" EASY SET®	14	29003	FILTER CARTRIDGE A	60
26646	SX2100 SAND FILTER	49	26796	16½' X 9' X 48" PRISM	27	28122	10' X 30" EASY SET®	14	29005	FILTER CARTRIDGE B	60
26647	SX2800 SAND FILTER	49	26797	20' X 10' X 48" PRISM	27	28130	12' X 30" EASY SET®	14 14	29007	FILTER CARTRIDGE H	60
26648	SX2800 SAND FILTER	49 49	26798 28000	20' X 10' X 48" PRISM	27	28131 28132	12' X 30" EASY SET® 12' X 30" EASY SET®	14 14	29039 29040	POOL THERMOMETER	59
26651 26652	SX3000 SAND FILTER SX3200 SAND FILTER	49	28002	SURFACE SKIMMER MAINTENANCE KIT	61 64	28141	13' X 33" EASY SET®	15	29040	CHLORINE DISPENSER CHLORINE DISPENSER	61 61
26661	QS200 SALTWATER SYSTEM	50	28002	MAINTENANCE KIT	64	28142	13' X 33" EASY SET®	15	29041	FIBER BALL	60
26662	QS200 SALTWATER SYSTEM	50	28005	ZX300 AUTO POOL CLEANER	67	28143	13' X 33" EASY SET®	15	29045	LEAF SKIMMER	70
26663	QS400 SALTWATER SYSTEM	50	28006	ZX100 POOL CLEANER	66	28157	15' X 33" EASY SET®	15	29050	LEAF RAKE	70 70
26664	QS400 SALTWATER SYSTEM	50	28007	ZX50 AUTO POOL CLEANER	66	28158	15' X 33" EASY SET®	15	29051	10" WALL BRUSH	70 70
26665	QZ1100 SALTWATER & OZONE	51	28010	8' SOLAR COVER	63	28200	10' X 30" METAL	19	29053	16" WALL BRUSH	70 70
26666	QZ1100 SALTWATER & OZONE	51	28011	10' SOLAR COVER	63	28201	10' X 30" METAL	19	29054	POLE (94")	70 71
26667	QS500 SALTWATER SYSTEM	51	28012	12' SOLAR COVER	63	28202	10' X 30" METAL	19	29055	POLE (110")	71 71
26668	QS500 SALTWATER SYSTEM	51	28013	15' SOLAR COVER	63	28205	8' X 20" METAL	18	29056	CLEANING KIT	71 70
26669	QS1200 SALTWATER SYSTEM	51	28014	16' SOLAR COVER	63	28206	10' X 30" BEACHSIDE METAL	17	29057	CLEANING KIT	70 70
26670	QS1200 SALTWATER SYSTEM	51	28015	18' SOLAR COVER	63	28207	10' X 30" BEACHSIDE METAL	17	29059	(1¼") HOSE	70 71
26675	QX2100 SALTWATER COMBO	53	28016	9' X 18' SOLAR COVER	63	28208	10' X 30" BEACHSIDE METAL	17	29060	(1½") HOSE	71 71
26676	QX2100 SALTWATER COMBO	53	28017	12' X 24' SOLAR COVER	63	28209	6' X 15" METAL W/ CANOPY	16	29061	ADAPTER B	71
26679	QX2600 SALTWATER COMBO	53	28018	16' X 32' SOLAR COVER	63	28210	12' X 30" METAL	19	29080	FOOT BATH	61
26680	QX2600 SALTWATER COMBO	53	28020	8' X 12" POOL COVER	62	28211	12' X 30" METAL	19	29081	FLOOR PROTECTOR	61
26700	10' X 30" PRISM	22	28021	10' X 12" POOL COVER	62	28212	12' X 30" METAL	19	29083	VACUUM HOSE	71
26701	10' X 30" PRISM	22	28022	12' X 12" POOL COVER	62	28241	15' X 48" METAL	19	29084	FLOOR PROTECTOR	61
26702	10' X 30" PRISM	22	28023	15' X 12" POOL COVER	62	28242	15' X 48" METAL	19	57172	MINI FRAME™ POOL	10
26710	12' X 30" PRISM	22	28026	13' X 12" POOL COVER	62	28266	PINK SMALL RECTANGULAR	11	57173	MINI FRAME™ POOL	10
26711	12' X 30" PRISM	22	28028	4M X 2M SOLAR COVER	63	28270	SMALL RECTANGULAR	11			
AGE GRADING		ALL ELEC	TRICAL	INITEV intend	uooo throo	additional dasia	nations in our catalog that	highlight a	dditional aafaty fa	atures that are include	4
	An icon indicates	ACCESSO		IN I EA IIIII OU		auditional design	nations in our catalog that	myrmyrn ac	udilional Salety le	atures triat are iriciude	u



\ An icon indicates an item has an age recommendation

TRADEMARKS

®™ Trademarks used in some countries of the world under license from Intex Marketing Ltd. to Intex Development Co., Ltd. and Intex Recreation Corp.

ACCESSORIES:

- · Conforms to UL/CSA standards (110-120V models)
- ČE approved (220-240V models)
- TUV-GS approved (GS designation models)

As a part of our program of product development and improvement, the detail specifications of the products shown in this catalog may be changed. For current specifications on any product, please contact your supplier of INTEX products.

og mai nigniigni on a number of our pools. These designations are:



Pools with these letters after the 5-digit item code incorporate a GFCI (ground fault circuit

interrupter) built into the filter pump. The GFCI unit is an added safety feature and is designed to instantly shut the pump off if electrical current comes into contact with water. GFCI units are included in all 110-120V filter pumps

and saltwater systems.

Pools with these letters after the 5-digit item code feature ANSI/APSP-16 certified dual

suction outlets in accordance with the latest ANSI/APSP-7 standard for Suction Entrapment Avoidance and the U.S. Pool and Spa Safety Act, and provide improved water circulation. These pools also feature pumps with an integral GFCI.

CN Pools with the GN designation after the 5-digit item code either incorporate an RCD built into

LOCATOR TABL

PRODUCT

the 220-240V filter pump, or contain filter pumps that operate with a 12V step-down transformer, which reduces the voltage dramatically while retaining the same performance level as the 220-240V version. Both are designed to meet special national requirements in some EU markets.